

Factsheet

Bellevue Funds (Lux) | Share class HI GBP

Investment Company with Variable Capital (SICAV) according to Luxembourg Laws – UCITS Marketing document - For professional investors: AT, CH, DE, ES, IT, LU, HK

The fund's objective is to generate consistent absolute returns of 5-7% p.a. in any market environment with an annualized volatility around 5-7%. The fund actively invests globally in several asset classes with the possibility to build up long and short exposure, maintaining a constant level of risk over time. A proprietary global macro screening engine supports an experienced team of specialists to express their market views and to define the most successful top down strategies. Risk is an integrated part within the entire investment process. By targeting an explicit risk level on a daily basis the risk profile is maintained over time. The portfolio is mainly invested in liquid assets, the fund offers daily liquidity. The fund takes ESG factors into consideration while implementing the aforementioned investment objectives.

| Fund facts | |
|-------------------------|--|
| NAV | 183.43 |
| Volume | GBP 64.9 mn |
| NAV-calculation | Daily "Forward Pricing" |
| Cut off time | 15:00 CET |
| Distribution policy | Accumulating |
| Investment manager | Bellevue Asset Management AG |
| Custodian | CACEIS Investor Services Bank, Luxembourg |
| Launch date | 30.03.2012 |
| Fiscal year end | 30.06 |
| Benchmark | SONIA* |
| ISIN code | LU0767971616 |
| Valor | 18316568 |
| Bloomberg | BBGMHIG LX |
| WKN | A1JWEA |
| Management fee | 0.80% |
| Performance fee | 10% above Benchmark** |
| Subscription fee | up to 5% |
| Min. investment | n.a. |
| Legal entity | Luxembourg UCITS V SICAV |
| Countries of distributi | ion AT, CH, DE, ES, HK, IT, LU |
| EU SFDR 2019/2088 | Article 8 |
| Key figures | |
| Beta | n.a. |

| Key figures | |
|-------------------|-------|
| Beta | n.a. |
| Correlation | n.a. |
| Volatility | 6.0% |
| Tracking Error | n.a. |
| Active Share | n.a. |
| Sharpe Ratio | -0.56 |
| Information Ratio | n.a. |
| Jensen's Alpha | n.a. |

Indexed performance since launch



Cumulative & annualised performance

Cumulative

| | 1M | YTD | 1Y | 3Y | 5Y | 10Y | ITD |
|--------|------|------|------|-------|------|-------|-------|
| HI GBP | 4.9% | 6.1% | 4.9% | -3.3% | 6.3% | 32.1% | 46.7% |
| ВМ | 0.4% | 4.3% | 4.6% | 5.9% | 7.2% | 10.1% | 11.3% |

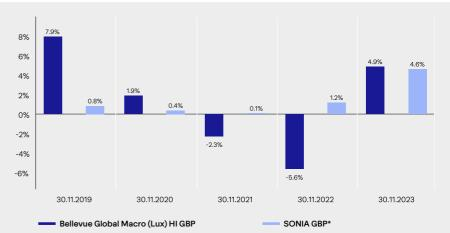
| 1Y | 3Y | 5Y | 10Y | ITD | |
|------|-------|------|------|------|--|
| 4.9% | -1.1% | 1.2% | 2.8% | 3.3% | |
| 4.6% | 19% | 14% | 10% | 0.9% | |

Annualised

Annual performance

| | 2018 | 2019 | 2020 | 2021 | 2022 | YTD |
|--------|-------|------|------|-------|-------|------|
| HI GBP | -1.3% | 8.0% | 2.9% | -2.3% | -7.8% | 6.1% |
| вм | 0.7% | 0.8% | 0.3% | 0.1% | 1.4% | 4.3% |

Rolling 12-month-performance



Source: Bellevue Asset Management, 30.11.2023; all figures in GBP %, total return / BVI-methodology Past performance is not a reliable indicator of future results and can be misleading. As the fund is denominated in a currency that may differ than an investor's base currency, changes in the rate of exchange may have an adverse effect on prices and incomes. Performance is shown net of fees and expenses for the relevant share class over the reference period. All performance figures reflect the reinvestment of dividends and do not take into account the commissions and costs incurred on the issue and redemption of shares, if any. Individual costs are not taken into account and would have a negative impact on the performance. With an investment amount of GBP 1,000 over an investment period of five years, the investment result in the first year would be reduced by the front-end load of up to GBP 50 (5%) as well as by additional individual custody charges. In subsequent years, the investment result would also be reduced by the individual custody account costs incurred. The reference benchmark of this class is used for performance comparison purposes only (dividend reinvested). No benchmark is directly identical to a fund, thus the performance of a benchmark is not a reliable indicator of future performance of the fund to which it is compared. There can be no assurance that a return will be achieved or that a substantial loss of capital will not be incurred.

^{*}SONIA since 01.01.22, LIBOR 3M until 31.12.21



Main portfolio themes

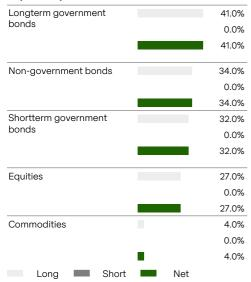
Long term government bond net exposure decreased from 52% to 41%

Equities exposure maintained at 27%

Non-government bond exposure at 34%

No exposure to Russia and Ukraine

Exposure per asset class



Market review

The fund returned 4.8% in November with a volatility of 6.5%. During the month, the MSCI World equity index gained +9.2%, the JP Morgan global government bond index rose 1.5% and commodities fell 3.6%, all figures in euro hedged terms.

The perspective of more relaxed monetary policy and a soft landing of the economy led to a strong rally in most asset classes. This month's contributors to performance were equities 1.76%, government bonds 1.76%, nongovernment bonds 0.94% and foreign exchange 0.37%. Gold was slightly negative in EUR terms. Both equities and nongovernment bonds were underpinned by the investments in European financials. Government bonds were propelled by the -60 bps decline in the US 10 year treasury yield to 4.33%. Foreign exchange benefited from our USD hedges.

During the month, we reduced the allocation to long term government bonds from 52% to 41%. We took profits following the significant rally. Also, the yield curve is more inverted again, making it unattractive to hold long term government bonds. We increased the allocation to nongovernment bonds from 31% to 34% and to equities from 22% to 27%.

The total portfolio duration was 4.4 years vs the long term average of 3.8 years. The main hedges of the fund are the 41% long term government bonds, the 10% USD and the 4% gold exposures.

Positioning & outlook

In our November scenario review, we turned slightly more positive as follows:


Scenario 1, weight increased from 25% to 30%: Investments in IT accelerate, central banks end rate increases, inflation falls, equity investors are underweight. The market continues to rally. Economic indicators are mixed. The US economy is more resilient than in Europe. Any positive news on the economy, such as booming artificial intelligence (AI) related investments or a recovery in manufacturing PMIs, would be positive for equity and credit markets. This is neutral to negative for government bonds and negative for the USD.

Scenario 2, weight of 50% maintained: The US economy drifts into a mild recession. Several mitigating factors are likely to dampen the market correction and result in a loss of 5% to 10%: liquidity is still abundant, the boom in Al-related investments continues and institutional equity investors are already positioned cautiously. This scenario is negative for credit and slightly positive for government bonds.

Scenario 3, weight lowered from 25% to 20%: Credit conditions in the US deteriorate, developed economies fall into a global recession. Under this scenario, inflation persists, and the Fed's restrictive monetary policy starts to impact the economy. Equity and credit markets correct. This is positive for government bonds, the USD and potentially gold.

Risk and return profile acc. to SRI

The Fund's objective is to achieve consistent positive returns across the economic cycle. The targeted returns are intended to be largely decorrelated from those of major asset classes. It is therefore particularly suited to investors with an investment horizon of at least 3 years who are focused on achieving consistent absolute returns. The base currency of the Fund is EUR.



We have classified this product as risk class 3 on a scale of 1 to 7, where 3 corresponds to a medium-low risk class. The risk of potential losses from future performance is rated medium-low. In the event of very adverse market conditions, it is unlikely that the ability to execute your redemption request will be impaired. The calculation of the risk and earnings profile is based on simulated/historical data, which cannot be used as a reliable indication of the future risk profile. The classification of the fund may change in future and does not constitute a guarantee. Even a fund classed in category 1 does not constitute a completely risk-free investment. There can be no guarantee that a return will be achieved or that a substantial loss of capital will not be incurred. The overall risk exposure may have a strong impact on any return achieved by the fund or subfund. For further information please refer to the fund prospectus or PRIIP-KID.

Liquidity risk

The fund may invest some of its assets in financial instruments that may in certain circumstances reach a relatively low level of liquidity, which can have an impact on the fund's liquidity.

Risk arising from the use of derivatives

The fund may conclude derivatives transactions. This increases opportunities, but also involves an increased risk of loss.

Currency risks

The fund may invest in assets denominated in a foreign currency. Changes in the rate of exchange may have an adverse effect on prices and incomes.

Operational risks and custody risks

The fund is subject to risks due to operational or human errors, which can arise at the investment company, the custodian bank, a custodian or other third parties.

Awards



Benefits

- Fund targets to achieve consistent absolute returns across the economic cycle
- Systematic investment approach based on proprietary models developed over the past 23 years
- Use of leverage is possible, the net exposure is usually between 120% and 150%
- Possibility to make short investments if the market environment offers appropriate opportunities to do so
- UCITS V regulated absolute return strategy with daily liquidity

Inherent risks

- The fund may engage in derivatives transactions. The increased opportunities gained come with an increased risk of losses
- The fund may invest part of its assets in bonds. Their issuers may become insolvent
- The investment in fixed-interest securities gives rise to interest rate risks
- Investing in emerging markets entails the additional risk of political and social instability
- The fund invests in foreign currencies, which means a corresponding degree of currency risk against the reference currency

You can find a detailed presentation of the risks faced by this fund in the "Special Investment Risks" section of the sales prospectus.

Management Team



Portfolio Manager since inception of the fund



Alexandrine Jaecklin Portfolio Manager of the fund since 2015



Product Specialist since inception of the fund

Sustainability Profile - ESG

EU SFDR 2019/2088 product category: Article 8

| Exclusions: | | ESG Risk Analysis: | | Stewardship: | |
|--------------------------|--------------------------|--------------------|--------------------------|--------------|--------------------------|
| Compliance UNGC, HR, ILO | \bigcirc | ESG-Integration | $\overline{\mathscr{O}}$ | Engagement | $\overline{\mathscr{O}}$ |
| Norms-based exclusions | $\overline{\mathscr{O}}$ | | | Proxy Voting | $\overline{\mathscr{O}}$ |
| Controversial weapons | \bigcirc | | | | |

Key Figures:

| CO ₂ -intensity (t CO ₂ /mn USD sales): | 386.2 (High) | Coverage: | 39% |
|---|--------------|-----------|-----|
| MSCI ESG Rating (AAA - CCC): | BBB | Coverage: | 74% |

Based on portfolio data as per 30.11.2023; – ESG data base on MSCI ESG Research and are for information purposes only; compliance with global norms according to the principles of UN Global Compact (UNGC), UN Guiding Principles for Business and Human Rights (HR) and standards of International Labor Organisation (ILO); no involvement in controversial weapons; norms-based exclusions based on annual revenue thresholds; ESG Integration: Sustainability risks are considered while performing stock research and portfolio construction; Stewardship: Engagement in an active and constructive dialogue with company representatives on ESG aspects as well as exercising voting rights at general meetings of shareholders.MSCI ESG Rating ranges from "leaders" (AAA-AA), "average" (A, BBB, BB) to "laggards" (B, CCC). The CO₂-intensity expresses MSCI ESG Research's estimate of GHG emissions measured in tons of CO₂ per USD 1 million sales; for further information c.f. www.bellevue.ch/sustainability-at-portfolio-level.

Important information

This marketing communication relates to Bellevue Funds (Lux) (hereinafter the "Fund"), an investment company with variable capital "société à capital variable" (SICAV) under the current version of the Law of the Grand Duchy of Luxembourg of 10 August 1915 on commercial companies ("Law of 1915") and is authorized under Part I of the Law of 17 December 2010 relating to undertakings for collective investment ("Law of 2010") as an undertaking for collective investment (UCITS). Bellevue Global Macro is a subfund of Bellevue Funds (Lux).

This marketing communication is issued by Bellevue Asset Management AG, which is an authorized asset manager subject to the supervision of the Swiss Financial Market Supervisory Authority (FINMA) and acts as an Investment Manager of the Fund. The Prospecturs, statutes, the annual and half-yearly report, the share prices as well as the Key Information Document (PRIIP-KID) and further information about the Fund can be obtained free of charge in English and German from the management company of the Fund, Bellevue Asset Management AG, Seestrasse 16, CH-8700 Küsnacht, from the representative, paying, facilities and information agents mentioned below or online at <u>www.bellevue.ch</u>. The Key Information Document (PRIIP-KID) is available free of charge in the languages of the countries of distribution www.fundinfo.com...

This document is neither directed to, nor intended for distribution or use by, any person or entity who is a citizen or resident of any locality, state, country or jurisdiction where such distribution, publication, availability or use would be contrary to law or regulation. It is particularly not intended for US persons, as defined under Regulation S of the U.S. Securities Act of 1933, as amended. The information and data presented in this document are not to be considered as an offer to buy, sell or subscribe to any securities or financial instruments. The information, opinions and estimates contained in this document reflect a judgment at the original date of release and are subject to change without notice. This information pays no regard to the specific or future investment objectives, financial or tax situation or particular needs of any specific recipient and in particular tax treatment depends on individual circumstances and may be subject to change. This document is not to be relied upon in substitution for the exercise of independent judgment. Before making any investment decision, investors are recommended to ascertain if this investment is suitable for them in the light of their financial knowledge and experience, investment goals and financial situation, or to obtain specific advice from an industry professional. The details and opinions contained in this document are not to be considered as recommendation or investment advice. Every investment involves risk, especially with regard to fluctuations in value and return, and investors' capital may be at risk. If the currency of a financial product is different from your reference currency, the return can increase or decrease as a result of currency fluctuations. Past performance is no indicator for the current or future performance. The performance data are calculated without taking account of commissions and costs that result from subscriptions and redemptions. Commissions and costs have a negative impact on performance. For more information about the associated costs, please refer to the related costs and fees section of the prospectus. Any benchmarks/indices cited herein are provided for information purposes only. No benchmark/index is directly comparable to the investment objectives, strategy or universe of the subfund. The performance of a benchmark shall not be indicative of past or future performance of the subfund. Financial transactions should only be undertaken after having carefully studied the current valid prospectus and are only valid on the basis of the latest version of the prospectus and available annual and half-yearly reports. Please take note of the risk factors.

Countries of distribution and local representatives

The Bellevue Funds (Lux) is registered and admitted for public distribution in AT, CH, DE, ES, LU and IT. For HK the subfund has been notified to the Luxembourg Regulator.

Austria, Germany:

Facilities Agent: Zeidler Legal Process Outsourcing Ltd with address at 19-22 Lower Baggot Street, Dublin 2, D02 X658, Ireland, email:

<u>facilities_agent@zeidlerlegalservices.com</u> ("Zeidler") and CACEIS Investor Services Bank S.A. mit der Adresse bei 14, Porte de France, L-4360 Esch-sur-Alzette, Luxembourg.

Spain: Representative: Atl Capital, Calle de Montalbán 9, ES-28014 Madrid - CNMV under the number 938

Switzerland: The Bellevue Funds (Lux) SICAV is registered for public offering and distribution in Switzerland with the Swiss Financial Market Supervisory Authority. Representative agent in Switzerland: Waystone Fund Services (Switzerland) SA, Avenue Villamont 17, CH-1005 Lausanne. Paying agent in Switzerland: DZ PRIVATBANK (Schweiz) AG, Münsterhof 12, P.O. Box, CH-8022 Zürich. You can obtain the sales prospectus, Key Information Document ("PRIIP-KID"), statutes and the current annual and half-yearly reports, the current share prices and further information about the fund free of charge in German from the management company Bellevue Asset Management AG, Seestrasse 16, CH-8700 Küsnacht, the representative agent in Switzerland or online at www.bellevue.ch. In respect of the units distributed in or from Switzerland, the place of performance and jurisdiction is at the registered office of the representative agent. The Summary of Investor Rights is available under: https://www.way- stone.com/wp-content/uploads/2021/08/Waystone_Management_Company_Lux_S.A_Summary_of_Investor_Rights_-

<u>_August_2021.pdf</u>

The management company may decide to withdraw the arrangements it has made for the distribution of the units of its collective investment undertakings in accordance with Article 93a of Directive 2009/65/EC and Article 32a of Directive 2011/61/EU.

© 2023 MSCI ESG Research LLC. Reproduced by permission. Although Bellevue Asset Management information providers, including without limitation, MSCI ESG Research LLC and its affiliates (the "ESG Parties"), obtain information from sources they consider reliable, none of the ESG Parties warrants or guarantees the originality, accuracy and/or completeness of any data herein. None of the ESG Parties make any express or implied warranties of any kind, and the ESG Parties hereby expressly disclaim all warranties of merchantability and fitness for a particular purpose, with respect to any data herein. None of the ESG Parties shall have any liability for any errors or omissions in connection with any data herein. Further, without limiting any of the foregoing, in no event shall any of the ESG Parties have any liability for any direct, indirect, special, punitive, consequential or any other damages (including lost profits) even if notified of the possibility of such damages.

The most important terms are explained in the glossary at www.bellevue.ch/en/glossary.

Copyright © 2023 Bellevue Asset Management AG. All rights



Important information

BELLEVUE FUNDS (LUX)
PROSPECTUS SUPPLEMENT – ADDITIONAL INFORMATION FOR
INVESTORS IN HONG KONG
DATED NOVEMBER 2021

This section has been prepared solely for Hong Kong investors who invest or propose to invest in Shares of Bellevue Funds (Lux) (the "Company") in Hong Kong. Investors in Hong Kong should read this supplement in conjunction with the Prospectus for the Company (the "Prospectus"). References to the Prospectus are to be taken as references to that document as supplemented hereby. In addition, words and expressions defined in the Prospectus, unless otherwise defined below, shall bear the same meaning when used herein.

FOR RESIDENTS OF HONG KONG

WARNING: THE CONTENTS OF THIS PROSPECTUS HAVE NOT BEEN REVIEWED BY ANY REGULATORY AUTHORITY IN HONG KONG. YOU ARE ADVISED TO EXERCISE CAUTION IN RELATION TO THE OFFER. IF YOU ARE IN ANY DOUBT ABOUT ANY OF THE CONTENTS OF THIS PROSPECTUS, YOU SHOULD OBTAIN INDEPENDENT PROFESSIONAL ADVICE.

THIS PROSPECTUS DOES NOT CONSTITUTE AN OFFER OR INVITATION TO THE PUBLIC IN HONG KONG TO ACQUIRE SHARES. ACCORDINGLY, NO PERSON MAY ISSUE OR HAVE IN ITS POSSESSION FOR THE PURPOSES OF ISSUE, THIS PROSPECTUS OR ANY ADVERTISEMENT, INVITATION OR DOCUMENT RELATING TO THE SHARES, WHICH IS DIRECTED AT, OR THE CONTENTS OF WHICH ARE LIKELY TO BE ACCESSED OR READ BY, THE PUBLIC IN HONG KONG EXCEPT WHERE: (I) THE SHARES ARE ONLY INTENDED TO BE OFFERED TO "PROFESSIONAL INVESTORS" (AS SUCH TERM IS DEFINED IN THE SECURITIES AND FUTURES ORDINANCE OF HONG KONG (CAP. 571 OF THE LAWS OF HONG KONG), AS AMENDED (THE "SFO") AND THE SUBSIDIARY LEGISLATION MADE THEREUNDER); (II) IN CIRCUMSTANCES WHICH DO NOT RESULT IN THIS PROSPECTUS BEING A "PROSPECTUS" AS DEFINED IN THE COMPANIES (WINDING UP AND MISCELLANEOUS PROVISIONS) ORDINANCE OF HONG KONG (CAP. 32 OF THE LAWS OF HONG KONG), AS AMENDED (THE "CO"); OR (III) IN CIRCUMSTANCES WHICH DO NOT CONSTITUTE AN OFFER OR AN INVITATION TO THE PUBLIC FOR THE PURPOSES OF THE SFO OR THE CO. THE OFFER OF THE SHARES IS PERSONAL TO THE PERSON TO WHOM THIS PROSPECTUS HAS BEEN DELIVERED AND A SUBSCRIPTION FOR SHARES WILL ONLY BE ACCEPTED FROM SUCH PERSON. NO PERSON TO WHOM A COPY OF THIS PROSPECTUS IS ISSUED MAY COPY, ISSUE OR DISTRIBUTE THIS PROSPECTUS IN HONG KONG, OR MAKE OR GIVE A COPY OF THIS PROSPECTUS TO ANY OTHER PERSON.