QUAERO CAPITAL FUNDS (LUX) - ARGONAUT

Class B EUR April 2024

INVESTMENT STYLE & OBJECTIVE

Quaero Capital Funds (Lux) – Argonaut invests in small and micro caps listed on European stock markets. The Fund focuses on little-known or poorly followed smaller companies and situations that have been ignored by mainstream investors. The investment process is based on in-depth fundamental research through direct contact with company management and primary extra-financial analysis. The Fund applies a rigorous "Value Investing" philosophy with a wilfully open mind, aiming to ensure a "margin of safety", with the intention to accumulate a portfolio of 'good' companies acquired at 'great' prices. With significant minority stakes, the managers apply 'constructive engagement' to 'encourage best practice' on portfolio companies to further enhance performance, improve ESG metrics and shape the exit strategy.

KEY FACTS

Last NAV	EUR 306.81
Inception date (class)	20/12/2012
Share class currency	EUR
Fund AuM (in Mn)	EUR 207.4
Strategy AuM (in Mn)	EUR 274.8
Investment zone	Europe
Index	MSCI Europe Small Cap NR*
Legal structure	Luxembourg SICAV
UCITS Status	
SFDR Category	Article 8

■ Low	er risk				Highe	er risk 🕨	
1	2	3	4	5	6	7	

For further information on the risks to your investment, please check the important information opposite, as well as on the last page of this document.

ADMINISTRATIVE INFORMATION

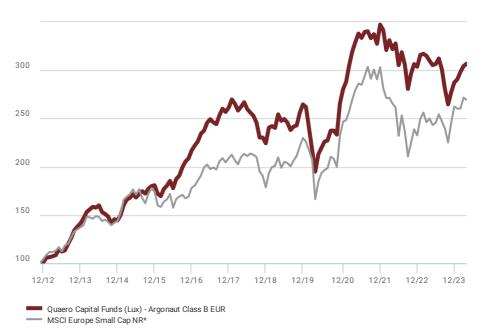
Investment manager Quaero Capital SA

Management team P. Best, M. Saint John Webb

Administrator FundPartner Solutions
(Europe) SA

Custodian Bank Pictet & Cie (Europe) AG,
Luxembourg branch

PERFORMANCE INFORMATION



* From 1.8.2023 on, the MSCI Europe Small Cap NR is the Fund's new Benchmark Index. Prior to that date, the Fund's results are compared with the former index (Emix Smaller European Companies Index NR EUR).

Cumulative	Class	Index	Calendar year	Class	Index
1M	+0.8%	-0.8%	2024 YTD	+6.8%	+2.6%
3M	+5.5%	+3.5%	2023	-5.4%	+12.9%
6M	+15.9%	+19.7%	2022	-12.6%	-23.3%
1Y	-1.0%	+7.8%	2021	+23.9%	+22.9%
3Y	-6.9%	-3.7%	2020	+5.9%	+7.3%
5Y	+20.6%	+28.4%	2019	+18.0%	+28.6%
Since inception	+206.8%	+157.8%	2018	-14.1%	-14.5%

Annualised	Class	Index	Risk measures	Class	Index
3Y	-2.3%	-1.2%	Volatility**	12.6%	17.4%
5Y	+3.8%	+5.1%	Tracking error**	9.0%	-
Since inception	+10.4%	+8.7%	Information ratio**	-0.12	-
			Beta**	0.63	-
			Correlation**	0.87	-

^{** 3-}year annualized measures. No data available if the Fund is under 3 years. Risk measures are relative to the benchmark index indicated, if any, under the "Key Facts" section.

Risks: Investments in funds are subject to risk. Past performance is not a reliable indicator of future returns. Future returns are not guaranteed and a loss of principal may occur. The value of an investment may decline as well as increase and shareholders risk to lose part or all of their investment. In addition, any performance data included in this document does not take into account fees and expenses charged on issuance and redemption of securities nor any taxes that may be levied. Changes in exchange rates may cause increases or decreases in your return. The risk category was calculated using historical performance data (or indicative fund performance during periods of suspension), in accordance with PRIIPS Regulation (EU) No 1286/2014. It may not be a reliable indicator of the fund's future risk profile. The fund's risk category is not guaranteed to remain fixed. Please see the Key Information Document for more information.

Class B EUR April 2024

MAIN FEES

Performance Max 12.5% on perf>5%pa fee (with HWM)

Redemption fee (max) 0.50%
TER (as at last year end) 1.76%

Subscription & Redemption fees can be waived upon identification of the investor. Not all the costs are presented. Further information can be found in the prospectus or equivalent.

DEALING INFORMATION

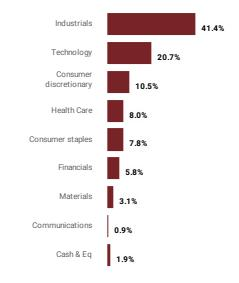
Subscription notice T-1bd (max 4pm CET)
Redemption notice T-15bd (max 4pm CET)
Minimum investment EUR 1'000'000
ISIN LU0866897233
Bloomberg ARGIBEU LX

ESG RATING

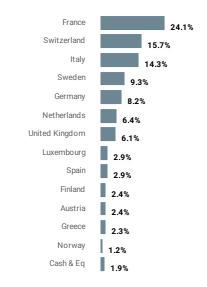


In-line with the European mid-cap market. It reflects the challenge for micro-cap companies who benefit from less coverage by ESG rating agencies. More information: quaerocapital.com/ESG.

SECTORAL BREAKDOWN



GEOGRAPHIC BREAKDOWN



MARKET CAPITALISATION BREAKDOWN



LARGEST HOLDINGS

Koninklijke Heijmans N.V Pricer AB VIEL & CIE SA SAFILO GROUP SPA Exail Technologies SA House building & infrastructur Electronic shelf label systems Inter dealer broker Italian eyewear manufacturer Drones and components

CALENDAR YEAR RETURNS

	2024	2023	2022	2021	2020	2019	2018	2017	2016	2015	2014	2013	2012
Class	+6.8%	-5.4%	-12.6%	+23.9%	+5.9%	+18.0%	-14.1%	+20.5%	+19.9%	+25.4%	+2.2%	+39.8%	+1.0%◆
Index	+2.6%	+12 9%	-23.3%	+22 9%	+7.3%	+28.6%	-14.5%	+17.2%	+2.3%	+21 2%	+4 7%	+31.5%	-0.1%♠

[◆] Results since inception (20/12/2012)

MONTHLY RETURNS (PAST 5 YEARS)

		Year	Jan	Feb	Mar	Apr	May	Jun	Jul	Aug	Sep	Oct	Nov	Dec
2024	Class Index	+6.8% +2.6%	+1.2% -0.9%	+2.6% +0.0%	+2.0% +4.3%	+0.8% -0.8%								
2023	Class	-5.4%	+4.0%	+0.4%	-0.6%	-1.6%	-1.5%	+0.4%	+1.9%	-3.6%	-6.9%	-5.6%	+4.7%	+3.6%
	Index	+12.9%	+7.4%	+2.6%	-3.9%	+1.6%	-2.7%	+1.0%	+3.5%	-2.9%	-3.1%	-5.9%	+9.0%	+7.0%
2022	Class	-12.6%	-1.6%	-6.1%	+3.2%	-2.8%	+1.8%	-6.9%	+4.4%	-4.1%	-8.2%	+5.6%	+3.4%	-0.9%
	Index	-23.3%	-7.1%	-3.8%	+0.1%	-2.2%	-1.6%	-11.3%	+9.2%	-6.6%	-11.0%	+6.8%	+6.2%	-2.6%
2021	Class	+23.9%	+2.8%	+6.0%	+4.7%	+3.1%	+2.7%	-1.3%	+1.8%	+0.2%	-2.1%	+1.3%	-3.0%	+6.1%
	Index	+22.9%	+0.7%	+3.7%	+4.7%	+3.7%	+2.3%	-0.4%	+3.1%	+3.3%	-4.1%	+3.3%	-3.4%	+4.4%
2020	Class	+5.9%	-1.0%	-8.5%	-18.7%	+9.1%	+3.2%	+2.9%	+0.6%	+4.4%	0.0%	-1.7%	+13.9%	+5.5%
	Index	+7.3%	-1.7%	-8.2%	-19.9%	+11.0%	+4.8%	+1.6%	+1.1%	+5.9%	-1.0%	-4.1%	+16.3%	+6.2%

Class B EUR April 2024

IMPORTANT INFORMATION

General: This is a marketing document and is intended for informational and/or marketing purposes only. It is neither directed to, nor intended for distribution or use by, any person or entity who is a citizen or resident of or located in any locality, state, country or jurisdiction where such distribution, publication, availability or use would be contrary to law or regulation. This document is neither an offering memorandum, nor should it be considered as a solicitation to purchase or to invest in Quaero Capital Funds (Lux) – Argonaut (the "Fund"). Any offer to purchase shares in the Fund based on this document will not be capable of acceptance. The Prospectus, KID, Articles, annual and semi-annual reports (the "Legal Documents") may be obtained free of charge at the address mentioned below. Please read the Legal Documents before investing and take note of the risk factors listed in the Fund's prospectus that are not intended to be reproduced in full in this document.

Performance: Nothing contained herein shall constitute any representation or warranty as to future performance of any financial instrument, currency rate or other market or economic measure. No assurance can be made that profits will be achieved or that substantial losses will not be incurred. Past performance is not a guide to or indicative of future results. Future returns are not guaranteed and a loss of principal may occur. Future performance is subject to taxation which depends on the personal situation of each investor and which may change in the future.

Risk: Factors affecting fund performance may include changes in market conditions (including currency risk) and interest rates, as well as other economic, political, or financial developments. Investments in equities are subject to market risks which will not be hedged. The Fund may invest in securities which are less liquid because buyers/sellers are not always in sufficient numbers to trade these securities readily or because they hold a large portion of their shares. The Fund may invest beyond its primary universe which may result in additional risks. Cash placed in time deposits or money market funds are exposed to their issuer's default risk.

Index: The Fund is actively managed and uses the MSCI Europe Small Cap NR for performance comparison. The benchmark has been chosen as it is generally considered to be representative of the investment universe in which the Fund invests. The performance of the Fund is likely to differ from the performance of the benchmark as the holdings, weightings and asset allocation will be different. Investors should carefully consider these differences when making comparisons. The benchmark is provided by an administrator on the European Securities and Markets Authority (ESMA) register of benchmarks which includes details of all authorised, registered, recognised and endorsed EU and third country benchmark administrators together with their national competent authorities.

Copyright: Any index referred to herein is the intellectual property (including registered trademarks) of the applicable licensor. Any product based on an index is in no way sponsored, endorsed, sold or promoted by the applicable licensor and it shall not have any liability with respect thereto. Any index data referenced herein remains the property of the Data Vendor.

Largest Holdings: The specific securities and portfolio companies identified and described herein do not represent all of the securities or portfolio companies purchased by the Fund. Portfolio data is as of the date indicated, subject to change without notice, and may not represent current or future portfolio composition. Investing in securities involves substantial risk. No assurance can be made that profits will be achieved and that substantial losses will not be incurred.

Country Specific Disclaimers: It is the responsibility of any person/s in possession of this document to inform themselves of, and to observe, all applicable laws and regulations of any relevant jurisdiction. Neither Quaero Capital nor the Fund shall be liable for, and accept no liability for, the use or misuse of this document. If such a person considers an investment in Shares of the Fund, they should ensure that they have been properly advised about the suitability of an investment. All persons interested in investing in the Fund presented are recommended to seek advice from independent legal and tax financial advisors in order to ascertain whether the investment is appropriate to their own objectives. Notice for Swiss investors: the legal documents may be obtained free of charge in French from the Swiss representative of the Fund. Swiss representative: Fundpartner Solutions (Suisse) SA, route des Acacias 60, CH-1211 Geneva, Switzerland. Swiss paying agent: Banque Pictet & Cie SA, route des Acacias 60, CH-1211 Geneva, Switzerland. Latest prices are available on www.fundinfo.com. Notice for UK investors: this document has been issued in the United Kingdom by Quaero Capital LLP (authorized and regulated by the Financial Conduct Authority with registration number 434203), the UK representative of the Fund. The legal documents may be obtained free of charge in English at the registered office of Quaero Capital LLP 2-4 King Street, London SW1Y 6 QL. Notice for other investors: the legal documents may be obtained free of charge in English at the registered office of the Fund 15, avenue J.F. Kennedy, L-1855 Luxembourg. Any reference to QUAERO CAPITAL in this document, should be construed as being a reference to any one or more of the legal entities, listed below, dependent on the particular jurisdiction in which the document is published, subject to the investment products and services referred to herein being available to potential investors or categories of investors in such jurisdictions. Quaero Capital SA, Quae

Investors' rights: A summary of your rights as investor in the Fund is available here.