GAM Star Fund p.l.c. GAM Star Global Defensive Selling Agent A EUR Hdg Acc

Marketing Material - Data as of 30.04.2024

NAV per share EUR 10.7183

Fund description

Investment objective and overview

The investment objective of the Fund is to achieve long term capital growth. The Fund seeks to achieve this objective by investment primarily in open ended collective investment schemes which gain exposure to equities (e.g. shares), Fixed Income Securities (with no restriction on the minimur credit rating), property, commodities and currencies.

Opportunities

The Fund invests in a broadly diversified investment universe and seeks opportunities for returns wherever they exist The objective is to identify the potential investments that, in the Investment manager's opinion, are attractive and could generate positive

opportunities for investors A highly qualified and experienced management team actively manages the Fund on the basis of a fundamental valuation approach.

Risk factors

Capital at Risk: all financial investments involve an element of risk. Therefore, the value of the investment and the income from it will vary and the initial investment amount cannot be guaranteed.

Credit Risk / Debt Securities: bonds may be subject to significant fluctuations in value. Bonds are subject to credit risk and interest rate risk Credit Risk / Non-Investment Grade: non-investment grade securities, which will generally pay higher yields than more highly rated securities, will be subject to greater market and credit risk, affecting the performance of the Fund.

Currency Risk - Non Base Currency Share Class: non-base currency share classes may or may not be hedged to the base currency of the Fund. Changes in exchange rates will have an impact on the value of shares in the Fund which are not denominated in the base currency. Where hedging strategies are employed, they may not be fully effective. Equity: investments in equities (directly or indirectly via derivatives) may be subject to significant fluctuations in value

Interest Rate Risk: a rise or fall in interest rates causes fluctuations in the value of fixed income securities, which may result in a decline or an increase in the value of such investments.

Liquidity Risk (Fund of Funds): investments in other funds are subject to the liquidity of those underlying funds. If underlying funds suspend or Operational Risk / Third Parties: investments in other funds have direct and indirect dependence on other service providers. The Fund may suffer

disruption or loss in the event of their failure

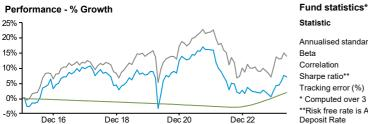
List Not Exhaustive: This list of risk factors is not exhaustive. Please refer to the relevant Fund's Prospectus

Fund performance

E

| Performance in % | Cumulative | | | | | | | Annualised | | |
|---------------------|------------|-------|------|------|-------|------|-----------------|------------|------|-----------------|
| | YTD | 1M | 3M | 1Y | 3Y | 5Y | Since launch | 3Y | 5Y | Since launch |
| Fund | 2.74 | -0.47 | 2.61 | 4.83 | -6.45 | 0.26 | 7.18 | -2.20 | 0.05 | 0.83 |
| Benchmark | 0.20 | -0.94 | 0.77 | 3.26 | -4.97 | 1.99 | 14.03 | -1.68 | 0.39 | 1.58 |
| Rolling performance | | | | | | | | | | |
| | | | | | | | | | | |

| Apr - Apr (%) | 2019 - 2020 | 2020 - 2021 | 2021 - 2022 | 2022 - 2023 | 2023 - 2024 |
|---------------|-------------|-------------|-------------|-------------|-------------|
| Fund | -5.27 | 13.14 | -6.33 | -4.72 | 4.83 |
| Benchmark | -1.85 | 9.34 | -3.20 | -4.92 | 3.26 |
| | | | | | |



| Statistic | Fund | Benchmark |
|---|-------|-----------|
| Annualised standard deviation (%) | 4.69 | 5.80 |
| Beta | 0.70 | n.a. |
| Correlation | 0.88 | n.a. |
| Sharpe ratio** | -0.79 | -0.55 |
| Tracking error (%) | 2.74 | n.a. |
| * Computed over 3 years | | |
| **Risk free rate is Average EUR 1 Month Deposit Rate | | |

Investments

Risk profile



Fund facts

Fund management company: GAM Fund Management Limited Investment management company: GAM International Management Limited Fund managed by: Charles Hepworth, James McDaid Legal structure: PLC (IE) Domicile: Ireland Benchmark: Lipper Global Mixed Asset Conservative (GAM Hedged) in EUR Benchmark 2: Average EUR 1 Month Deposit Rate Return IA Sector: Volatility Managed Inception date of the fund: 21.11.2012 Inception date of the class: 17.12.2015 Total fund assets: EUR 14.1 m Base currency of the class: EUR Currency hedging: hedged against base currency Min investment of the class: EUR 10,000 Dealing day: Daily Subscriptions (Cut off): Daily (10:00 GMT) Redemptions (Cut off): Daily (10:00 GMT) Investment manager and sponsor fees: 0.85% Please see the current fund prospectus for further details on fees and charges. Ongoing charge: 2.18%, 31.12.2023 ISIN: IE00BJ358119 Bloomberg: GAMDAEA ID SEDOL: BJ35811 Valoren: 30749292 Data sources: RIMES

Contact details

GAM Fund Management Limited Dockline. Mayor Street, IFSC, Dublin, Ireland Freephone: 0800 919 927 (UK only) Tel: +353 (0) 1 6093927 Fax: +353 (0) 1 6117941

For updates on this fund see www.gam.com. Access may be subject to certain restrictions.

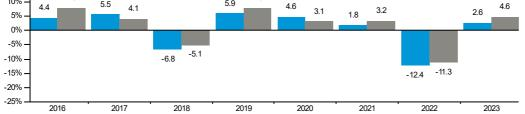
15%

10%

Calendar year performance in %

7.8

55



7.9

5.9

Key to charts and tables:

Fund: GAM Star Global Defensive Selling Agent A EUR Hdg Acc Benchmark: Lipper Global Mixed Asset Conservative (GAM Hedged) in EUR Benchmark 2: Average EUR 1 Month Deposit Rate Return

Past performance is not an indicator of future performance and current or future trends. The performance values refer to the net asset value and are calculated without the commission and costs incurred on issue, redemption or swapping (e.g. transaction and custody costs of the investor). The fund does not include the security of capital which is characteristic of a deposit with a bank or building society. The indications are based on figures denominated in EUR. If this currency is different from the currency of the country in which the investor is resident, the return may increase or decrease as a result of currency fluctuations. Indices cannot be purchased directly

Before subscribing, please read the prospectus and the KID/KIID which are available at www.gam.com or from your distributor.

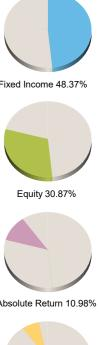
Benchmark: Until 01.02.2018 IA Mixed Investment 0-35% Share Average.

Statistics for the indices used in this report have been prepared using currency hedged index levels produced by GAM for valid comparison to our currency hedged fund product. Details of GAM's index currency hedging calculation process can be supplied upon request.



Model asset allocation breakdown

| Asset Class | Region | Name | % of Fund | |
|-----------------|----------------|---|-----------|-----------------|
| Fixed Income | Credit | GAM Star Credit Opportunities (GBP) Z II GBP Acc | 9.02 | |
| | | GAM Star MBS Total Return Institutional GBP Hdg Acc | 8.09 | |
| | | GAM Star MBS Total Return W GBP Acc | 6.13 | |
| | Money Market | Lyxor Smart Overnight Return UCITS ETF | 15.14 | |
| | | iShares USD Treasury Bond 1-3yr UCITS ETF | 10.00 | |
| Equity | Asia Pacific | Veritas Funds PLC - Veritas Asian Fund | 3.01 | Fixed Income 4 |
| | Cont'l Europe | AMUNDI PRIME EUROZONE UCITS ETF DR | 1.49 | Tixed income 4 |
| | | BlackRock Global Funds - Continental European Flexible Fund | 1.46 | |
| | | Comgest Growth PLC - Growth Europe Ex UK | 1.42 | |
| | Emerging | Redwheel Global Emerging Markets Fund | 2.08 | |
| | | Amundi MSCI Emerging Markets UCITS ETF | 2.04 | |
| | | Aubrey Capital Management Access - Aubrey Glbl Emerging | 2.01 | |
| | Japan Equity | JPMorgan Fund ICVC - JPM Japan Fund | 2.90 | |
| | | Chikara Funds plc - Chikara Japan Alpha Fund | 2.76 | Equity 30.8 |
| | North America | iShares Edge MSCI USA Value Factor UCITS ETF | 3.86 | |
| | | Amundi Prime USA UCITS ETF | 2.92 | |
| | | Loomis Sayles US Growth Equity Fund | 2.84 | |
| | United Kingdom | iShares plc - iShares Core FTSE 100 UCITS ETF | 2.07 | |
| Absolute Return | Macro | El Sturdza Funds PLC - Strategic Long Short Fund | 5.92 | |
| | | JPM Global Macro Opportunities Fund | 5.06 | Absolute Return |
| Alternative | Commodities | iShares Physical Gold ETC | 6.43 | Absolute Return |
| Liquidity | | Liquidity | 3.35 | |
| | | | | |







Liquidity 3.35%

Allocations and holdings are subject to change. Past performance is not an indicator of future performance and current or future trends.

Glossary

Ongoing charge: the ongoing charge is a measure of the annual expenses incurred by a fund and is expressed as a percentage. It allows an accurate comparison of the costs of funds from different companies to be made

Risk rating: The summary risk indicator is a combination of a market risk measure and credit risk measure. The market risk measure is based on an annualized volatility measure, calculated over the last 5 years of history if available. Where 5 years' performance history is not available the data is supplemented by proxy fund, benchmark data or a simulated historical series as appropriate. This profile is determined using historical data, as such may not be a reliable indication for the future risk profile. The credit risk measure is assessing credit and concentration risk within the portfolio. The indicators are not guaranteed and may shift over time. The lowest category does not mean 'risk free'.

Important legal information

Source: GAM, unless otherwise stated. (Where applicable and, unless otherwise noted, performance is shown net of fees, on a NAV to NAV basis).GAM has not independently verified the information from other sources and GAM gives no assurance, expressed or implied, as to whether such information is accurate, true or complete. This document is not intended for distribution to or use by persons or entities with nationality of or with their residence, domicile or registered office in a State or Country in which such distribution, publication, making available or use is contrary to laws or other regulations. The responsibility for the further use of fund descriptions contained in this document lies solely with the intermediary. Nothing contained herein constitutes investment, legal, tax or other advice, nor is it to be solely relied on in making an investment or other decision. This document qualifies as marketing material. The views expressed herein are those of the manager at the time and are subject to change. The price of shares may go down as well as up and the price will depend on fluctuations in financial markets outside GAM's control. As a result an investor may not get back the amount invested. Past performance is not indicative of future performance and reference to a security is not a recommendation to buy or sell that security. Allocations and holdings are subject to change. This document is a mere advertisement and not an invitation to invest in any GAM product or strategy. Investments should only be made after a thorough reading of the current prospectus, the collective investment agreement (contractual funds), the articles of association/investment regulations/company agreement (corporate funds), the Key Information Document/Key Investor Information Document (KID/KIID, BIB or similar) and the current annual and semi-annual reports (the legal documents), as well as after consulting an independent finance and tax specialist. The legal documents can be obtained in hard copy and free of charge from the addresses indicated below. Some of the sub-funds may not be registered for sale in all jurisdictions. Therefore, no active marketing must be carried out for them. Subscriptions will only be received and shares or units issued on the basis of the current fund prospectus. Shares of the fund have not been registered under the US Securities Act of 1933, as amended (the "Securities Act") and the fund is not registered under the US Investment Company Act of 1940, as amended (the "Company Act"). Accordingly, such shares may not be offered, sold or distributed in the United States or to US persons unless an registered under the US Investment Company Act of 1940, as amended (the "Company Act"). Accordingly, such shares may not be offered, sold or distributed in the United States or to US persons unless an exemption from registration under the Securities Act and the Company Act"). Accordingly, such shares may not be offered, sold or distributed in the United States or to US persons unless an exemption from registration under the Securities Act and the Company Act is available. In addition, certain GAM products are closed to all US investors. This material/presentation mentions one or several sub-funds of GAM Star Fund p.l.c., registered office at Dockline, Mayor Street, IFSC, Dublin, Ireland, an umbrella investment company with variable capital and segregated liability between the sub-funds, incorporated under the laws of Ireland and authorised by the Central Bank of Ireland (CBI) as a UCITS Fund in accordance with the Directive 2009/65/EC. Management Company is GAM Fund Managerent Limited, Dockline, Mayor Street, IFSC, Dublin, Ireland.SWITZERLAND: The legal documents in German can be obtained free of charge, from the Swiss Representative: Carne Global Fund Managers (Schweiz) AG, Beethovenstrasse 48, CH-8002 Zurich or on the internet at www.gam.com. Paying Agent is State Street Bank International GmbH, Munich, Zurich Branch, Beethovenstrasse 19, CH-8027 Zurich. GERMANY: The legal documents in English and the KID/KIID in German can be obtained free of charge, from the information agent GAM (Luxembourg) S.A. - Zweigniederlassung Deutschland, Bockenheimer Landstr. 51-53 60325 Frankfurt am Main or on the internet at www.funds.gam.com. Paying Agent is DekaBank Deutsche Girozentrale, Hahnstrasse 55, D-60528 Frankfurt am Main. AUSTRIA: The legal documents in English and the KID/KID in German can be obtained free of charge, from the information agent in Austria, Erste Bank der oesterreichischen Sparkassen AG, Graben 21, A-1010 Vienna or on the internet at www.funds.gam.com. Paying Agent in Austria, Erste Bank der oesterreic documents in Equipsi and the KD/KID modernan centre of charge, not here a sugge, from the Paying Agent in Australia, Erste Brief and the document is defined in the KD/KID can be obtained free of charge, on the internet at www.gam.com. DELGARAE. The English version of the prospectus and the Bulgarian version of the KD/KID can be obtained free of charge, on the internet at www.gam.com. DENMARK: This document is destined exclusively for professional or institutional investors in Denmark and shall not be passed on to third parties. Particularly, this document shall not be used as advertising material for distribution to retail investors or any other kind of public offering of the funds, their sub-funds or share categories. The English version of the prospectus, the articles of association and the most recent published annual- and semi-annual report, as well as the Danish version of the KID/KID, can be obtained free of charge, on the internet at www.gam.com. FINLAND: The English version of the KID/KID can be obtained, free of charge, on the internet at www.gam.com. FINLAND: The English version of the KID/KID in US and the KID/KID can be obtained free of charge, on the internet at www.gam.com. FRANCE: The prospectus, the annual report and the most recent half-yearly report in English and the KID/KID in US and the KID/KID can be obtained free of charge. French can be obtained free of charge from the centralising agent in France, CACEIS Bank, 1-3, place Valhubert - 75013 Paris or on the internet at www.gam.com. IRELAND: The legal documents in English can be obtained free of charge from the Management Company GAM Fund Management Limited, Dockline, Mayor Street, IFSC, Dublin or on the internet at www.gam.com. LIECHTENSTEIN: The legal

GAM Investments

documents in English and the KID/KIID in German can be obtained free of charge, from the representative and paying agent Liechtenstein LGT Bank AG, Herrengasse 12, FL-9490 Vaduz or on the internet at www.gam.com. LUXEMBOURG: The legal documents in English can be obtained free of charge, from the Paying Agent in Luxembourg J.P. Morgan Bank Luxembourg S.A., 6, route de Trèves, L-2633, Senningerberg or on the internet at www.gam.com. NETHERLANDS: The English version of the prospectus and the Duch version of the KID/KIID can be obtained free of charge on the internet at www.gam.com. NORWAY: The English version of the prospectus and the Norvegian version of the KID/KIID can be obtained free of charge from the representative in Spain, ATL 12 Capital Inversiones A.V., S.A., Montalbán 9, 28014 Madrid or on the internet at www.gam.com. SWEDEN: The English version of the prospectus and the Swedish version of the KID/KIID can be obtained free of charge from the representative in Spain, ATL 12 Capital Inversiones A.V., S.A., Montalbán 9, 28014 Madrid or on the internet at www.gam.com. SWEDEN: The English version of the prospectus and the Swedish version of the KID/KIID can be obtained free of charge from the Paying Agent IMFEX Mutual Funds Exchange AB, Linnégatan 9-11, SE-114 47 Stockholm or on the internet at www.gam.com. Tuck: As far as UCITS domiciled in Ireland described herein are recognised schemes under section 284 of the Financial Services and Markts Act 2000: Copies of the legal documents can be obtained in English, free of charge, from the Facilities Agent GAM Sterling Management Limited, 8 Finsbury Circus, London EC2M 7GB (authorised and regulated by the FCA) or on the internet at www.gam.com. Na Sha PACIFIC: In other countries in Asia Pacific, this material should only be distributed in accordance with the applicable laws in the relevant jurisdiction. HONG KONG: In Hong Kong, this material is interned to professional investors (as defined in the Bocurites and Futures Ordinance (Cap 571)) only. JAPAN: In Japan,