GAM Star Global Cautious QI GBP Inc

Marketing Material - Data as of 30.04.2024

NAV per share GBP 11.1786



Investment objective and overview

The investment objective of the Fund is to achieve long term capital growth with lower volatility than a Fund which invests solely in equities. The Fund seeks to achieve this objective by investment primarily in open ended collective investment schemes which gain exposure to equities (e.g. shares), Fixed Income Securities (with no restriction on the minimum credit rating), property, commodities and currencies.

The Fund invests in a broadly diversified investment universe and seeks opportunities for returns wherever they exist

The objective is to identify the potential investments that, in the Investment manager's opinion, are attractive and could generate positive opportunities for investors

A highly qualified and experienced management team actively manages the Fund on the basis of a fundamental valuation approach

Capital at Risk: all financial investments involve an element of risk. Therefore, the value of the investment and the income from it will vary and the initial investment amount cannot be guaranteed.

Credit Risk / Debt Securities: bonds may be subject to significant fluctuations in value. Bonds are subject to credit risk and interest rate risk Credit Risk / Non-Investment Grade: non-investment grade securities, which will generally pay higher yields than more highly rated securities, will be subject to greater market and credit risk, affecting the performance of the Fund.

Currency Risk - Non Base Currency Share Class: non-base currency share classes may or may not be hedged to the base currency of the Fund. Changes in exchange rates will have an impact on the value of shares in the Fund which are not denominated in the base currency. Where hedging strategies are employed, they may not be fully effective. **Equity:** investments in equities (directly or indirectly via derivatives) may be subject to significant fluctuations in value

Interest Rate Risk: a rise or fall in interest rates causes fluctuations in the value of fixed income securities, which may result in a decline or an increase in the value of such investments.

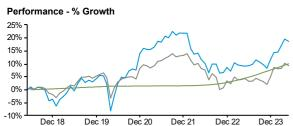
Liquidity Risk (Fund of Funds): investments in other funds are subject to the liquidity of those underlying funds. If underlying funds suspend or defer payment of redemption proceeds, the Fund's ability to meet redemption requests may also be affected.

Operational Risk / Third Parties: investments in other funds have direct and indirect dependence on other service providers. The Fund may suffer

disruption or loss in the event of their failure. **List Not Exhaustive:** This list of risk factors is not exhaustive. Please refer to the relevant Fund's Prospectus.

Fund performance

Performance in %		Cumulative							Annualised		
	YTD	1M	3M	1Y	3Y	5Y	Since launch	3Y	5Y	Since launch	
Fund	3.74	-0.77	3.57	8.74	0.00	17.21	18.68	0.00	3.22	2.90	
Benchmark	0.63	-0.86	1.08	4.70	-1.52	7.34	9.30	-0.51	1.43	1.49	
Rolling performance											
Apr - Apr (%)		2019 - 2	020	2020 - 2	021	2021 - 20)22	2022 - 2023	20	23 - 2024	
Fund		-3	3.59	21	1.58	-5	.86	-2.32		8.74	
Benchmark		-0.98		10.08		-2.43		-3.60		4.70	



Statistic Fund Benchmark Annualised standard deviation (%) 6.44 5.81 Beta 0.97 n.a. Correlation 0.88 n.a. Sharpe ratio* -0.42-0.56 Tracking error (%) 3.01 n.a. * Computed over 3 years

**Risk free rate is Average GBP 1 Month

Fund statistics*

Risk profile



Investments

Fund facts

Fund management company: GAM Fund Management Limited

Investment management company: GAM

International Management Limited

Fund managed by: Charles Hepworth, James

Legal structure: PLC (IE)

Domicile: Ireland

Benchmark: Lipper Global Mixed Asset GBP

Conservative in GRP

Benchmark 2: Average GBP 1 Month Deposit Rate

Return

IA Sector: Volatility Managed

Inception date of the fund: 18.10.2012 Inception date of the class: 02.05.2018 Total fund assets: GBP 84.04 m Base currency of the class: GBP Currency hedging: not hedged against base

currency

Min investment of the class: GBP 12.000.000 Dealing day: Daily

Subscriptions (Cut off): Daily (10:00 GMT) Redemptions (Cut off): Daily (10:00 GMT) Investment manager and sponsor fees: 0.70% Please see the current fund prospectus for further details on fees and charges Ongoing charge: 1.28%, 31.12.2023

ISIN: IE00BF5FND87 Bloomberg: GAMCQIG ID SEDOL: BF5FND8 Valoren: 41340997 WKN: A2.I.IA1 Data sources: RIMES

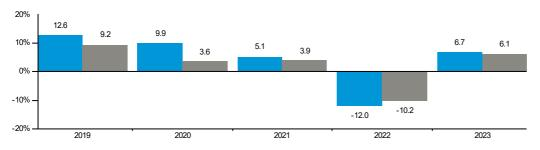
Contact details

GAM Fund Management Limited Dockline. Mayor Street, IFSC, Dublin, Ireland Freephone: 0800 919 927 (UK only) Tel: +353 (0) 1 6093927

Fax: +353 (0) 1 6117941

For updates on this fund see www.gam.com. Access may be subject to certain restrictions.

Calendar year performance in %



Key to charts and tables:

Fund: GAM Star Global Cautious QI GBP Inc Benchmark: Lipper Global Mixed Asset GBP Conservative in GBP

Benchmark 2: Average GBP 1 Month Deposit Rate Return

Past performance is not an indicator of future performance and current or future trends. The performance values refer to the net asset value and are calculated without the commission and costs incurred on issue, redemption or swapping (e.g. transaction and custody costs of the investor). The fund does not include the security of capital which is characteristic of a deposit with a bank or building society. The indications are based on figures denominated in GBP. If this currency is different from the currency of the country in which the investor is resident, the return may increase or decrease as a result of currency fluctuations. Indices cannot be purchased directly

Before subscribing, please read the prospectus and the KID/KIID which are available at www.gam.com or from your distributor.



Model asset allocation breakdown

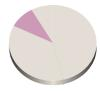
Asset Class	Region	Name	% of Fund
Equity	Asia Pacific	Veritas Funds PLC - Veritas Asian Fund	5.03
	Cont'l Europe	Comgest Growth PLC - Growth Europe Ex UK	2.00
		BlackRock Global Funds - Continental European Flexible Fund	1.99
		AMUNDI PRIME EUROZONE UCITS ETF DR	1.99
	Emerging	Amundi MSCI Emerging Markets UCITS ETF	4.01
		Redwheel Global Emerging Markets Fund	2.06
		Aubrey Capital Management Access - Aubrey Glbl Emerging	2.02
	Global	GAM Star Disruptive Growth Z GBP Acc	2.00
	Japan Equity	JPMorgan Fund ICVC - JPM Japan Fund	4.09
		Chikara Funds plc - Chikara Japan Alpha Fund	3.95
	North America	Loomis Sayles US Growth Equity Fund	4.94
		Amundi Prime USA UCITS ETF	4.94
		iShares Edge MSCI USA Value Factor UCITS ETF	3.98
	United Kingdom	iShares plc - iShares Core FTSE 100 UCITS ETF	3.01
Fixed Income	Credit	GAM Star MBS Total Return Institutional GBP Hdg Acc	8.17
		GAM Star Credit Opportunities (GBP) Z II GBP Acc	7.04
		GAM Star MBS Total Return W GBP Acc	4.09
	Money Market	Lyxor Smart Overnight Return UCITS ETF	10.05
		iShares USD Treasury Bond 1-3yr UCITS ETF	7.03
Absolute Return	Macro	El Sturdza Funds PLC - Strategic Long Short Fund	4.99
		JPM Global Macro Opportunities Fund	4.52
Alternative	Commodities	iShares Physical Gold ETC	4.92
Liquidity		Liquidity	3.17



Equity 46.01%



Fixed Income 36.39%



Absolute Return 9.51%



Alternative 4.92%



Liquidity 3.17%

Allocations and holdings are subject to change. Past performance is not an indicator of future performance and current or future trends.

Glossary

Ongoing charge: the ongoing charge is a measure of the annual expenses incurred by a fund and is expressed as a percentage. It allows an accurate comparison of the costs of funds from different companies to be made.

Risk rating: The summary risk indicator is a combination of a market risk measure and credit risk measure. The market risk measure is based on an annualized volatility measure, calculated over the last 5 years of history if available. Where 5 years' performance history is not available the data is supplemented by proxy fund, benchmark data or a simulated historical series as appropriate. This profile is determined using historical data, as such may not be a reliable indication for the future risk profile. The credit risk measure is assessing credit and concentration risk within the portfolio. The indicators are not guaranteed and may shift over time. The lowest category does not mean 'risk free'.

Important legal information

Source: GAM, unless otherwise stated. (Where applicable and, unless otherwise noted, performance is shown net of fees, on a NAV to NAV basis). GAM has not independently verified the information from other sources and GAM gives no assurance, expressed or implied, as to whether such information is accurate, true or complete. This document is not intended for distribution to or use by persons or entities with nationality of or with their residence, domicile or registered office in a State or Country in which such distribution, publication, making available or use is contrary to laws or other regulations. The responsibility for the further use of fund descriptions contained in this document lies solely with the intermediary. Nothing contained herein constitutes investment, legal, tax or other advice, nor is it to be solely relied on in making an investment or other decision. This document tails as marketing material. The views expressed herein are those of the manager at the time and are subject to change. The price of sharess may go down as well as up and the price will depend on fluctuations in financial markets outside GAM's control. As a result an investor may not get back the amount invested. Past performance is not indicative of future performance and reference to a security is not a recommendation to buy or sell that security. Allocations and holdings are subject to change. This document is a mere advertisement and not an invitation to invest in any GAM product or strategy. Investments should only be made after a thorough reading of the current prospectus, the collective investment agreement (contractual funds), the articles of association/investment regulations/company agreement (corporate funds), the Key Information Document (KID/KIID, BIB or similar) and the current prospectus. Shares or the fund copy and free of charge from the addresses indicated below. Some of the sub-funds may not be registered for sale in all jurisdictions. Therefore, no active marketing must be carried out for them. Subscriptions wi



documents in English and the KID/KIID in German can be obtained free of charge, from the representative and paying agent Liechtenstein LGT Bank AG, Herrengasse 12, FL-9490 Vaduz or on the internet at www.gam.com. LUXEMBOURG: The legal documents in English can be obtained free of charge, from the Paying Agent in Luxembourg J.P. Morgan Bank Luxembourg S.A., 6, route de Trèves, L-2633, Senningerberg or on the internet at twww.gam.com. NORWAY: The English version of the prospectus and the Dutch version of the KID/KIID can be obtained free of charge, on the internet at www.gam.com. NORWAY: The English version of the prospectus and the Norwegian version of the KID/KIID can be obtained, free of charge, on the internet at www.gam.com. PORTUGAL: The English version of the prospectus and the Portuguese version of the KID/KIID in Spanish can be obtained free of charge from the representative in Spain, ATL 12 Capital Inversiones A.V., S.A., Montablan 9, 28014 Madrid or on the internet at www.gam.com. SWEDEN: The English version of the KID/KIID in Spanish can be obtained free of charge from the representative in Spain, ATL 12 Capital Inversiones A.V., S.A., Montablan 9, 28014 Madrid or on the internet at www.gam.com. SWEDEN: The English version of the KID/KIID in Spanish can be obtained free of charge, from the Facilities Agent GAM Sterling Management Limited, 8 Finsbury Circus, London ECZM 7GB (authorised and Rayets Act 2000: Copies of the legal documents can be obtained in English, free of charge, from the Facilities Agent GAM Sterling Management Limited, 8 Finsbury Circus, London ECZM 7GB (authorised and regulated by the FCA) or on the internet at www.gam.com. Investments in the funds are not protected by the Financial Services Compensation Scheme. ITALY: This document is destined exclusively for internal use by intermediaries appointed by GAM and/or institutional or qualified investors and shall not be passed on to third parties. Particularly, this document shall not be used as advertising material for public distributi