GAM Multistock GAM China Evolution Equity B EUR Acc

Marketing Material - Data as of 30.04.2024

NAV per share EUR 59.33

Fund description

Investment objective and overview

The fund aims to provide long-term capital growth by investing in Chinese equities and capturing evolving growth opportunities in the Chinese market. The active investment approach is based on bottom-up stock selection with in-depth company analysis and top-down portfolio construction taking into consideration sector attractiveness and broader macro trends. The fund is suitable for long-term oriented investors who wish to participate in an active, unconstrained investment strategy.

Opportunities

The Fund invests in a broadly diversified equity universe and seeks opportunities for returns wherever they exist.

The Fund gives investors easy access to the emerging markets. Many of these countries may offer attractive potential returns in various asset

The objective is to identify the potential investments that, in the Investment manager's opinion, are attractive and could generate positive opportunities for investors

A highly gualified and experienced management team actively manages the Fund on the basis of a fundamental valuation approach

Risk factors

Capital at Risk: all financial investments involve an element of risk. Therefore, the value of the investment and the income from it will vary and the initial investment amount cannot be guaranteed.

Credit Risk / Structured Products: Should the counterparty to a structured note default, the value of those structured notes may be nil. Currency Risk: the value of investments in assets that are denominated in currencies other than the base currency will be affected by changes in

the relevant exchange rates which may cause a decline. Currency Risk - Non Base Currency Share Class: non-base currency share classes may or may not be hedged to the base currency of the Fund. Changes in exchange rates will have an impact on the value of shares in the Fund which are not denominated in the base currency. Where hedging strategies are employed, they may not be fully effective.

Equity: investments in equities (directly or indirectly via derivatives) may be subject to significant fluctuations in value

Liquidity Risk: some investments can be difficult to sell quickly which may affect the value of the Fund and, in extreme market conditions, its ability to meet redemption requests

Market Risk / Emerging Markets: emerging markets will generally be subject to greater political, market, counterparty and operational risks. Onshore Renminbi Currency Risk: Currency control decisions made by the Chinese government could affect the value of the fund's investments and could cause the fund to defer or suspend redemptions of its shares.

Shanghai-Hong Kong Stock Connect / Shenzhen Connect Risk: The Fund may be investing in China A Shares via the Shanghai - Hong Kong Stock Connect or Shenzhen Connect which may entail additional clearing and settlement, regulatory, operational and counterparty risks. Single Country Risk: investment in companies of a single country may be subject to greater political, social, economic and tax risks and may be

more volatile than investments in more broadly diversified funds. Local tax law may change retrospectively and without notice. Special Country Risk / China: changes in China's political, social or economic policies may significantly affect the value of the Fund's investments. China's tax law is also applied under policies that may change without notice and with retrospective effect. List Not Exhaustive: This list of risk factors is not exhaustive. Please refer to the relevant Fund's Prospectus

Fund performance

-30%

-40%

-50%

Performance in %		Cumulative							Annualised	
	YTD	1M	3M	1Y	3Y	5Y	Since launch	3Y	5Y	Since launch
Fund	7.46	5.64	17.11	-3.34	-35.80	n.a.	-40.67	-13.72	n.a.	-15.23
Benchmark	7.71	7.78	18.49	-3.74	-36.90	n.a.	-39.31	-14.22	n.a.	-14.62
Rolling performance										
Apr - Apr (%)		2019 - 2020		2020 - 2021		2021 - 20	022	2022 - 2023	:	2023 - 2024
Fund			n.a.		n.a.		.71	-17.28		-3.34
Benchmark		n.a.		n.a.		-27	.18	-9.99		-3.74
Performance - % Grov	wth				Fui	nd statistic	cs*			
0%	1			Statistic					Fund	Benchmark
-10% -				Annualised standard deviation (%)					25.24	26.85
			Beta				0.92	n.a.		
-20% -					Cor	relation			0.98	n.a.

Tracking error (%) * Computed over 3 years **Risk free rate is Average EUR 1 Month

Sharpe ratio**

Deposit Rate

-0.64

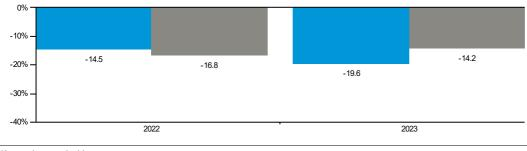
5.49

-0.63

n.a.

Calendar year performance in %

Dec 21



Dec 23

Key to charts and tables:

Fund: GAM China Evolution Equity B EUR Acc Benchmark: MSCI China in EUR Net Total Return

Dec 22

Past performance is not an indicator of future performance and current or future trends. The performance values refer to the net asset value and are calculated without the commission and costs incurred on issue, redemption or swapping (e.g. transaction and custody costs of the investor). The fund does not include the security of capital which is characteristic of a deposit with a bank or building society. The indications are based on figures denominated in EUR. If this currency is different from the currency of the country in which the investor is resident, the return may increase or decrease as a result of currency fluctuations. Indices cannot be purchased directly

Before subscribing, please read the prospectus and the KID/KIID which are available at www.gam.com or from your distributor.

Investments

Risk profile



Fund facts

Fund management company: GAM (Luxembourg) S A Investment management company: GAM International Management Limited, GAM Investment Management (Switzerland) AG Fund managed by: Jian Shi Cortesi Legal structure: SICAV (LU) - Partie I Domicile: Luxembourg Benchmark: MSCI China in EUR Net Total Return IA Sector: China/Greater China Inception date of the fund: 02.12.2013 Inception date of the class: 04.03.2021 Total fund assets: EUR 40.41 m Base currency of the class: EUR Currency hedging: not hedged against base currency Dealing day: Daily Subscriptions (Cut off): Daily (Notice 1 BD 15:00 CET) Redemptions (Cut off): Daily (Notice 1 BD 15:00 CET) Management fee: 1.50% Please see the current fund prospectus for further details on fees and charges Ongoing charge: 1.89%, 31.12.2023 ISIN: LU2305734506 Bloomberg: GAMCEEB LX SEDOL: BKP3JC8 Valoren: 110075906 WKN: A2QPU0 Data sources: RIMES

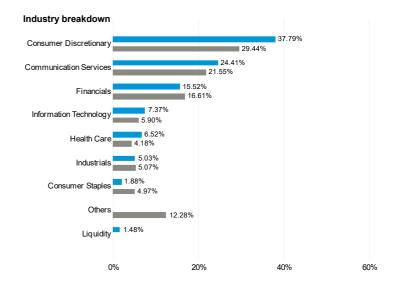
Contact details

GAM (Luxembourg) S.A. Grand-Rue 25 1661 Luxembourg Tel: +352 26 48 44 01

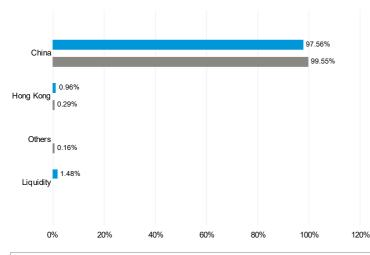
For updates on this fund see www.gam.com. Access may be subject to certain restrictions.

Asset allocation

Top 10 holdings	
Name	% of Fund
Tencent Holdings Ltd	10.30
Alibaba Group Holding Ltd	7.94
PDD Holdings Inc (ADR)	5.81
New Oriental Education & Technology Group Inc	4.18
Trip.com Group Ltd	3.66
PICC Property & Casualty Co Ltd	3.62
Tencent Music Entertainment Group (ADR)	3.49
Meituan	3.41
Industrial & Commercial Bank of China Ltd	3.04
China Merchants Bank Co Ltd	2.75
Total	48.20



Geographic breakdown



Key to charts and tables:

Fund: GAM China Evolution Equity B EUR Acc Benchmark: MSCI China in EUR Net Total Return

Allocations and holdings are subject to change. Geographic breakdown is classified using country of risk. Past performance is not an indicator of future performance and current or future trends.

Glossary

Ongoing charge: the ongoing charge is a measure of the annual expenses incurred by a fund and is expressed as a percentage. It allows an accurate comparison of the costs of funds from different companies to be made.

companies to be made. **Risk rating:** The summary risk indicator is a combination of a market risk measure and credit risk measure. The market risk measure is based on an annualized volatility measure, calculated over the last 5 years of history if available. Where 5 years' performance history is not available the data is supplemented by proxy fund, benchmark data or a simulated historical series as appropriate. This profile is determined using historical data, as such may not be a reliable indication for the future risk profile. The credit risk measure is assessing credit and concentration risk within the portfolio. The indicators are not guaranteed and may shift over time. The lowest category does not mean 'risk free'.

Important legal information

Source: GAM, unless otherwise stated, (Where applicable and, unless otherwise noted, performance is shown net of fees, on a NAV to NAV to basis). GAM has not independently verified the information from other sources and GAM gives no assurance, the perpressed or implied, as to whether such information is accurate, the or complete. This document is not intended for distribution to use by persons or entities with nationality of or with their residence, donicile or registered office in a State or Country in which such distribution, publication, making available or use is contrary to laws or other regulations. The responsibility for the further uses of fund descriptions contained in this document in lies solely with the intermediary. Nothing contained the nerin constitutes investment, legal, tax or other advice, nor is it to be solely relied on in making an investment or other decision. This document to usel the stores of MS control. As a result an investor may not get back the amount invested. Past performance is not indicative of future performance and reference to a security is not a recommendation to buy or sell that security. Allocations and holdings are subject to change. The price of shares may GA product or strategy. Investment fload, the Key Information Document/Key Investor Information Document (KID/KID, BIB or similar) and the current annual reports (the legal documents), as well as a funder funders the subsidiari on a fores in a sub-funds may not be registered of re all as investigate. The select documents, as used and the social discriptions. The legal documents, as well as used in the basis of the current fund prospectus. Shares of the fund have not been registered under the USS Eucer the "Securites Act 1 and the funder securities and the securities Act 1 and the funder securities Act 1 and the funder securities A

GAM Investments

AS, Balasta dambis 1a, LV-1048 Riga or at www.gam.com.LIECHTENSTEIN: The legal documents in English and the KID/KIID in German, can be obtained free of charge from the paying agent Liechtenstein LGT Bank AG, Herrengasse 12, FL-9490 Vaduz or on the internet at www.gam.com.LTTHUANIX: The English version of the prospectus and the Lithuarian version of the KID/KIID can be obtained free of charge, from GAM (Luxenbourg) SA or on the internet at www.gam.com.NETHERLANDS: The English version of the prospectus and the Dutch version of the KID/KIID can be obtained free of charge, from 64M (Luxenbourg) SA or on the internet at www.gam.com.NETHERLANDS: The English version of the prospectus and the Dutch version of the KID/KIID can be obtained free of charge, from the KID/KIID can be obtained free of charge, from the Paying Agent in Spain, AT: 12 Capital Inversiones A.V., SA, Montlabia 9, 28014 Madrid or on the internet at www.gam.com. SWEDEN: The English version of the KID/KIID can be obtained free of charge from the Paying Agent in Spain, AT: 12 Capital Inversiones A.V., SA, Montlabia 9, 28014 Madrid or on the internet at www.gam.com. SWEDEN: The English version of the German, free of charge, from the Paying Agent is State Street Bank International GmbH, Murich, Zurich Branch, Beethovenstrasse 19, CH-8027 Zurich. UNITED KINGDOM: As far as UCITS described herein are recorgined schemes under section 264 of the Financial Services and Markets Act 2000: Copies of the legal documents can be obtained in the fulliding and the feel of schemes. HONG KONG: In Hong Kong, this material is restricted to professional investors (as defined in the Securities and Futures Ordinance (Cap 571) only. JAPAN: In Japan, the disclosed publicly pursuant to the Financial Instruments and Exchange Law (the FIEL). Therefore, one of the State State