GAM Star Worldwide Equity Ordinary USD Acc

Marketing Material - Data as of 31.03.2024 NAV per share USD 4,107.8247



Investment objective and overview

The investment objective of the Fund is to provide capital appreciation. The Fund seeks to achieve this objective primarily through investment in quoted equity securities (e.g. shares) worldwide with up to 20% of net assets invested in Emerging Markets.

The Fund invests in a broadly diversified equity universe and seeks opportunities for returns wherever they exist

The objective is to identify the potential investments that, in the Investment manager's opinion, are attractive and could generate positive

A highly qualified and experienced management team actively manages the Fund on the basis of a fundamental valuation approach.

Risk factors

Capital at Risk: all financial investments involve an element of risk. Therefore, the value of the investment and the income from it will vary and the initial investment amount cannot be guaranteed.

Currency Risk - Non Base Currency Share Class: non-base currency share classes may or may not be hedged to the base currency of the Fund. Changes in exchange rates will have an impact on the value of shares in the Fund which are not denominated in the base currency. Where hedging strategies are employed, they may not be fully effective.

Equity: investments in equities (directly or indirectly via derivatives) may be subject to significant fluctuations in value

Special Country Risk / China: changes in China's political, social or economic policies may significantly affect the value of the Fund's investments. China's tax law is also applied under policies that may change without notice and with retrospective effect.

List Not Exhaustive: This list of risk factors is not exhaustive. Please refer to the relevant Fund's Prospectus

Fund performance

	Cumulative						Annualised		
YTD	1M	3M	1Y	3Y	5Y	Since launch	3Y	5Y	Since launch
9.35	2.03	9.35	41.17	-8.97	18.36	50.22	-3.09	3.43	2.39
8.97	3.24	8.97	25.68	29.92	81.21	253.95	9.13	12.62	7.61
	2019 - 2020		2020 - 2021		2021 - 2022		2022 - 2023	2023 - 2024	
	-13.84		50.91		-12.09		-26.65		41.17
	-6	9.87	54	4.76	10	.60	-6.54		25.68
1				Fu	nd statistic	cs*			
				Sta	itistic			Fund	Benchmark
				/ An	nualised stan	dard daviatio	on (9/.)	00.44	47.00
			M	^/		uaiu ueviaii	511 (70)		17.06
			./ 'W'						n.a.
		~~~	Ν						n.a. 0.35
	~~~~~	~ v v	~~~~		•	%)			n.a.
	9.35	9.35 2.03 8.97 3.24 2019 - 2	9.35 2.03 9.35 8.97 3.24 8.97 2019 - 2020 -13.84 -9.87	YTD 1M 3M 1Y 9.35 2.03 9.35 41.17 8.97 3.24 8.97 25.68 2019 - 2020 2020 - 2 -13.84 50 -9.87 54	9.35 2.03 9.35 41.17 -8.97 8.97 3.24 8.97 25.68 29.92 2019 - 2020 2020 - 2021 -13.84 50.91 -9.87 54.76 Fu Sta	9.35 2.03 9.35 41.17 -8.97 18.36 8.97 3.24 8.97 25.68 29.92 81.21 2019 - 2020 2020 - 2021 2021 - 2021 - 13.84 50.91 - 12 -9.87 54.76 10 Fund statistic Statistic Statistic Annualised stan Beta Correlation Sharpe ratio**	YTD 1M 3M 1Y 3Y 5Y Since launch 9.35 2.03 9.35 41.17 -8.97 18.36 50.22 8.97 3.24 8.97 25.68 29.92 81.21 253.95 2019 - 2020 2020 - 2021 2021 - 2022 -13.84 50.91 -12.09 -9.87 54.76 10.60 Fund statistics* Statistic Annualised standard deviation Beta Correlation Correlation	YTD 1M 3M 1Y 3Y 5Y Since launch 9.35 2.03 9.35 41.17 -8.97 18.36 50.22 -3.09 8.97 3.24 8.97 25.68 29.92 81.21 253.95 9.13 2019 - 2020 2020 - 2021 2021 - 2022 2022 - 2023 -13.84 50.91 -12.09 -26.65 -9.87 54.76 10.60 -6.54 Fund statistics* Statistic Annualised standard deviation (%) Beta Correlation Sharpe ratio**	YTD 1M 3M 1Y 3Y 5Y Since launch 3Y 5Y 9.35 2.03 9.35 41.17 -8.97 18.36 50.22 -3.09 3.43 8.97 3.24 8.97 25.68 29.92 81.21 253.95 9.13 12.62 2019 - 2020 2020 - 2021 2021 - 2022 2022 - 2023 26.65 -9.87 54.76 10.60 -6.54 Fund statistics* Statistic Fund Annualised standard deviation (%) 22.14 Beta 1.12 Correlation 0.87 Sharpe ratio** -0.27

Dec 22

Dec 19

Calendar year performance in %

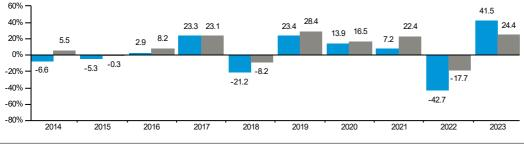
Dec 10

Dec 13

Dec 16

0%

Dec 07



Risk profile



Fund facts

Fund management company: GAM Fund Management Limited Investment management company: GAM International Management Limited
Fund managed by: Kevin Kruczynski Legal structure: PLC (IE)

Domicile: Ireland

Benchmark: MSCI World in USD Gross Total Return

Benchmark 2: Average USD 1 Month Deposit Rate Return

IA Sector: Global

Inception date of the fund: 03.05.1983 Inception date of the class: 03.01.2007 Total fund assets: USD 18.27 m Base currency of the class: USD Currency hedging: not hedged against base

currency
Min investment of the class: USD 10,000

Dealing day: Daily Subscriptions (Cut off): Daily (12:00 GMT) Redemptions (Cut off): Daily (12:00 GMT) Investment manager and sponsor fees: 1.35% Please see the current fund prospectus for further details on fees and charges.

Ongoing charge: 1.99%, 31.12.2023 ISIN: IE00B0HF3974 Bloomberg: GAMWEAC ID SEDOL: B0HF397 Valoren: 2462051 Data sources: RIMES

Contact details

GAM Fund Management Limited Dockline, Mayor Street. IFSC, Dublin, Ireland Freephone: 0800 919 927 (UK only)

Tel: +353 (0) 1 6093927 Fax: +353 (0) 1 6117941

For updates on this fund see www.gam.com. Access may be subject to certain restrictions.

Key to charts and tables:

Fund: GAM Star Worldwide Equity Ordinary USD Acc Benchmark: MSCI World in USD Gross Total Return Benchmark 2: Average USD 1 Month Deposit Rate Return

* Computed over 3 years

Deposit Rate

**Risk free rate is Average USD 1 Month

Past performance is not an indicator of future performance and current or future trends. The performance values refer to the net asset value and are calculated without the commission and costs incurred on issue, redemption or swapping (e.g. transaction and custody costs of the investor). The fund does not include the security of capital which is characteristic of a deposit with a bank or building society. The indications are based on figures denominated in USD. If this currency is different from the currency of the country in which the investor is resident, the return may increase or decrease as a result of currency fluctuations. Indices cannot be purchased directly

Before subscribing, please read the prospectus and the KIID which are available at www.gam.com or from your distributor.

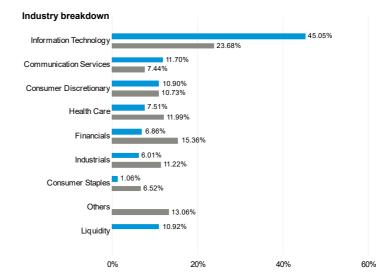
The Fund inception date shown is that of GAM Worldwide



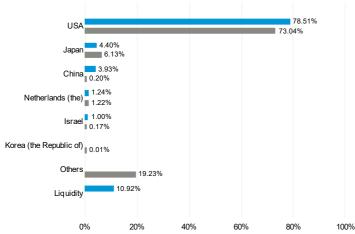


Asset allocation





Geographic breakdown



Key to charts and tables:

Fund: GAM Star Worldwide Equity Ordinary USD Acc Benchmark: MSCI World in USD Gross Total Return

Allocations and holdings are subject to change. Geographic breakdown is classified using country of risk. Past performance is not an indicator of future performance and current or future trends

Glossary

Ongoing charge: the ongoing charge is a measure of the annual expenses incurred by a fund and is expressed as a percentage. It allows an accurate comparison of the costs of funds from different companies to be made.

companies to be made.

Risk rating: The summary risk indicator is a combination of a market risk measure and credit risk measure. The market risk measure is based on an annualized volatility measure, calculated over the last 5 years of history if available. Where 5 years' performance history is not available the data is supplemented by proxy fund, benchmark data or a simulated historical series as appropriate. This profile is determined using historical data, as such may not be a reliable indication for the future risk profile. The credit risk measure is assessing credit and concentration risk within the portfolio. The indicators are not guaranteed and may shift over time. The lowest category does not mean 'risk free'.

Important legal information

Source: GAM, unless otherwise stated. (Where applicable and, unless otherwise noted, performance is shown net of fees, on a NAV to NAV basis). GAM has not independently verified the information from other sources and GAM gives no assurance, expressed or implied, as to whether such information is accurate, true or complete. This document is not intended for distribution to or use by persons or entities with nationality of or with their residence, dornical or registered office in a State or Country in which such distribution, publication, publication, and in a service of the control of the descriptions contained in this document lies solely with the intermediary. Nothing contained herein constitutes investment, legal, tax or other advice, nor is it to be solely relied on in making an investment or other decision. This document lies solely with the intermediary. Nothing contained herein constitutes investment, legal, tax or other advice, nor is it to be solely relied on in making an investment or other decision. This document lies solely with the intermediary. Nothing contained herein constitutes investment, legal, tax or other advice, nor is it to be solely relied on in making an investment of the price will depend on fluctuations in financial rather than the price will depend on fluctuations in financial rather than the price of shares may go down as well as a part of making and the price of shares may go down as well as a part of the price of shares may go down as well as a part of the price of shares may go down as well as a subject to change. This document is an existent of the price of shares and the price o



Exchange AB, Linnégatan 9-11, SE-114 47 Stockholm or on the internet at www.gam.com. UK: As far as UCITS domiciled in Ireland described herein are recognised schemes under section 264 of the Financial Services and Markets Act 2000: Copies of the legal documents can be obtained in English, free of charge, from the Facilities Agent GAM Sterling Management Limited, 8 Finsbury Circus, London EC2M 7GB (authorised and regulated by the FCA) or on the internet at www.gam.com. Investments in the funds are not protected by the Financial Services Compensation Scheme. ITALY: This document shall not be used as advertising material for public distribution or any other kind of public offering of the funds, their sub-funds or share categories. The Prospectus, the Key Investor Information Document - KIID, the annual, the semi-annual reports as well as the subscription form and the Italian distribution partners'list of each subfund are not included in the above mentioned restriction. The English version of the prospectus and the Italian distribution partners'list of each subfund are not included in the above mentioned restriction. The English version of the prospectus and the Italian distribution partners'list of each subfund are not included in the above mentioned restriction. The English version of the prospectus and the Italian distribution partners'list of each subfund are not included in the above mentioned restriction. The English version of the prospectus and the Italian distribution partners'list of each subfund are not included in the above mentioned restriction. The English version of the prospectus and the Italian distribution partners'list of each subfund are not included in the above mentioned restriction. The English version of the prospectus and the Italian distribution of the funds mentioned here in accordance with the applicable laws in the relevant jurisdiction. HONG KONG: In Hong Kong, this material is restricted to professional investors (as defined in the Securities and Investors on jurisdiction. HONG KONG: