MONTHLY REPORT

Unit A FR0010547869 January 2021

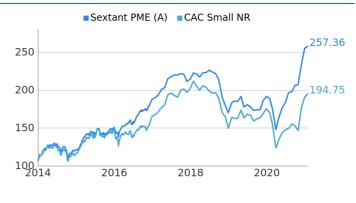
ENTREPRENEURS INVESTIS



Sextant PME is an equity fund in European SMEs/ISEs constructed independently of any reference index, based on selecting individual companies. It is eligible for both the French Equity Savings Plan (Plan d'Epargne en Actions, PEA) and the French Equity Savings Plan for SMEs (Plan d'Epargne en Actions PME, PEA-PME), with at least 75% invested in shares of European Union and European Economic Area SMEs/ISEs.

Performances

| | Sextant PME (A) | CAC Small NR |
|----------|-----------------|--------------|
| 1 month | 1.0% | 2.4% |
| 3 months | 24.4% | 33.1% |
| 6 months | 31.0% | 30.6% |
| 1 year | 36.5% | 14.3% |
| 3 years | 15.6% | -7.9% |
| 5 years | 78.8% | 41.5% |



| | 2011 | 2012 | 2013 | 2014 | 2015 | 2016 | 2017 | 2018 | 2019 | 2020 | 2021 |
|-----------------|--------|------|-------|-------|-------|-------|-------|--------|-------|-------|------|
| Sextant PME (A) | -17.9% | 5.0% | 25.3% | 13.5% | 24.7% | 24.5% | 14.2% | -20.7% | 12.8% | 33.1% | 1.0% |
| CAC Small NR | | | | 8.4% | 28.7% | 11.3% | 22.1% | -26.0% | 17.2% | 8.5% | 2.4% |

Since January 1st 2014, the index of reference is the CAC Small reinvested net dividends index.

Main holdings

| Name | Sector | Country | Net asset % | Contribution to monthly performance |
|------------------------|--------------------------|---------|-------------|-------------------------------------|
| Westwing | Media / Internet | Germany | 5.1% | 58 bps |
| Home24 | Media / Internet | Germany | 4.7% | -25 bps |
| Focus Home Interactive | Entertainment industry | France | 3.8% | -62 bps |
| Bourse Direct | Finance | France | 3.7% | -6 bps |
| Groupe Guillin | Food Industry processing | France | 3.7% | 0 bps |

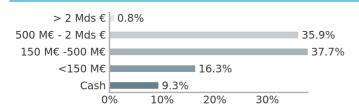
Indicators

Main contributions to performance

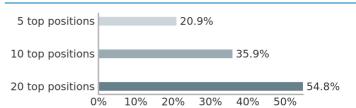
| 3 years volatility | Fund: 17.3% | Name | Contrib. | Name | Contrib. |
|--------------------------|--------------------------------|--------------|----------|----------------|----------|
| | Benchmark a posteriori : 22.3% | Westwing | 58 bps | Focus Home | -62 bps |
| Number of lines | 73 | MBB SE | 31 bps | Home24 | -25 bps |
| Average cap. of equities | 694 M€ | Picanol | 25 bps | Viel & Cie | -24 bps |
| Median cap. of equities | 400 M€ | Mr Bricolage | 23 bps | Iktinos Hellas | -24 bps |
| | | S&T AG | 22 bps | Akwel | -19 bps |



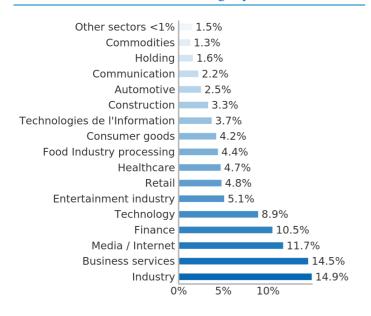
Distribution by capitalisation size



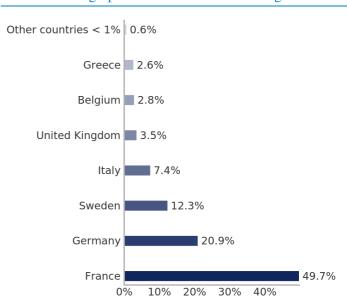
Weight of the main holdings



Distribution of holdings by sector



Geographical distribution of holdings



Main characteristics

| Legal form | UCITS / French mutual fund | | | |
|----------------------------|---------------------------------------|--|--|--|
| Share category | Unit A all subscribers | | | |
| ISIN code | FR0010547869 | | | |
| Bloomberg code | AMIPEAK FP | | | |
| AMF classification | "European Equities" UCITS | | | |
| Benchmark a posteriori | CAC Small NR | | | |
| Unit NAV / Net assets Fund | 257.36 € / 128.52 M€ | | | |
| Share NAV period | Daily based on prices at market close | | | |
| Risk profile | 1 2 3 4 5 6 7 | | | |

Scale from 1 (lowest risk) to 7 (highest risk); category-1 risk does not mean a risk-free investment. This indicator may change over time.

| Launch date | Fund: 17/12/2007 Unit: 01/01/2014 |
|--|---|
| Recommended investment duration | Over 5 years |
| Centralisation - Settlement / Delivery | D at 10 AM / D + 2 |
| Custodian | CACEIS Bank |
| Transfert agent | CACEIS Bank |
| Tax provisions | Eligible for PEA (French personal eq. savings plan) Eligible for PEA-PME (French personal eq. savings plan) |
| Entry charge | 2.00% including tax maximum |
| Exit charge | 1.00% including tax maximum |
| Fixed management fee | 2.20% including tax maximum |
| Performance fee | 15%, including taxes of the common fund's positive performance beyond its performance index per calendar year |

Source: Amiral Gestion at 29/01/2021

Notice

This commercial document aims to present the characteristics of the fund on a simplified basis. For further information, you may refer to the key information document for investors and to the prospectus, which are legal documents available on the management company's internet site or by request to the management company. The performances shown are not a reliable guide to future performance. Performance may vary over time.