Marketing Material - Data as of 31.03.2024

NAV per share USD 356.12

Fund description

Investment objective and overview

The fund aims to achieve long-term capital growth by investing in companies worldwide which own established brands and offer products and services in the luxury goods sector. The fund selects leading luxury companies with excellent brands, high quality products and continuous innovation. The fund manager follows a bottom-up stock selection. The fund is suitable for long-term oriented investors willing to accept higher risk and to have an equity exposure in their portfolios towards luxury goods.

Opportunities

The Fund invests in a broadly diversified equity universe and seeks opportunities for returns wherever they exist.

The Fund gives investors easy access to the emerging markets. Many of these countries may offer attractive potential returns in various asset

The Fund gives access to an actively managed portfolio of equities in the luxury goods industry. The objective is to identify the potential investments that, in the Investment manager's opinion, are attractive and could generate positive opportunities for investors A highly qualified and experienced management team actively manages the Fund on the basis of a fundamental valuation approach

Risk factors

Capital at Risk: all financial investments involve an element of risk. Therefore, the value of the investment and the income from it will vary and the initial investment amount cannot be guaranteed. Currency Risk: the value of investments in assets that are denominated in currencies other than the base currency will be affected by changes in

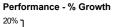
the relevant exchange rates which may cause a decline. Currency Risk - Non Base Currency Share Class: non-base currency share classes may or may not be hedged to the base currency of the Fund.

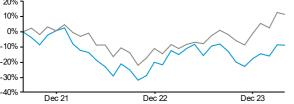
Changes in exchange rates will have an impact on the value of shares in the Fund which are not denominated in the base currency. Where hedging strategies are employed, they may not be fully effective.

strategies are employed, they may not be fully effective. Equity: investments in equities (directly or indirectly via derivatives) may be subject to significant fluctuations in value. Market Risk / Emerging Markets: emerging markets will generally be subject to greater political, market, counterparty and operational risks. Shanghai-Hong Kong Stock Connect / Shenzhen Connect Risk: The Fund may be investing in China A Shares via the Shanghai - Hong Kong Stock Connect or Shenzhen Connect which may entail additional clearing and settlement, regulatory, operational and counterparty risks. Special Country Risk / China: changes in China's political, social or economic policies may significantly affect the value of the Fund's investments. China's tax law is also applied under policies that may change without notice and with retrospective effect. List Not Exhaustive: This list of risk factors is not exhaustive. Please refer to the relevant Fund's Prospectus

Fund performance Performance in % Cumulative Annualised YTD 1M 3N 1Y 3Y 5Y Since 3Y 5Y Since launch launch Fund 256 12 -0.25 2.38 5 17 46.33 7.91 8.17 6.64 6.64 1.70 Benchmark 5.57 -1.06 5.57 21.52 n.a n.a. n.a. n.a. n.a. n.a. Rolling performance

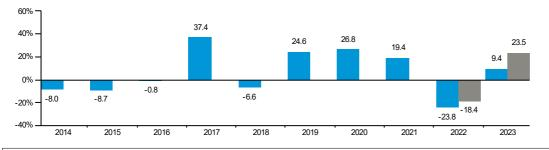
Mar - Mar (%)	2019 - 2020	2020 - 2021	2021 - 2022	2022 - 2023	2023 - 2024
Fund	-14.75	63.22	-0.43	3.16	2.38
Benchmark	n.a.	n.a.	-0.11	-7.44	21.52







Calendar year performance in %



Key to charts and tables:

Fund: GAM Luxury Brands Equity C USD Acc Benchmark: S&P Global Luxury Brand in USD Net Total Return

Past performance is not an indicator of future performance and current or future trends. The performance values refer to the net asset value and are calculated without the commission and costs incurred on issue, redemption or swapping (e.g. transaction and custody costs of the investor). The fund does not include the security of capital which is characteristic of a deposit with a bank or building society. The indications are based on figures denominated in USD. If this currency is different from the currency of the country in which the investor is resident, the return may increase or decrease as a result of currency fluctuations. Indices cannot be purchased directly

Before subscribing, please read the prospectus and the KIID which are available at www.gam.com or from your distributor.

The benchmark index is applicable from 01.07.2021. There is no benchmark index for performance before this date Performance - % Growth: Fund and Benchmark performance is shown from 01.07.2021. Benchmark: Until 1.11.2023 MSCI AC World Net Total Return.

For Professional and Institutional investors only

Investments

Risk profile



Fund facts

Fund management company: GAM (Luxembourg) S A Investment management company: GAM International Management Limited Fund managed by: Niall Gallagher, Flavio Cereda, Chris Legg, Christopher Sellers Legal structure: SICAV (LU) - Partie I Domicile: Luxembourg Benchmark: S&P Global Luxury Brand in USD Net Total Return IA Sector: Global Inception date of the fund: 31.01.2008 Inception date of the class: 31.01.2008 Total fund assets: USD 456.16 m Base currency of the class: USD Currency hedging: not hedged against base currency Min investment of the class: USD 500,000 Dealing day: Daily Subscriptions (Cut off): Daily (15:00 CET) Redemptions (Cut off): Daily (15:00 CET) Management fee: 0.85% Please see the current fund prospectus for further details on fees and charges Ongoing charge: 1.31%, 31.12.2023 ISIN: LU0329430630 Bloomberg: JMSLXDC LX SEDOL: B3CQN52 Valoren: 3506047 WKN: A0NCN2 Data sources: RIMES

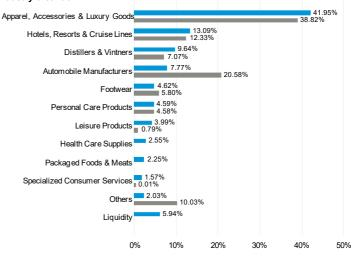
Contact details

GAM (Luxembourg) S.A. Grand-Rue 25 1661 Luxembourg Tel: +352 26 48 44 01

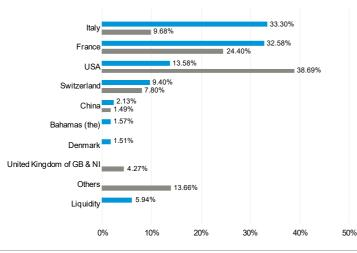
For updates on this fund see www.gam.com. Access may be subject to certain restrictions

Asset allocation

Top 10 holdings		
Name	% of Fund	
Hermes International SCA	8.89	
Ferrari NV	7.77	
LVMH Moet Hennessy Louis Vuitton SE	7.76	
Moncler SpA	5.64	
Brunello Cucinelli SpA	5.41	
Accor SA	4.66	
Marriott International Inc/MD	4.64	
L'Oreal SA	4.59	
PRADA SpA	4.53	
Cie Financiere Richemont SA	4.43	
Total	58.32	



Geographic breakdown



Key to charts and tables:

Fund: GAM Luxury Brands Equity C USD Acc Benchmark: S&P Global Luxury Brand in USD Net Total Return

Allocations and holdings are subject to change. Geographic breakdown is classified using country of risk. Past performance is not an indicator of future performance and current or future trends.

Glossary

Ongoing charge: the ongoing charge is a measure of the annual expenses incurred by a fund and is expressed as a percentage. It allows an accurate comparison of the costs of funds from different companies to be made.

companies to be made. **Risk rating:** The summary risk indicator is a combination of a market risk measure and credit risk measure. The market risk measure is based on an annualized volatility measure, calculated over the last 5 years of history if available. Where 5 years' performance history is not available the data is supplemented by proxy fund, benchmark data or a simulated historical series as appropriate. This profile is determined using historical data, as such may not be a reliable indication for the future risk profile. The credit risk measure is assessing credit and concentration risk within the portfolio. The indicators are not guaranteed and may shift over time. The lowest category does not mean 'risk free'.

Important legal information

Source: GAM, unless otherwise stated, (Where applicable and, unless otherwise noted, performance is shown net of fees, on a NAV to NAV basis). GAM has not independently verified the information from other sources and GAM gives no assurance, expressed or implied, as to whether such information is accurate, true or complet. This material is confidential and intended solely for the use of the person, persons or entities with nationality of or respectively with their residence, domicile or registered office in a State or country in which such distribution, publication, making available or use is not contrary to laws or other regulatons, and may not be reproduced, copied on in making and investment or other decision. This document qualifies as markeling material. The views expressed or implied on in making an investment or other decision. This document qualifies as markeling material. The views expressed or influed investors? How most or bet regulatons, and represent to a security is not a recommendation to buy or sell that security. Allocations and holdings are subject to change. This document is a mere advertisement and not an invitation to invest in any GAM product or strategy. Investments should only be made after a thorough reading of the current prospectus, the collective investment agreement (contractual funds), the advertises included beer of charge from the addresses indicated below. Some of the sub-Lunds hunds nay not be registered or sale in a current specialist. The legal documents are busiceritorius with an isonal to deviate the fund is not registration metrics. This material isonal to the securities at a define the company Act i Savai (BM EV). Accordingly, such shares must not be derives are to the such discussed below the such discussed below to the such discussed below the such discussed below to the discussed below to the such discussed below to the such discuss

Industry breakdown

GAM Investments

Drage, on the internet at www.gam.com.LATVIA: The English version of the prospectus and the Lativian version of the KID can be obtained free of charge from the authorized representative: Swedbank AS, Balasta dambis 1a, LV-1048 Riga or at www.gam.com.LITEMTENN: The legal documents in English version of the prospectus and the Littuarian version of the KID can be obtained free of charge from the authorized representative: Swedbank AB, Konstitucijos pr. 20A, LT - 03502 Vinius or at www.gam.com.LUXEMBOURG: The legal documents in English can be obtained free of charge, from GAM (Luxembourg) SA or on the internet at www.gam.com.ETHERLANDS: The English version of the prospectus and the Duch version of the KID can be obtained free of charge, from the authorized representative: Swedbank AB, Konstitucijos pr. 20A, LT - 03502 Vinius or at www.gam.com.LUXEMBOURG: The legal documents in be obtained free of charge, from the grospectus and the Portugese version of the prospectus and the Norwegian version of the prospectus and the Dick version of the KID can be obtained free of charge, from the PAJing Agent in Spain, ATL 12 Capital Inversiones A.V., S.A., Montalbah 9, 28014 Madrid or on the internet at www.gam.com.SWEDEN: The English version of the prospectus and the Swedish version of the KID can be obtained free of charge, from the SWIS Representative: Carne Global Fund Managers (Schweiz) AG, Beethovenstrasse 48, CH-8002 Zurich orn the internet at www.gam.com. SWEDEN: The English version of the prospectus and the Swedish version of the Asset prospectus and Markets Act 2000: Copies of the legal documents can be obtained free of charge, from the Facilities Agent GAM Setting Management Limited, 8 Finsbury; Circus, London EC2M 7G B (authorised and regulated by the FCA) or on the internet at www.gam.com. Threstent at here and the setting and the face of charge from the adjusted setting and the face of charge for the face of charge for the face of charg