

Polar Capital Funds plc **Healthcare Opportunities Fund**



USD Class R Dist | ISIN: IE00B3NLTK32

This document is an advertisement for marketing purposes. Before subscribing please read the Prospectus and the KID/

NAV per Share

USD Class R Dist US\$73.47

Fund Details

Fund Size US\$1,693.8 m

Base Currency USD

Denominations USD/GBP/EUR

Fund Structure UCITS Domicile Ireland

Launch Date 30 November 2007 Investment Manager Polar Capital LLP

SFDR Classification Article 8

Fund Managers



Gareth Powell Head of Healthcare Gareth has worked on the fund since he joined Polar Capital in 2007 and has 25 years of industry experience.

Fund Profile

Investment Objective

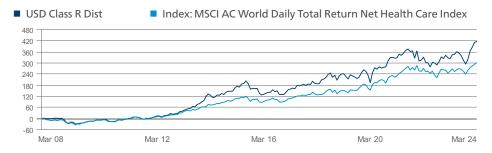
The Fund aims to preserve capital and achieve long-term growth by investing in a globallydiversified portfolio of companies within the healthcare industry.

Key Facts

- Team of seven sector specialists
- The team has 135+ years of combined industry experience
- Typically 40-45 positions
- No benchmark or tracking error constraints
- Fundamentally-driven analysis and stock selection

Share Class Performance

Performance Since Launch (%) 1



								Since Launch		
	1m	3m	YTD	1yr	3yrs	5yrs	10 yrs	Cum.	Ann.	
USD Class R Dist	0.88	11.10	11.10	21.88	20.70	51.08	130.10	415.02	10.55	
Index	2.23	7.05	7.05	12.82	21.75	59.54	133.13	300.83	8.87	

Discrete Annual Performance (%)

12 months to	28.03.24	31.03.23	31.03.22	31.03.21	31.03.20
USD Class R Dist	21.88	-1.82	0.87	45.59	-14.02
Index	12.82	-4.12	12.56	30.21	0.64

Calendar Year Performance (%)

	2023	2022	2021	2020	2019	2018	2017	2016	2015	2014
USD Class R Dist	9.56	-8.85	8.43	18.19	18.29	8.23	23.73	-12.73	6.50	26.12
Index	3.58	-6.14	17.51	14.87	22.67	1.71	20.14	-6.83	6.33	18.13

Performance relates to past returns and is not a reliable indicator of future returns.

Performance for the USD Class R. The class launched on 1 April 2009. Performance data is shown in USD **with income (dividends) reinvested.** Source: Northern Trust International Fund Administration Services (Ireland) Ltd. Benchmark performance shown in USD. Source: Bloomberg.

If this is not your local currency, exchange rate fluctuations may cause performance to increase or decrease when converted into your local currency.

Performance data takes account of fees paid by the fund but does not take account of any commissions or costs you may pay to third parties when subscribing for or redeeming shares or any taxes or securities account charges that you may pay on your investment in the fund. Such charges will reduce the performance of your investment. A 5% subscription fee can be charged at the Investment Managers discretion.

1. Performance is representative of the Retail USD share class which launched on 1 April 2009. Prior to this the performance figure's are representative of the USD share class which launched on 3 December 2007



Portfolio Exposure

As at 28 March 2024

Top 10 Positions (%)

Zealand Pharma A/S	9.2
Swedish Orphan Biovitrum	9.1
UCB	4.8
Sanofi	4.6
Intuitive Surgical	4.1
Avadel Pharmaceuticals	4.0
Cytokinetics	3.8
Argenx	3.8
HCA Healthcare	3.7
McKesson	3.1
Total	50.2

Total Number of Positions

Active Share 93.39%

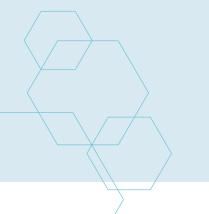
36

Geographic Exposure (%)

United States	36.8
Denmark	9.2
Sweden	9.1
Japan	7.5
Ireland	6.6
India	6.5
France	4.8
Belgium	4.8
Switzerland	3.8
Netherlands	3.8
United Kingdom	2.9
China	2.7
Canada	1.7
Costa Rica	1.6
Cash & Cash Equivalents	-1.8

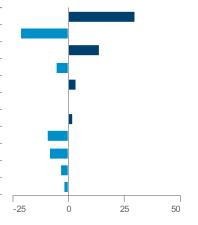
Market Capitalisation Exposure (%)

Large Cap (>US\$10 bn)	33.7
Mid Cap (US\$1 bn - 10 bn)	61.2
Small Cap (<us\$1 bn)<="" td=""><td>6.8</td></us\$1>	6.8
Cash & Cash Equivalents	-18



Sector Exposure - Top Overweights & Underweights Relative to Index (%)

	Fund	Relative
Biotechnology	44.0	30.1
Pharmaceuticals	20.1	-21.4
Healthcare Facilities	15.5	13.9
Healthcare Equipment	10.2	-5.6
Healthcare Distributors	5.7	3.6
Healthcare Supplies	3.5	0.7
Healthcare Technology	2.7	2.2
Life Sciences Tools & Services	0.0	-9.6
Managed Healthcare	0.0	-8.6
Healthcare Services	0.0	-3.5
Cash & Cash Equivalents	-1.8	-1.8



The column headed "Fund" refers to the percentage of the Fund's assets invested in each sector. The column headed "Relative" refers to the extent to which the Fund is overweight or underweight in each sector compared (relative) to the index.

Note: Totals may not sum due to rounding. It should not be assumed that recommendations made in future will be profitable or will equal performance of the securities in this document. A list of all recommendations made within the immediately preceding 12 months is available upon request.

Share Class Information

Share Class	Bloomberg	ISIN	SEDOL	Minimum Investment	OCF†	Perf. Fee ^{††}
USD R Dist	PCHCORU ID	IE00B3NLTK32	B3NLTK3	-	1.61%	10%
GBP R Dist	PCHCORS ID	IE00B3NM2Q33	B3NM2Q3	-	1.61%	10%
EUR R Dist	PCHCORE ID	IE00B3NLSS43	B3NLSS4	-	1.61%	10%
USD I Dist	PCHCOIU ID	IE00B3K93X10	B3K93X1	USD 1m	1.11%	10%
GBP I Dist	PCHCOIS ID	IE00B3NLDF60	B3NLDF6	USD 1m	1.11%	10%
EUR I Dist	PCHCOIE ID	IE00B3K83P04	B3K83P0	USD 1m	1.11%	10%
USD Dist*	PCHSOPPU ID	IE00B28YJN35	B28YJN3	-	1.61%	10%
GBP Dist*	PCHSOPPG ID	IE00B28YJP58	B28YJP5	-	1.61%	10%
EUR Dist*	PCHSOPPE ID	IE00B28YJQ65	B28YJQ6	-	1.61%	10%
EUR I Acc	PCHOIED ID	IE00BF12WY77	BF12WY7	USD 1m	1.11%	10%
EUR I Acc Hdg	POHOIEH ID	IE00BKSBD835	BKSBD83	USD 1m	1.11%	10%
USD R Acc	POHORUA ID	IE00BKSBD942	BKSBD94	-	1.61%	10%

^{*}These share classes are closed to new investors.

[†]Ongoing Charges Figure (OCF) is the latest available, as per the date of this factsheet.

^{††}**Performance Fee** 10% of outperformance of MSCI World Daily TR Net Health Care Index.



Risks

- Capital is at risk and there is no guarantee the Fund will achieve its objective.
 Investors should make sure their attitude towards risk is aligned with the risk profile of the Fund before investing.
- Past performance is not a reliable guide to future performance. The value of investments may go down as well as up and you might get back less than you originally invested as there is no guarantee in place.
- The value of a fund's assets may be affected by uncertainties such as international political developments, market sentiment, economic conditions, changes in government policies, restrictions on foreign investment and
- currency repatriation, currency fluctuations and other developments in the laws and regulations of countries in which investment may be made. Please see the Fund's Prospectus for details of all risks.
- The Fund invests in the shares of companies, and share prices can rise or fall due to several factors affecting global stock markets.
- The Fund uses derivatives which carry the risk of reduced liquidity, substantial loss, and increased volatility in adverse market conditions, such as failure amongst market participants.
- The Fund invests in assets denominated in currencies other than the Fund's base currency. Changes in exchange rates may
- have a negative impact on the Fund's investments. If the share class currency is different from the currency of the country in which you reside, exchange rate fluctuations may affect your returns when converted into your local currency. Hedged share classes may have associated costs which may impact the performance of your investment.
- The Fund invests in a relatively concentrated number of companies and industries based in one sector. This focused strategy can produce high gains but can also lead to significant losses. The Fund may be less diversified than other investment funds.

Glossary

Active Share

Active Share is a measure of the percentage of stock holdings in a fund that differ from the benchmark index.

Alpha

The excess return on an investment in the fund compared to the benchmark.

Annual Fee

A charge made each year to cover the expenses associated with running the fund. Although it is expressed in annual percentage figures it is usually split into 12 monthly amounts and taken from the fund monthly.

Base Currency

The currency in which the net asset value of each portfolio is calculated.

Discrete Annual Performance

Discrete performance is calculated between two fixed specific time and static dates.

Geographic Exposure

The geographical location in which the holdings of the Fund are listed. Exposure represents the relative risk particular to the percentage of investment in that particular geographic location

Hedged Class

A share class which is denominated in a currency other than the base currency of the portfolio. The investment manager employs techniques and instruments to protect against fluctuations between the class and the base currency of the portfolio.

Market Capitalisation Exposure

The percentage of the fund's assets that are invested in companies having market capitalisation of a particular size.

NAV per Share

Is an expression for net asset value that represents a fund's value per share. It is calculated by dividing the total net asset value of the fund or company by the number of shares outstanding.

Ongoing Charges Figure (OCF)

This is a figure representing all annual charges and other payments taken from the fund.

Share Class

Share class is a designation applied to a share in a fund. Different share classes within the same fund will confer different rights on their owners.



Important Information

This is a marketing communication and does not constitute a solicitation or offer to any person to buy or sell any related securities or financial instruments. Any opinions expressed may change. This document does not contain information material to the investment objectives or financial needs of the recipient. This document is not advice on legal, taxation or investment matters. Tax treatment depends on personal circumstances. Investors must rely on their own examination of the fund or seek advice. Investment may be restricted in other countries and as such, any individual who receives this document must make themselves aware of their respective jurisdiction and observe any restrictions.

A decision may be taken at any time to terminate the marketing of the Fund in any EEA Member State in which it is currently marketed. Shareholders in the affected EEA Member State will be given notification of any decision and provided the opportunity to redeem their interests in the Fund, free of any charges or deductions, for at least 30 working days from the date of the notification.

Investment in the Fund is an investment in the shares of the Fund and not in the underlying investments of the Fund. Further information about fund characteristics and any associated risks can be found in the Fund's Key Investor Document or Key Investor Information Document ("KID" or "KIID"), the Prospectus (and relevant Fund Supplement), the Articles of Association and the Annual and Semi-Annual Reports. Please refer to these documents before making any final investment decisions. These documents are available free of charge at Polar Capital Funds plc, Georges Court, 54-62 Townsend Street, Dublin 2, Ireland, via email by contacting Investor-Relations@ polarcapitalfunds.com or at www.polarcapital. co.uk. The KID is available in the languages of all EEA member states in which the Fund is registered for sale; the Prospectus, Annual and Semi-Annual Reports and KIID are available in English.

The Fund promotes, among other characteristics, environmental or social characteristics and is classified as an Article 8 fund under the EU's Sustainable Finance Disclosure Regulation (SFDR). For more information, please see the Prospectus and relevant Fund Supplement.

ESG and sustainability characteristics are further detailed on the investment manager's website: (https://www.polarcapital.co.uk/ESG-and-Sustainability/Responsible-Investing/).

A summary of investor rights associated with investment in the Fund is available online at the above website, or by contacting the above email address. This document is provided and approved by both Polar Capital LLP and Polar Capital (Europe) SAS.

Polar Capital LLP is authorised and regulated by the Financial Conduct Authority ("FCA") in the United Kingdom, and the Securities and Exchange Commission ("SEC") in the United States. Polar Capital LLP's registered address is 16 Palace Street, London, SW1E 5JD, United Kingdom.

Polar Capital (Europe) SAS is authorised and regulated by the Autorité des marchés financiers (AMF) in France. Polar Capital (Europe) SAS's registered address is 18 Rue de Londres, Paris 75009, France.

Polar Capital LLP is a registered Investment Advisor with the SEC. Polar Capital LLP is the investment manager and promoter of Polar Capital Funds plc – an open-ended investment company with variable capital and with segregated liability between its sub-funds – incorporated in Ireland, authorised by the Central Bank of Ireland and recognised by the FCA. Bridge Fund Management Limited acts as management company and is regulated by the Central Bank of Ireland. Registered Address: Percy Exchange, 8/34 Percy Place, Dublin 4, Ireland.

Benchmark The Fund is actively managed and uses the MSCI AC World Daily Total Return Net Health Care Index as a performance target and to calculate the performance fee. The benchmark has been chosen as it is generally considered to be representative of the investment universe in which the Fund invests. The performance of the Fund is likely to differ from the performance of the benchmark as the holdings, weightings and asset allocation will be different. Investors should carefully consider these differences when making comparisons. Further information about the benchmark can be found www.mscibarra.com. The benchmark is provided by an administrator on the European Securities and Markets Authority (ESMA) register of benchmarks which includes details of all authorised, registered, recognised and endorsed EU and third country benchmark administrators together with their national competent authorities.

Third-party Data Some information contained herein has been obtained from third party sources and has not been independently verified by Polar Capital. Neither Polar Capital nor any other party involved in or related to compiling, computing or creating the data makes any express or implied warranties or representations with respect to such data (or the results to be obtained by the use thereof), and all such parties hereby expressly disclaim all warranties of originality, accuracy, completeness, merchantability or fitness for a particular purpose with respect to any data contained herein.

Country Specific Disclaimers When considering an investment into the Fund, you should make yourself aware of the relevant financial, legal and tax implications. Neither Polar Capital LLP nor Polar Capital Funds plc shall be liable for, and accept no liability for, the use or misuse of this document.

Administrator Details

Northern Trust International Fund Administration Services (Ireland) Ltd

Telephone +(353) 1 434 5007 Fax +(353) 1 542 2889

Dealing Daily
Cut-off 15:00 Irish time

The Netherlands This factsheet is for professional client use only in the Netherlands and it is intended that the Fund will only be marketed to professional clients in the Netherlands. Polar Capital Funds plc is authorized to offer shares in the Polar Capital Funds plc - Healthcare Opportunities Fund to investors in the Netherlands on a cross border basis and is registered as such in the register kept by the Dutch Authority for the Financial Markets ("AFM") www. afm.nl.

Spain The Fund is registered in Spain with the Comisión Nacional del Mercado de Valores ("CNMV") under registration number 771.

Switzerland The principal fund documents (the prospectus, KID/KIIDs, memorandum and articles of association, annual report and semi-annual report) of the Fund may be obtained free of charge from the Swiss Representative. The Fund is domiciled in Ireland. The Swiss representative and paying agent is BNP Paribas Securities Services, Paris, succursale de Zurich, Selnaustrasse 16, CH-8002 Zurich, Switzerland.

Austria / Belgium / Denmark (professional only) / Finland / France / Germany / Gibraltar / Ireland / Italy / Luxembourg / Netherlands / Norway / Spain / Sweden / Switzerland and the United Kingdom The Fund is registered for sale to all investors in these countries. Investors should make themselves aware of the relevant financial, legal and tax implications if they choose to invest.

European Representatives

Austria / Germany / France / Luxembourg Facilities Agent

Zeidler Legal Process Outsourcing Limited 19-22 Lower Baggot Street Dublin 2

D02 X658

Ireland

Email: facilities_agent@zeidlerlegalservices.com

Switzerland - Paying Agent and Representative

BNP Paribas Securities Services, Paris, succursale de Zurich.

Selnaustrasse 16, CH-8002 Zurich, Switzerland