

Monthly report

Calculation date: 30/4/2024

Fund Basics

Fund category /

Equity funds / Euro

Currency

Benchmark

MSCI EUROPE GROWTH Net

Return EUR

1.10.2009 **Fund launch** 1.10. - 30.9. Fiscal year Dividend type

Distributing

NAV / Fund volume ISIN code / WKN

382.85 EUR / 198.3 m EUR IE00B3ZLWY60 / A0YAYM

Bloomberg

METEUGB

Investment Policy

The Metzler European Growth Sustainability fund invests selectively in companies whose future sales and earnings growth is deemed to be sustainable and above average due to structural conditions. These companies offer leading market positions and products in end markets with structural growth. High barriers to entry, excellent and experienced management teams, solid balance sheets and cash generation as well as a strong focus on sustainability aspects (ESG - environmental, social and responsible corporate governance) are further quality characteristics. The investment objective of the fund is longterm capital growth.

Awards



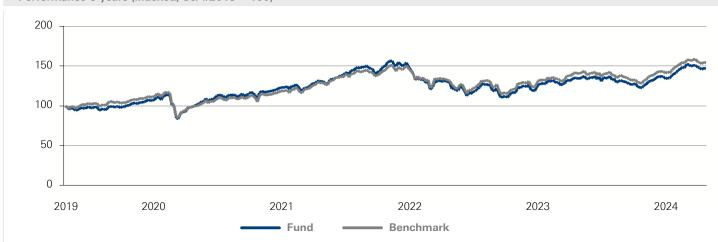








Performance 5 years (indexed, 30/4/2019 = 100)



Benchmark

-2 49

Fund

-2 71

1 month

Performance in %

i illolitil	2.71	2.40
YTD	7.09	7.53
1 year	9.71	9.76
3 years p.a.	4.18	6.41
5 years p.a.	7.96	9.04
10 years p.a.	8.29	8.37
Since fund launch p.a.	9.94	9.67

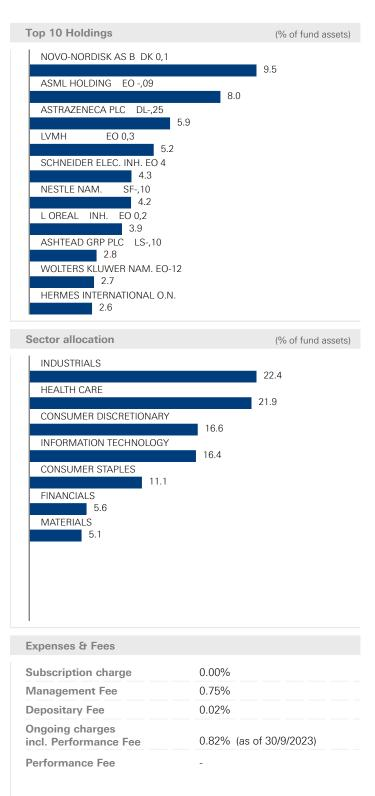
Key figures

	3 years rolling	5 years rolling
Tracking Error	3.42	-
Alpha p.a.	-2.33	-1.22
Beta	1.08	1.04
Sharpe Ratio	0.16	0.45
Information Ratio	-0.60	-0.26
Volatility	17.68	16.44

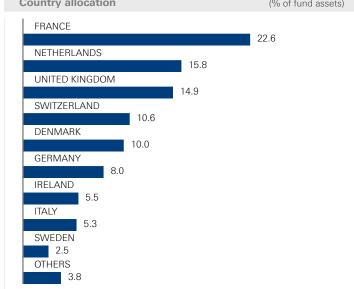


Monthly report

Calculation date: 30/4/2024







Investment Company	Universal-Investment Ireland
Depositary	Brown Brothers Harriman Trustee Services (Ireland) Limited, Dublin
Fund manager	Marco Scherer
Contact Details	Metzler Asset Management GmbH Untermainanlage 1 60329 Frankfurt am Main www.metzler-fonds.com metzler-service@metzler.com



Monthly report Calculation date: 30/4/2024

Fund Manager and Fund Comments



Fund manager: Marco Scherer

The European stock market performed positively in March. It benefited above all from inflows from foreign investors, who were attracted by the low valuation, the prospect of interest rate cuts by the ECB from June and the improving economic data. Europe also seems to have got the energy crisis under control, as natural gas and electricity prices appear to have stabilized at a low level. In addition, geopolitical risks have also receded into the background. For example, freight rates for container ships between Shanghai and Rotterdam fell significantly in March, which means that the crisis in the Red Sea does not appear to be having a major impact on supply chains.

In March, we opened a position in the Swiss private markets asset manager Partners Group. The company is one of the leading providers of private equity, private debt, private infrastructure and private real estate. Due to the easing headwinds in interest rates, private markets are becoming more attractive again, which is why we decided to buy Partners Group. We also added Amplifon to the portfolio. With a market share of over 10%, the company is the world's largest distributor of hearing aids. Amplifon benefits from a strong retail presence, which enables the company to grow significantly faster than the hearing aid market. We also built up a position in Lonza. Lonza is one of the leading manufacturing companies for the pharmaceutical industry with a broad product range and a pioneering role in high-growth new products.

In return, we completely sold our positions in the semiconductor suppliers Aixtron and Soitec. Soitec surprised us with a weak outlook for the next financial year. We also see further downside risks for Aixtron, as uncertainty about future fundamental growth has increased. We also sold our positions in Hugo Boss and Nestlé in order to pursue more attractive opportunities.

The fund benefited from its overweight in healthcare and cyclical consumer goods during the reporting period. The shares of Novo Nordisk, AstraZeneca and EssilorLuxottica all performed very positively. The positioning in Adidas and Sixt Prefs. also contributed positively to the relative performance of the fund.

Negative factors included the selection of individual industrial stocks and the overweight in technology.

As of March 29, 2024

MSCI ESG Rating



MSCI ESG Research LLC's ("MSCI ESG") Fund Metrics and Ratings ("the information") provide environmental, social and governance data with respect to underlying securities within more than 31,000 multi-asset class Mutual Funds and ETFs globally. MSCI ESG is a Registered Investment Adviser under the Investment Advisers Act of 1940. MSCI ESG materials have not been submitted to, nor received approval from, the US SEC or any other regulatory body. None of the Information constitutes an offer to buy or sell, or a promotion or recommendation of, any security, financial instrument or product or trading strategy, nor should it be taken as an indication or guarantee of any future performance, analysis, forecast or prediction. None of the Information can be used to determine which securities to buy or sell or when to buy or sell them. The Information is provided "as is" and the user of the Information assumes the entire risk of any use it may make or permit to be made of the Information.

Representative and Paying Agent for Switzerland

CACEIS Investor Services Bank S.A. Esch-sur-Alzette, Zurich Branch Bleicherweg 7 8027 Zurich Switzerland

Security number 10633849

This is marketing information. Investment in investment funds is subject to market risks. Past performance results are no indication of future results. Especially performance results referring to a period of less than twelve months are no reliable indicator for future results due to the short comparison period. Issuance and redemption commissions are not included in the performance figures. The domicile of the Fund is Ireland. For interested parties, the Statues, the Prospectus, the Key Investor Information Documents (KIIDs) as well as the Annual Report and, if applicable, the Semi-Annual Report may be obtained free of charge from the Swiss Representative and Paying Agent in Switzerland.



Monthly report

Calculation date: 30/4/2024

Disclaimer:

Promotional material published by Metzler Asset Management GmbH

This document published by Metzler Asset Management GmbH [together with its affiliated companies as defined in section 15 et seq. of the German Public Limited Companies Act (Aktiengesetz - "AktG"), jointly referred to hereinafter as "Metzler"] contains information obtained from public sources which Metzler deems to be reliable. However, Metzler cannot guarantee the accuracy or completeness of such information. Metzler reserves the right to make changes to the opinions, projections, estimates and forecasts provided in this document without notice and shall have no obligation to update this document or inform the recipient in any other way if any of the statements contained herein should be altered or prove incorrect, incomplete or misleading.

The information contained in this document is not tailored to the specific investment objectives, financial situations or needs of individual recipients. Before acting on the basis of the information or recommendations contained in this document, the recipient should consider whether the decision is suitable for his or her personal circumstances and, if in doubt, seek the advice of a qualified professional.

Past performance cannot be regarded as an indicator of future performance. It cannot be guaranteed that a portfolio will repeat its past performance in the future. Any gains generated by investments are subject to fluctuations; the price or value of any financial instrument described in this document may rise or fall. Moreover, the actual performance of a portfolio depends on its asset volume as well as on the agreed fee structure and external expenses.

The model calculations contained in this document, if any, are examples showing the possible performance and are based on various assumptions (e.g. regarding earnings and volatility). Actual performance may be higher or lower, depending on market developments.

Metzler cannot guarantee that a portfolio will maintain a certain minimal value or that a specific target return will be achieved. Consequently, none of the capital preservation strategies mentioned in this document, if any, can offer full asset protection.

In particular, it cannot be guaranteed that ESG investments will actually increase returns and/or reduce portfolio risk. Similarly, no civil liability of Metzler can be derived from the goal of "responsible investing" (as defined by the BVI Rules of Conduct). Information on sustainability at Metzler Asset Management can be found here: www.metzler.com/esg-en.

This document is non-binding and does not constitute an offer or any part of an offer to buy or sell financial instruments. Only the sales prospectuses, basic information sheets (PRIIPs) and annual and half-yearly financial statements valid at the time of purchase are binding for purchasing mutual funds. These and other mandatory documents, including the fund's complaint resolution process, are available for download at www.metzler.com/funds and www.universal-investment.com/en/Corporate/Compliance/Ireland/.

In the case of fund products, investors have the right to file a complaint in a model case proceeding as per sec. 606 German Code of Civil Procedure or to initiate an ombudsman proceeding at the German Investment Funds Association (BVI). The German Capital Investor Model Proceedings Act (KapMuG) applies.

It may be decided at any time to terminate the cross-border distribution arrangements. In such circumstances, investors will be informed of this decision and will be provided with the opportunity to redeem their units.

Universal-Investment Ireland Fund Management Limited (UII) in Dublin is responsible for managing Irish UCITS funds. UII did not partake in the preparation of this document and thus takes no responsibility for its content, subject to all applicable law and regulatory requirements.

This document is provided solely for information purposes and may not be modified, copied, reproduced or distributed without Metzler's prior written consent

The following applies in connection with references to indices, ratings or indicators:

Key fund figures and ratings (henceforth referred to as "information") provided by MSCI ESG Research LLC (MSCI ESG) contain environmental, social and governance data pertaining to the underlying securities in more than 31,000 multi-asset class mutual funds and ETFs worldwide. MSCI ESG is a registered investment adviser under the US Investment Advisers Act of 1940. None of the information provided by MSCI ESG has been filled with or approved by the US SEC or any other regulatory authority. It does not constitute an offer to buy or sell or represent a solicitation or recommendation of any security, financial instrument, financial product or trading strategy, nor should it be considered an indication or guarantee of future performance, analysis, forecast or prediction. None of the information provided shall be used to determine which securities to buy or sell or when to buy or sell them. The information is provided "as is" and the user of the information assumes all risk associated with the use of or permission to use said information.