Marketing Material - Data as of 29.02.2024

NAV per share GBP 269.52

Fund description

Investment objective and overview

The fund aims to achieve long-term capital growth by investing in companies worldwide which own established brands and offer products and services in the luxury goods sector. The fund selects leading luxury companies with excellent brands, high quality products and continuous innovation. The fund manager follows a bottom-up stock selection. The fund is suitable for long-term oriented investors willing to accept higher risk and to have an equity exposure in their portfolios towards luxury goods.

Opportunities

The Fund invests in a broadly diversified equity universe and seeks opportunities for returns wherever they exist.

The Fund gives investors easy access to the emerging markets. Many of these countries may offer attractive potential returns in various asset

The Fund gives access to an actively managed portfolio of equities in the luxury goods industry. The objective is to identify the potential investments that, in the Investment manager's opinion, are attractive and could generate positive opportunities for investors A highly qualified and experienced management team actively manages the Fund on the basis of a fundamental valuation approach.

Risk factors

Capital at Risk: all financial investments involve an element of risk. Therefore, the value of the investment and the income from it will vary and the

initial investment amount cannot be guaranteed. Currency Risk: the value of investments in assets that are denominated in currencies other than the base currency will be affected by changes in

the relevant exchange rates which may cause a decline. Currency Risk - Non Base Currency Share Class: non-base currency share classes may or may not be hedged to the base currency of the Fund. Changes in exchange rates will have an impact on the value of shares in the Fund which are not denominated in the base currency. Where hedging strategies are employed, they may not be fully effective.

Strategies are employed, they may not be fully effective. Equity: investments in equities (directly or indirectly via derivatives) may be subject to significant fluctuations in value. Market Risk / Emerging Markets: emerging markets will generally be subject to greater political, market, counterparty and operational risks. Shanghai-Hong Kong Stock Connect / Shenzhen Connect Risk: The Fund may be investing in China A Shares via the Shanghai - Hong Kong Stock Connect or Shenzhen Connect which may entail additional clearing and settlement, regulatory, operational and counterparty risks. Special Country Risk / China: changes in China's political, social or economic policies may significantly affect the value of the Fund's investments. China's tax law is also applied under policies that may change without notice and with retrospective effect. List Not Exhaustive: This list of risk factors is not exhaustive. Please refer to the relevant Fund's Prospectus

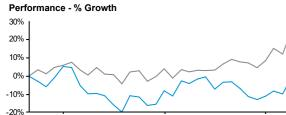
Fund performance Performance in % Cumulative Annualised YTD 1M 3N 1Y 3Y 5Y Since 3Y 5Y Since launch launch Fund 169 52 7.61 9.43 2.93 13.40 52.16 4.27 8.75 8.16 11.04 Benchmark 7.53 10.52 14.19 21.18 n.a. n.a. n.a. n.a. n.a. n.a. Rolling performance

Feb - Feb (%)	2019 - 2020	2020 - 2021	2021 - 2022	2022 - 2023	2023 - 2024	
Fund	1.17	32.63	3.68	6.27	2.93	
Benchmark	n.a.	n.a.	0.67	1.67	21.18	
Performance - % Growth		Fund statistics*				

Dec 23

Statistic

Beta



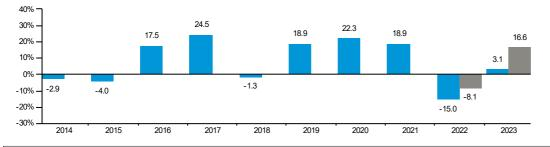
Dec 22

Correlation n.a. Sharpe ratio** 0.11 Tracking error (%) n a * Computed over 3 years **Risk free rate is Average GBP 1 Month Deposit Rate

Annualised standard deviation (%)

Calendar year performance in %

Dec 21



Key to charts and tables:

Fund: GAM Luxury Brands Equity B GBP Acc Benchmark: S&P Global Luxury Brand in GBP Net Total Return

Past performance is not an indicator of future performance and current or future trends. The performance values refer to the net asset value and are calculated without the commission and costs incurred on issue, redemption or swapping (e.g. transaction and custody costs of the investor). The fund does not include the security of capital which is characteristic of a deposit with a bank or building society. The indications are based on figures denominated in GBP. If this currency is different from the currency of the country in which the investor is resident, the return may increase or decrease as a result of currency fluctuations. Indices cannot be purchased directly

Before subscribing, please read the prospectus and the KIID which are available at www.gam.com or from your distributor.

The benchmark index is applicable from 01.07.2021. There is no benchmark index for performance before this date Performance - % Growth: Fund and Benchmark performance is shown from 01.07.2021. Benchmark: Until 1.11.2023 MSCI AC World Net Total Return.

Investments

Risk profile



Fund facts

Fund management company: GAM (Luxembourg) S A Investment management company: GAM International Management Limited Fund managed by: Niall Gallagher, Flavio Cereda, Chris Legg, Christopher Sellers Legal structure: SICAV (LU) - Partie I Domicile: Luxembourg Benchmark: S&P Global Luxury Brand in GBP Net Total Return IA Sector: Global Inception date of the fund: 31.01.2008 Inception date of the class: 11.07.2011 Total fund assets: GBP 364.75 m Base currency of the class: GBP Currency hedging: not hedged against base currency Dealing day: Daily Subscriptions (Cut off): Daily (15:00 CET) Redemptions (Cut off): Daily (15:00 CET) Management fee: 1.60% Please see the current fund prospectus for further details on fees and charges. Ongoing charge: 2.05%, 31.12.2023 ISIN: LU0487283839 Bloomberg: JMSLXGB LX SEDOL: B618FD2 Valoren: 11016347 WKN: A1CTFK Data sources: RIMES

Contact details

GAM (Luxembourg) S.A Grand-Rue 25 1661 Luxembourg Tel: +352 26 48 44 01

Fund Benchmark

n.a.

n.a.

n.a.

n.a.

n.a.

16.88

n.a.

For updates on this fund see www.gam.com. Access may be subject to certain restrictions.

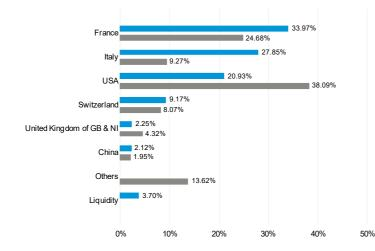
Asset allocation

Top 10 holdings		
Name	% of Fund	
Hermes International SCA	9.77	
Ferrari NV	8.33	
LVMH Moet Hennessy Louis Vuitton SE	7.80	
Brunello Cucinelli SpA	5.29	
Moncler SpA	5.13	
Cie Financiere Richemont SA	5.09	
Accor SA	4.76	
L'Oreal SA	4.59	
Marriott International Inc/MD	4.56	
PRADA SpA	4.01	
Total	59.33	

44 64% Apparel, Accessories & Luxury Goods 39.72% 14.00% Distillers & Vintners 7 14% 12.93% Hotels Resorts & Cruise Lines 11 61% 8.33% Automobile Manufacturers 21.09% Personal Care Products 4.43% 7.81% 4.86% Footwear 6.00% Packaged Foods & Meats 2.23% Leisure Facilities 1.50% Others 10.01% Liquidity 3.70% 40% 60% 0% 20%

Industry breakdown

Geographic breakdown



Key to charts and tables:

Fund: GAM Luxury Brands Equity B GBP Acc Benchmark: S&P Global Luxury Brand in GBP Net Total Return

Allocations and holdings are subject to change. Geographic breakdown is classified using country of risk. Past performance is not an indicator of future performance and current or future trends.

Glossary

Ongoing charge: the ongoing charge is a measure of the annual expenses incurred by a fund and is expressed as a percentage. It allows an accurate comparison of the costs of funds from different companies to be made.

companies to be made. **Risk rating:** The summary risk indicator is a combination of a market risk measure and credit risk measure. The market risk measure is based on an annualized volatility measure, calculated over the last 5 years of history if available. Where 5 years' performance history is not available the data is supplemented by proxy fund, benchmark data or a simulated historical series as appropriate. This profile is determined using historical data, as such may not be a reliable indication for the future risk profile. The credit risk measure is assessing credit and concentration risk within the portfolio. The indicators are not guaranteed and may shift over time. The lowest category does not mean 'risk free'.

Important legal information

Source: GAM, unless otherwise stated, (Where applicable and, unless otherwise noted, performance is shown net of fees, on a NAV to NAV basis). GAM has not independently verified the information from other sources and GAM gives no assurance, zery perseed or implied, as to whether such information is accurate, true or complet. This document is not intended for distribution to use by persons or entities with the intermediary. Nothing contained therein constitutes is investment, legal, tax or other advice, nor is it to be solely relied on in making an investment or other decision. This document in this document is a solel with the intermediary. Nothing contained therein constitutes is investment, legal, tax or other advice, nor is it to be solely relied on in making an and the price will depend on fluctuations in financial markets outside GAM's control. As a result an investor may not get back the amount invested. Past performance is not indicative of future performance and reference to a security is not a recommendation to buy or sell that security. Allocations and holdings are subject to change. The price of shares may go down as well as alter cosulting an independent finance and tax specials. The legal document prospectus, well as after cosulting an independent finance and tax specials. The legal document prospectus, well as after cosulting an independent finance and tax specials. The legal document can be obtained in hard cogny and free of charge from the addresses indicated below. Some of the sub-funds may not be registred on the enter gives the under the securities Act of 1940, as amended (the "Company Act"). Accordingly, such shares may not be offered, sold or distributed in the US hereented and the Securities at and the Securities Act of 1930, as amended (the "Securities Act") and the funds of the such-funds of GAM products are closed to all US investors. This material/presentation mentions one or several sub-funds of GAM products are closed to all US investors. This material/presentation mentions and subsc

GAM Investments

ww.gam.com.LIECHTENSTEIN: The legal documents in English and the KIID in German, can be obtained free of charge from the paying agent Liechtenstein LGT Bank AG, Herrengasse 12, FL-9490 Vaduz or on the internet at www.gam.com.LITHUANIA: The English version of the prospectus and the Lithuanian version of the KIID can be obtained free of charge, from the authorized representative: Swedbank AB, Konstitucijos pr. 20A, LT - 03502 Vinius or at www.gam.com.LUXEMBOURG: The legal documents in English can be obtained free of charge, on the M (Luxembourg) SA or on the internet at www.gam.com.NETHERLANDS: The English version of the prospectus and the Dutch version of the KIID can be obtained free of charge, on the internet at www.gam.com SPAIN: The legal documents can be obtained free of charge, from the Paying Agent in Spain, ATL 12 Capital Inversiones AV., SA., Montablab 9, 28014 Madrid or on the internet at www.gam.com.SWITZERLAND: The legal documents can be obtained in German, free of charge, from the Swiss Representative: Came Global Frued Managers (Schweiz) AG, Beethovenstrasse 48, CH+8002 zurich or on the internet at www.gam.com.SWITZERLAND: The legal documents can be obtained in German, free of charge, from the Swiss Representative: Came Global Frued Managers (Schweiz) AG, Beethovenstrasse 48, CH+8002 zurich or on the internet at www.gam.com.SWITZERLAND: The legal documents can be obtained in German, free of charge, from the Swiss Representative: Came Global Frued Managers (Schweiz) AG, Beethovenstrasse 48, CH+8002 zurich or on the internet at www.gam.com. SWITZERLAND: The legal documents can be obtained free of charge, on the second Schweiz AG (authorised and regulated by the FCA) or on the internet at www.gam.com. Investments in the funds are not prosteed and regulated by the FCA) or on the internet at www.gam.com. Investments in the funds are not prosteed and regulated by the FCA) or on the internet at www.gam.com. Investors (as defined in the Securities and Futures Ordinance (Cap 287)) only. JAPAN: In Japan, the