GAM Asia Focus Equity E USD Acc

Marketing Material - Data as of 31.03.2024 NAV per share USD 142.99



Investment objective and overview

The fund seeks to achieve long-term capital growth by investing in a concentrated portfolio across Asia ex Japan. The fund focuses on sectors and companies that are deemed important to the local economic activity and which tend to be under-represented in stock market indices. The fund is suitable for long-term oriented investors who wish to participate in an active, unconstrained investment strategy.

The Fund invests in a broadly diversified equity universe and seeks opportunities for returns wherever they exist

The Fund gives investors easy access to the emerging markets. Many of these countries may offer attractive potential returns in various asset

The objective is to identify the potential investments that, in the Investment manager's opinion, are attractive and could generate positive opportunities for investors

A highly qualified and experienced management team actively manages the Fund on the basis of a fundamental valuation approach

Capital at Risk: all financial investments involve an element of risk. Therefore, the value of the investment and the income from it will vary and the

initial investment amount cannot be guaranteed.

Credit Risk / Structured Products: Should the counterparty to a structured note default, the value of those structured notes may be nil. Currency Risk: the value of investments in assets that are denominated in currencies other than the base currency will be affected by changes in the relevant exchange rates which may cause a decline.

Currency Risk - Non Base Currency Share Class: non-base currency share classes may or may not be hedged to the base currency of the Fund. Changes in exchange rates will have an impact on the value of shares in the Fund which are not denominated in the base currency. Where hedging

strategies are employed, they may not be fully effective. **Equity:** investments in equities (directly or indirectly via derivatives) may be subject to significant fluctuations in value

Liquidity Risk: some investments can be difficult to sell quickly which may affect the value of the Fund and, in extreme market conditions, its ability

Market Risk / Emerging Markets: emerging markets will generally be subject to greater political, market, counterparty and operational risks. Onshore Renminbi Currency Risk: Currency control decisions made by the Chinese government could affect the value of the fund's investments and could cause the fund to defer or suspend redemptions of its shares.

and could cause the fund to deter or suspend redemptions of its shares.

Shanghai-Hong Kong Stock Connect / Shenzhen Connect Risk: The Fund may be investing in China A Shares via the Shanghai - Hong Kong Stock Connect or Shenzhen Connect which may entail additional clearing and settlement, regulatory, operational and counterparty risks.

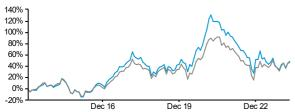
Special Country Risk / China: changes in China's political, social or economic policies may significantly affect the value of the Fund's investments. China's tax law is also applied under policies that may change without notice and with retrospective effect.

List Not Exhaustive: This list of risk factors is not exhaustive. Please refer to the relevant Fund's Prospectus

Fund performance

Performance in %	Cumulative						Annualised			
	YTD	1M	3M	1Y	3Y	5Y	Since launch	3Y	5Y	Since launch
Fund	0.82	1.16	0.82	-5.28	-32.95	4.67	42.99	-12.50	0.92	2.68
Benchmark	2.05	2.22	2.05	3.66	-19.39	9.76	n.a.	-6.95	1.88	n.a.
Rolling performance										
Mar - Mar (%)	2019 - 2020		2020 - 2021		2021 - 2022		2022 - 2023	20	23 - 2024	
Fund		-6.91		67.70		-20.41		-11.06		-5.28
Benchmark		-13	3.44	5	7.31	-14	.64	-8.90		3.66

Performance - % Growth



Fund statistics

Deposit Rate

Statistic	Fund	Benchmark
Annualised standard deviation (%)	19.09	19.06
Beta	0.97	n.a.
Correlation	0.97	n.a.
Sharpe ratio**	-0.85	-0.53
Tracking error (%)	4.60	n.a.
* Computed over 3 years		
**Rick free rate is Average LISD 1 Month		

Risk profile

Lower risk				Higher risk			
Typicall	y lower	rewards		Typically	higher	rewards	
1	2	3	4	5	6	7	
	_						

Fund facts

Fund management company: GAM (Luxembourg)

Investment management company: GAM International Management Limited, GAM Investment Management (Switzerland) AG

Fund managed by: Jian Shi Cortesi Legal structure: SICAV (LU) - Partie I

Domicile: Luxembourg
Benchmark: MSCI AC Asia ex Japan in USD Net

Total Return

IA Sector: Asia Pacific Excluding Japan Inception date of the fund: 30.09.2010 Inception date of the class: 30.09.2010 Total fund assets: USD 86.78 m Base currency of the class: USD Currency hedging: not hedged against base

currency Dealing day: Daily

Subscriptions (Cut off): Daily (Notice 1 BD 15:00 CET) Redemptions (Cut off): Daily (Notice 1 BD 15:00 CET)

Management fee: 1.40%

Please see the current fund prospectus for further details on fees and charges. Ongoing charge: 2.86%, 31.12.2023 ISIN: LU0529500315

Bloomberg: JBMCIEU LX Valoren: 11573831 WKN: A1C6L2 Data sources: RIMES

Contact details

GAM (Luxembourg) S.A. Grand-Rue 25 1661 Luxembourg Tel: +352 26 48 44 01

For updates on this fund see www.gam.com. Access may be subject to certain restrictions.

Calendar year performance in %



Key to charts and tables:

Fund: GAM Asia Focus Equity E USD Acc Benchmark: MSCI AC Asia ex Japan in USD Net Total Return

Past performance is not an indicator of future performance and current or future trends. The performance values refer to the net asset value and are calculated without the commission and costs incurred on issue, redemption or swapping (e.g. transaction and custody costs of the investor). The fund does not include the security of capital which is characteristic of a deposit with a bank or building society. The indications are based on figures denominated in USD. If this currency is different from the currency of the country in which the investor is resident, the return may increase or decrease as a result of currency fluctuations. Indices cannot be purchased directly

Before subscribing, please read the prospectus and the KIID which are available at www.gam.com or from your distributor.

The benchmark index is applicable from 29.11.2013. There is no benchmark index for performance before this date. As of 29.11.2013 the JB Chindonesia Fund was repositioned as JB Asia Focus Fund, with the investment policy and the investment process being adjusted accordingly. Performance before 29.11.2013 refers to the values of the JB Chindonesia Fund. Change of name: Julius Baer Multistock - Asia Focus Fund, as of 30.06.17 GAM Multistock - Asia Focus Equity

Performance - % Growth: Fund and Benchmark performance is shown from 29.11.2013.

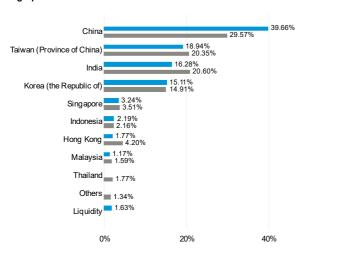


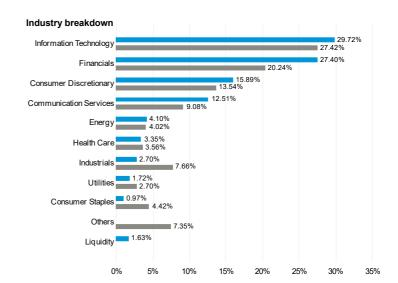
Asset allocation

Top 10 holdings

Name	% of Fund
Taiwan Semiconductor Manufacturing Co Ltd	9.78
Samsung Electronics Co Ltd	5.27
Reliance Industries Ltd (GDR)	4.10
Tencent Holdings Ltd	4.01
Infosys Ltd (ADR)	3.09
Yuanta Financial Holding Co Ltd	2.83
New Oriental Education & Technology Group Inc	2.75
PICC Property & Casualty Co Ltd	2.72
Wipro Ltd (ADR)	2.51
HDFC Bank Ltd (ADR)	2.44
Total	39.50

Geographic breakdown





Key to charts and tables:

Fund: GAM Asia Focus Equity E USD Acc Benchmark: MSCI AC Asia ex Japan in USD Net Total Return

Allocations and holdings are subject to change. Geographic breakdown is classified using country of risk. Past performance is not an indicator of future performance and current or future frends

60%

Glossary

Ongoing charge: the ongoing charge is a measure of the annual expenses incurred by a fund and is expressed as a percentage. It allows an accurate comparison of the costs of funds from different companies to be made.

companies to be made.

Risk rating: The summary risk indicator is a combination of a market risk measure and credit risk measure. The market risk measure is based on an annualized volatility measure, calculated over the last 5 years of history if available. Where 5 years' performance history is not available the data is supplemented by proxy fund, benchmark data or a simulated historical series as appropriate. This profile is determined using historical data, as such may not be a reliable indication for the future risk profile. The credit risk measure is assessing credit and concentration risk within the portfolio. The indicators are not guaranteed and may shift over time. The lowest category does not mean 'risk free'.

Important legal information

Source: GAM, unless otherwise stated. (Where applicable and, unless otherwise noted, performance is shown net of fees, on a NAV to NAV basis). GAM has not independently verified the information from other sources and GAM gives no assurance, expressed or implied, as to whether such information is accurate, true or complete. This document is not intended for distribution to or use by persons or entities with nationality of or with their residence, domicial or registered office in a State or Country in which such distribution, publication, making available or use is contrary to law or other registered from the country of the further use of fund descriptions contained in this document lies solely with the intermediary. Nothing, publication, making available or use is contrary to law or other expensions. This document lies solely with the intermediary Nothing contained herein constitutes investment, legal, tax or other advoc change. The price of shares may go down as well as up and the price will depend on fluctuations in financial markets outside GAM's control. As a result an investor may not get back the amount invested. Past performance is not indicative of future performance and reference to a security is not a recommendation to buy or sell that security. Allocations and holdings are subject to change. This document is a mere advertisement and not an invitation to invest in any GAM product or strategy. Investments should only be made after a thorough reading of the current prospectus, the collective investment agreement (contractual funds), the articles of association/invisement regulations/company agreement (contractual funds), the articles of association/invisement regulations/company agreement (contractual funds), the expression of association/invisement regulations/company agreement (company but any contractual funds), the articles of association/invisement regulations/company agreement (company but any contractual funds), the articles of association/invisement regulations/company agreement (contractual fund



www.gam.com.LIECHTENSTEIN: The legal documents in English and the KIID in German, can be obtained free of charge from the paying agent Liechtenstein LGT Bank AG, Herrengasse 12, FL-9490 Vaduz or on the internet at tww.gam.com.LITHUANIA: The English version of the prospectus and the Lithuanian version of the KIID can be obtained free of charge, from the authorized representative: Swedbank AB, Konstitucijos pr. 20A, LT - 03502 Vilnius or at www.gam.com.LUXEMBOURG: The legal documents in English can be obtained free of charge, from the work of the KIID can be obtained free of charge, on the internet at www.gam.com.NORWAY: The English version of the prospectus and the Portuguses version of the KIID can be obtained, free of charge, on the internet at www.gam.com.SPAIN: The legal documents can be obtained free of charge, on the internet at www.gam.com.SPAIN: The legal documents can be obtained in English respectively for the KIID in Spanish, free of charge, from the Paying Agent in Spain, ATI. 12 Capital Inversiones AV., S.A., Montablah 9, 28014 Madrid or on the internet at www.gam.com.SPAIN: The legal documents can be obtained in English, respectively for the KIID in Spanish, free of charge, from the Paying Agent in Spain, ATI. 12 Capital Inversiones AV., S.A., Montablah 9, 28014 Madrid or on the internet at www.gam.com.SWITZERLAND: The legal documents can be obtained free of charge, from the Swiss Representative: Carne Global Frund Managers (Schweiz) Age Reberovenstrasse 48, CH-8002 Zurich or on the internet at www.gam.com. Paying Agent is State Street Bank International GribH, Munich, Zurich Branch, Beethovenstrasse 19, CH-8027 Zurich UNITED KINGDOM: As far as UCITS described herein are recognised schemes under section 264 of the Financial Services and Markets Act 2000: Copies of the legal documents can be obtained in English, free of charge, from the Facilities Agent GAM Sterling Management Limited, 8 Finsbury Circus, London CEAM 768 (authorised and regulated by the Fica) or on the internet at www.gam.com. Paying