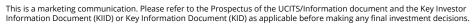
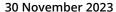
abrdn SICAV I - Latin American Equity Fund



A Acc EUR



Objective

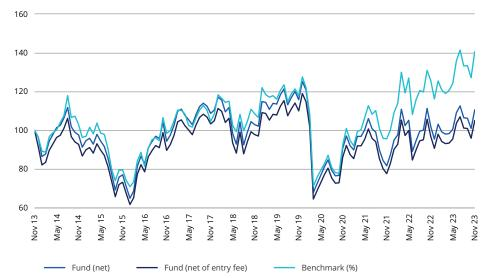
The Fund aims to achieve a combination of growth and income by investing in companies in Latin America.

The Fund aims to outperform the MSCI EM Latin America 10/40 Net Total Return Index (USD) benchmark (before charges).

Portfolio securities

- The Fund invests at least two-thirds in equities and equity related securities of companies based, or carrying out much of their business, in Latin America.

Performance



Cumulative and annualised performance

	1 month	6 months	Year to date	1 year	3 years (p.a.)	5 years (p.a.)	10 years (p.a.)
Fund (net) (%)	9,58	10,03	15,92	8,46	6,84	1,45	1,01
Fund (net of entry fee) (%)	4,10	4,52	10,13	3,04	5,03	0,41	0,49
Benchmark (%)	10,60	13,22	21,02	11,83	15,09	5,33	3,47

Discrete annual returns - year to 30/11

	2023	2022	2021	2020	2019	2018	2017	2016	2015	2014
Fund (net) (%)	8,46	24,90	-9,98	-21,69	12,52	-5,35	15,29	22,51	-21,10	-2,45
Fund (net of entry fee) (%)	3,04	18,66	-14,48	-25,60	6,89	-10,09	9,53	16,38	-25,04	-7,33
Benchmark (%)	11,83	31,59	3,61	-21,66	8,52	3,71	6,32	23,81	-22,74	2,85

Performance Data: Share Class A Acc EUR

Benchmark history: Benchmark – MSCI EM Latin America 10/40 Net Total Return Index (EUR)

Source: Lipper. Basis: Total Return, NAV to NAV, net of annual charges, gross Income reinvested, (EUR).

Costs may increase or decrease as a result of currency and exchange rate fluctuations. This may impact what you might get back. "Fund (Net)" refers to the actual unit price performance of the shareclass shown; "Fund(Gross)" adds back charges such as the annual management charge to present performance on the same basis as the Benchmark / Benchmark / portfolio constraining benchmark. All return data includes investment management fees, operational charges and expenses, and assumes the reinvestment of all distributions. The returns provided do not reflect the initial sales charge and, if included, the performance shown would be lower. Performance and benchmark returns are shown in the currency of the share class which may differ from the base currency of the Fund.

Net of Entry Fee is Fund Net after taking into account the maximum initial charge and costs incurred at fund level. The customer level accruing costs (e.g. custody account fees or brokerage fees) and the front-end load are not taken into account and, if included, the performance shown would be lower.

Past performance does not predict future returns.



Key facts	
Fund manager(s)	Global Emerging Markets Equity Team
Fund launch date	11 March 1994
Share class launch date	13 January 2011
Management company	abrdn Investments Luxembourg S.A.
Fund size	USD 62,2m
Number of holdings	32
Benchmark	MSCI EM Latin America 10/40 Net Total Return Index (EUR)
Entry charge (up to) ¹	5,00%
Annual management charge	1,75%
Ongoing charge figure ²	1,95%
Minimum initial investment	USD 1.000 or currency equivalent
Fund type	SICAV
Valuation point	23:59 (LUX time)
Base currency	USD
Share class currency	EUR
Sedol	B3K88L1
ISIN	LU0396314667
Bloomberg	ALAME2A LX
Citicode	MGY7
Reuters	LP68084247
Valoren	4982895
WKN	A0RE2F
Domicile	Luxembourg

Risk and reward profile

Lower risk	Higher risk 🗼
Typically lower rewards	Typically higher rewards



This indicator reflects the volatility of the fund's share price over the last five years. See the relevant UCITS Key Investor Information Document (KIID) or PRIIP Key Information Document for details.

Key risks

- (a) The value of investments and the income from them can fall and investors may get back less than the amount invested.
- (b) The fund invests in equity and equity related securities. These are sensitive to variations in the stock markets which can be volatile and change substantially in short periods of time.
- (c) The fund invests in emerging market equities and / or bonds. Investing in emerging markets involves a greater risk of loss than investing in more developed markets due to, among other factors, greater political, tax, economic, foreign exchange, liquidity and regulatory risks.

Investor Service + 352 4640 1 0820

www.abrdn.com

Management process

- The Fund is actively managed.
- The benchmark is used as a reference point for portfolio construction and as a basis for setting risk constraints.
- In order to achieve its objective, the Fund will take positions whose weightings diverge from the benchmark or invest in securities which are not included in the benchmark. The investments of the Fund may deviate significantly from the components and their weightings in the benchmark.
- Due to the active nature of the management process, the Fund's performance profile may deviate significantly from that of the benchmark over the longer term.
- abrdn integrate environmental, social and governance (ESG) considerations within the investment process. Details of the Equity ESG Integration Approach are published at www.abrdn.com under "Sustainable Investing".

Top Ten Holdings

Vale SA	8,0
Fomento Economico Mexicano SAB de CV	7,2
Grupo Financiero Banorte SAB de CV	7,0
Itausa SA	6,9
Petroleo Brasileiro SA	5,5
B3 SA - Brasil Bolsa Balcao	4,6
Equatorial Energia SA	4,5
Localiza Rent a Car SA	4,5
Raia Drogasil SA	4,0
Arca Continental SAB de CV	3,9
Assets in top ten holdings	56,1

Sector (%)

Financials	21,5
Consumer Staples	15,9
Materials	14,1
Industrials	13,6
Energy	9,4
Utilities	6,7
Real Estate	4,7
Health Care	3,6
Other	9,5
Cash	1,0 ■

Country (%)

Brazil	64,4
Mexico	29,8
Chile	2,8 ■
Peru	2,0 ■
Cash	1,0 ι

Source : abrdn 30/11/2023

Figures may not always sum to 100 due to rounding.

(d) The use of derivatives carries the risk of reduced liquidity, substantial loss and increased volatility in adverse market conditions, such as a failure amongst market participants. The use of derivatives may result in the fund being leveraged (where market exposure and thus the potential for loss by the fund exceeds the amount it has invested) and in these market conditions the effect of leverage will be to magnify losses.

Risk stats

Alpha [^]	-3,59
Benchmark Volatility (SD) [^]	27,19
Beta [^]	0,97
Fund Volatility (SD) [^]	26,80
Information Ratio [^]	-0,85
R-Squared [^]	0,96
Sharpe Ratio [^]	0,37
Tracking Error [^]	5,27

Source: abrdn. ^ Three year annualised.

Ratings

Morningstar

**

Derivative usage

 Derivatives will only be used for hedging or to provide exposures that could be achieved through investment in the assets in which the Fund is primarily invested. Usage of derivatives is monitored to ensure that the Fund is not exposed to excessive or unintended risks. A summary of investor rights can be found in English on our website - www.abrdn.com/corporate/legal. To help you understand this fund and for a full explanation of risks and the overall risk profile of this fund and the shareclasses within it, please refer to the Key Investor Information Documents available in the local language, and Prospectus available in English, which are available on our website www.abrdn.com. The Prospectus also contains a glossary of key terms used in this document. The Fund Management company may terminate arrangements for marketing the fund under the Cross-border Distribution Directive denotification process.

This Fund concerns the acquisition of units or shares in a fund, and not in a given underlying asset such as a building or shares of a company.

¹These are the maximum charges that we might take out of your money before it is invested. In some cases, the charges may be less and you should speak to your financial advisor about this.

²The Ongoing Charge Figure (OCF) is the overall cost shown as a percentage of the value of the assets of the fund. It is made up of the Annual Management Charge (AMC) of 1.75% and other charges. It does not include any initial charges or the cost of buying and selling stocks for the fund. The Ongoing Charges figure can help you compare the annual operating expenses of different funds. There are other applicable costs. The other operating charges figure (OOC) is the total expenses paid by each share class, against its average net asset value. This includes the annual management charge, the other operating expenses and any synthetic element to incorporate the ongoing charges of any underlying qualifying investments. The OOC can fluctuate as underlying costs change. Where underlying costs have changed, the OOC disclosed in the Fund offering Documents will be updated to reflect current changes.

The fund is a Luxembourg-domiciled UCITS fund, incorporated as a Société Anonyme and organized as a Société d'Investissement à Capital Variable (a "SICAV"). The fund has been authorised for public sale in certain jurisdictions and private placement exemptions may be available in others. It is not intended for distribution or use by any person or entity that is a citizen or resident of or located in any jurisdiction where such distribution, publication or use would be prohibited.

The information contained in this marketing document is intended to be of general interest only and should not be considered as an offer, investment recommendation or solicitation to deal in the shares of any securities or financial instruments. Subscriptions for shares in the fund may only be made on the basis of the latest prospectus, relevant Key Investor Information Document (KIID) or Key Information Document (KIID) as applicable, together with the latest audited annual report (and subsequent unaudited semi-annual report, if published) and in the case of UK investors, the Supplementary Information (SID) for the fund which provides additional information as well as the risks of investing. These may be obtained free of charge from the Fund Management company abrdn Investments Luxembourg S.A. 35a, Avenue J.F. Kennedy, L-1855 Luxembourg, on www.abrdn.com, or the local paying agents detailed below. Prospective investors should read the prospectus carefully before investing.

In Switzerland these documents along with the fund's articles of association can be obtained from the fund's Representative and Paying Agent, BNP Paribas Securities Services, Paris, succursale de Zurich, Selnaustrasse 16, CH 8002 Zürich, Switzerland (Tel. 058 212 63 77).

In Italy these documents can be obtained from the Paying Agent, State Street Bank S.p.A, 10 Via Ferrante Aporti, 20125 Milano.

In France, these documents can be obtained from the Centralising Correspondent Agent: BNP Paribas Securities Services, 3, rue d'Antin, 75002 Paris, France. In Spain, these documents can be obtained from Allfunds Bank S.A., c / Estafeta n°6 (La Moraleja), Plaza de la Fuente Complex -Building 3-28109, Alcobendas -Madrid- Spain. For the purposes of distribution in Spain, has been registered with the Comisión Nacional del Mercado de Valores under the number 107. These documents are also available on www.eifs.lu/abrdn, including; The articles of association; Information on how orders (subscription, repurchase and redemption) can be made and how repurchase and redemption proceeds are paid; Information and access to procedures and arrangements related to investors' rights and complaints handling.

In The United Kingdom, deemed authorised and regulated by the Financial Conduct Authority. Details of the Temporary Permissions Regime, which allows EEA-based firms to operate in the UK for a limited period while seeking full authorisation, are available on the Financial Conduct Authority's website. Under Luxembourg law, there is no compensation scheme available to UK investors in funds managed by such firms, which includes this fund.

Any data contained herein which is attributed to a third party ("Third Party Data") is the property of (a) third party supplier(s) (the "Owner") and is licensed for use by abrdn*. Third Party Data may not be copied or distributed. Third Party Data is provided "as is" and is not warranted to be accurate, complete or timely. To the extent permitted by applicable law, none of the Owner, abrdn* or any other third party (including any third party involved in providing and/or compiling Third Party Data) shall have any liability for Third Party Data or for any use made of Third Party Data. Neither the Owner nor any other third party sponsors, endorses or promotes the fund or product to which Third Party Data relates.

* abrdn means the relevant member of abrdn group, being abrdn plc together with its subsidiaries, subsidiary undertakings and associated companies (whether direct or indirect) from time to time.

The MSCI information may only be used for your internal use, may not be reproduced or redisseminated in any form and may not be used as a basis for or a component of any financial instruments or products or indices. None of the MSCI information is intended to constitute investment advice or a recommendation to make (or refrain from making) any kind of investment decision and may not be relied on as such. Historical data and analysis, should not be taken as an indication or guarantee of any future performance analysis forecast or prediction. The MSCI information is provided on an "as is" basis and the user of this information assumes the entire risk of any use made of this information. MSCI, each of its affiliates and each other person involved in or related to compiling, computing or creating any MSCI information (collectively, the "MSCI" Parties) expressly disclaims all warranties (including without limitation, any warranties of originality, accuracy, completeness, timeliness, non-infringement, merchantability and fitness for a particular purpose) with respect to this information. Without limiting any of the foregoing, in no event shall any MSCI Party have any liability for any direct, indirect, special, incidental, punitive, consequential (including, without limitation, lost profits) or any other damages (www.msci.com).

Morningstar is an independent agency that evaluates the fund based on a qualitative and quantitative analysis and, where appropriate, assigns a five-tier scale with three positive ratings of Gold, Silver, and Bronze, a Neutral rating, and a Negative rating and gold being the best. Refer to Website www.morningstar.com for more information or Contact Financial Services Aberdeen Asset Management.

©2019 Morningstar. All Rights Reserved. The information contained herein: (1) is proprietary to Morningstar and/or its content providers; (2) may not be copied or distributed; and (3) is not warranted to be accurate, complete or timely. Neither Morningstar nor its content providers are responsible for any damages or losses arising from any use of this information. Past performance is no guarantee of future results. For more detailed information about Morningstar's Analyst Rating, including its methodology, please go to: http://corporate.morningstar.com/us/documents/MethodologyDocuments/AnalystRatingforFundsMethodology.

The Morningstar Analyst Rating for Funds is a forward-looking analysis of a fund. Morningstar has identified five key areas crucial to predicting the future success of a fund: People, Parent, Process, Performance, and Price. The pillars are used in determining the Morningstar Analyst Rating for a fund. Morningstar Analyst Ratings are assigned on a five-tier scale running from Gold to Negative. The top three ratings, Gold, Silver, and Bronze, all indicate that our analysts think highly of a fund; the difference between them corresponds to differences in the level of analyst conviction in a fund's ability to outperform its benchmark and peers through time, within the context of the level of risk taken over the long term. Neutral represents funds in which our analysts don't have a strong positive or negative conviction over the long term and Negative represents funds that possess at least one flaw that our analysts believe is likely to significantly hamper future performance over the long term. Long term is defined as a full market cycle or at least five years. Past performance of a security may or may not be sustained in future and is no indication of future performance. For detailed information about the Morningstar Analyst Rating for Funds, please visit http://global.morningstar.com/managerdisclosures

United Kingdom (UK): Issued by abrdn Investments Luxembourg S.A. 35a, Avenue J.F. Kennedy, L-1855 Luxembourg, RCS No.B120637. Authorised in Luxembourg and regulated by CSSF.

Austria, Belgium, Cyprus, Denmark, Finland, France, Germany, Gibraltar, Greece, Iceland, Ireland, Italy, Luxembourg, Malta, Netherlands, Norway, Portugal, Spain, and Sweden: Issued by abrdn Investments Luxembourg S.A. 35a, Avenue J.F. Kennedy, L-1855 Luxembourg, RCS No.B120637. Authorised in Luxembourg and regulated by CSSF.

Switzerland: Issued by abrdn Investments Switzerland AG. Registered in Switzerland (CHE-114.943.983) at Schweizergasse 14, 8001 Zürich.