#### A Acc EUR Hedged Share Class

#### A sub-fund of Lazard Global Investment Funds, a Dublin-based OEIC

#### **Performance Data**

(Annualised Return* in EUR % p.a.)	Periods ended 30 April 2020					12 Months ended 31 December						
	1M	3M	YTD	1Y	3Y	5Y	S.I.	2019	2018	2017	2016	2015
Lazard Emerging Markets Local Debt Fund	3.9	-12.9	-14.2	-7.1	-4.3	-	-3.0	10.1	-10.9	11.8	-	-
JPM GBI EM Global Diversified Index	3.8	-11.2	-12.6	-5.5	-2.8	-	-1.8	9.9	-9.2	12.9	-	-

Source: Morningstar, NAV to NAV Price, Net Income Reinvested, Net of Fees. Past performance is not a reliable indicator of future results. \*Performance data for periods less than 1 year is illustrated on a cumulative growth basis. UK investors may be liable to taxation on the income from the fund, depending upon their personal circumstances. The effect of taxation would have been to reduce the returns stated. S.I. - since inception 03/08/2016.



## €100 Invested Since Inception

Source: Morningstar, Cumulative Growth, NAV to NAV Price, Net of fees, Net Income Reinvested to 30 April 2020 in EUR.

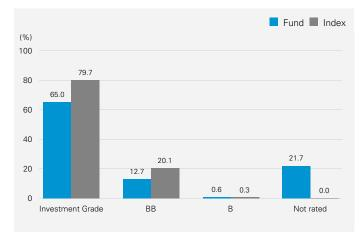
# **Fund Information**

Fund Objective <sup>†</sup>	To maximise total return from income and capital	Share Class					
	growth.	Minimum Invest	\$0.25m				
Benchmark	JPM GBI EM Global Diversified Index	NAV			€89.11		
Fund Managers	Denise Simon, Arif Joshi + Team		0.000/				
Fund Launch Date 01/11/2010		Initial Charge	3.00%				
Share Class Launch Date 03/08/2016		Annual Manage	0.75%				
5 I.O.		Identification Codes					
Fund Size	€1,039.69m	Туре	ISIN	Sedol	Bloomberg		
Base Fund Curren	cy USD	туре	1311	Seudi	bioomberg		
		Accumulation	IE00B40YY418	B40YY41	LZEMLEH ID		

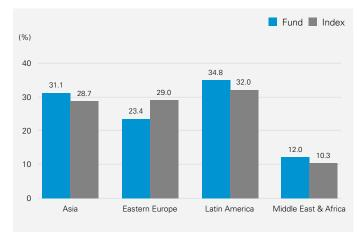
There is no assurance that the Lazard Emerging Markets Local Debt Fund's objectives or performance targets will be achieved.



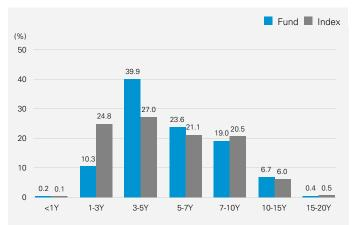
### Quality Distribution (%)



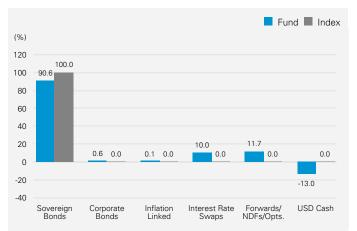
## Regional Distribution (%)



## Duration Distribution (%)



#### Sector Distribution (%)



# **Contact Details**

LAZARD FUND MANAGERS IRELAND LIMITED SUCURSAL EN ESPAÑA Paseo de la Castellana 140, Piso 10°, Letra E, 28046 Madrid

#### Support Desk

#### Website

Telephone: + 34 91 419 77 61 Email: contact.es@lazard.com www.lazardassetmanagement.com

# Important Information

All data contained herein are sourced by Lazard Asset Management or affiliates unless otherwise noted. This is a financial promotion and is not intended to constitute investment advice. The Lazard Emerging Markets Local Debt Fund is a sub-fund is corporated with limited liability and is authorised and regulated as UCITS by the Central Bank of Ireland. Lazard Global Investment Funds plc, an open-ended investment company with variable capital structured as an umbrella fund with sequence tailability between sub-funds incorporated with limited liability and is authorised and regulated as UCITS by the Central Bank of Ireland regulates all other aspects of the Fund's operations. Subscriptions may only be based on the current prospectus. There will be no right to cancel any agreement under the FCA cancellation rules. Compensation under the Financial Services Compensation Scheme will not be available. Copies of the full Prospectus, the relevant Key Investor Information Document (KIID) and the most recent Report and Accounts are available in English, and other languages where appropriate, on request from the address below or at www.lazardassemanagement.com. Investors and potential investors hould read and note the risk warnings in the prospectus. There can be no assurace that the Fund's objectives or performance target will be achieved. Any views expressed herein are subject to change. The Fund may invest a significant amount of NAV in deposits corrun. Past performance is not a reliable indicator of future results. The value of investments and the income from them can fall as well as rise and your may not get back the amount you invested. The portfolio may be affected by changes in the exchange markets can face significant political, economic or structural challenges. The portfolio may experience delays in buying, selling and claiming ownership of investments and there is an increased firsk that the portfolio recovery. Investment in high yield scurites involves a bigh degree of risk to both capital and income. The Fund