Amiral Gestion

ENTREPRENEURS INVESTIS

MONTHLY REPORT

Unit I FR0011050889 January 2021

SEXTANT EUROPE



Sextant Europe is a fund that invests in shares of large-cap European companies. It is constructed independently of any reference index, based on a selection of companies with a market capitalization strictly above 500 million Euros. It is eligible for the French Equity Savings Plan (Plan d'Epargne Actions, PEA) with at least 75% invested in European Union and European Economic Area equities.

				Perform	nances					
	Sextant Europe (I)	DJ	Stoxx 600	NR		Sextant	Europe (I) 🔳	DJ Stoxx 600) NR	
1 month	-0.6%		-0.7%		100000					94978.02
3 months	29.7%		15.9%		90000			M		92775.78
6 months	25.7%		11.8%				an.	m	M = M = M	
1 year	3.5%		-1.6%		80000					
3 years	-4.7%		8.3%		70000		day .	V		
5 years	14.4%		32.3%		60000	N	ŗ			
					50000					
					40000	W*				
						2012 2	2014 2016	5 2018	2020	
	2012	2013	2014	2015	2016	2017	2018	2019	2020	2021
Sextant Europe	(I) 29.0%	24.6%	5.6%	21.1%	-1.9%	11.0%	-22.1%	24.5%	2.4%	-0.6%
DJ Stoxx 600 N	IR 18.2%	20.8%	7.2%	9.6%	1.7%	10.6%	-10.8%	26.8%	-2.0%	-0.7%

Main holdings

Name	Sector	Country	Net asset %	Contribution to monthly performance
Home24	Media / Internet	Germany	8.0%	-3 bps
Ceconomy	Retail	Germany	8.0%	-53 bps
SAF-Holland SA	Industry	Germany	6.7%	3 bps
S&T AG	Business services	Germany	5.8%	58 bps
HelloFresh	Retail	Germany	5.3%	50 bps

Indicators

3 years volatility	Fund : 21.7% Benchmark a posteriori : 20.4%
Number of lines	42
Average cap. of equities	7 220 M€
Median cap. of equities	1 173 M€

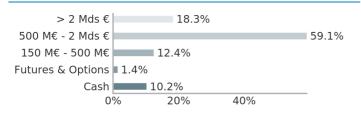
Main contributions to performance

Name	Contrib.	Name	Contrib.
S&T AG	58 bps	Unibail	-67 bps
Funding Circle	52 bps	Ceconomy	-53 bps
Westwing	51 bps	Tod's	-26 bps
HelloFresh	50 bps	SMCP	-20 bps
Danieli - Pref	24 bps	HYVE group	-19 bps

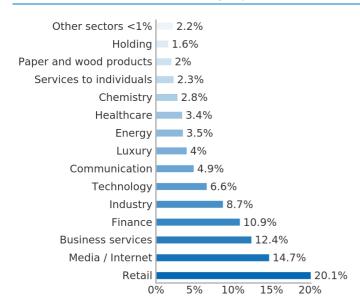
MONTHLY REPORT

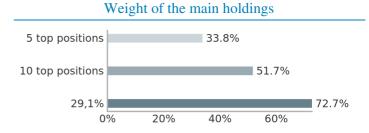
SEXTANT EUROPE

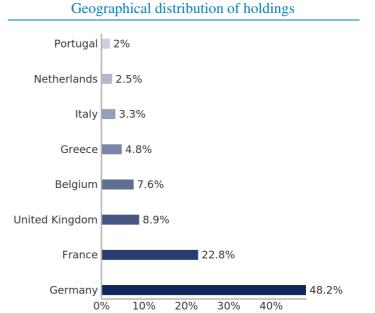




Distribution of holdings by sector







Main characteristics

Legal form	UCITS / French mutual fund
Share category	Unit I institutional investors
ISIN code	FR0011050889
Bloomberg code	AGSEURI FP
AMF classification	"European Union Equities" UCITS
Benchmark a posteriori	DJ Stoxx 600 NR
Unit NAV / Net assets Fund	92 775.78 € / 19.46 M€
Share NAV period	Daily based on prices at market close
Risk profile	1 2 3 4 5 6 7

Scale from 1 (lowest risk) to 7 (highest risk); category-1 risk does not mean a risk-free investment. This indicator may change over time.

Launch date	Fund : 29/06/2011 Unit : 29/06/2011
Recommended investment duration	Over 5 years
Centralisation - Settlement / Delivery	D at 10 AM / D + 2
Custodian	CACEIS Bank
Transfert agent	CACEIS Bank
Tax provisions	Eligible PEA (French personal eq. savings plan)
Entry charge	5.00% including tax maximum
	J. J
Exit charge	0.00% including tax maximum
Exit charge Fixed management fee	0

Source: Amiral Gestion at 29/01/2021

Notice

This commercial document aims to present the characteristics of the fund on a simplified basis. For further information, you may refer to the key information document for investors and to the prospectus, which are legal documents available on the management company's internet site or by request to the management company. The performances shown are not a reliable guide to future performance. Performance may vary over time.

Amiral Gestion - 103 rue de Grenelle - 75007 Paris - T. +33 (0)1 47 20 78 18 - F. +33 (0)1 40 74 35 64 - www.amiralgestion.com Asset management company authorised by the Financial Markets Authority under the number GP-04000038 / Insurance broker company registered with ORIAS under the number 12065490 / Simplified joint-stock company with capital of €629 983 - RCS Paris 445 224 090 - VAT: FR 33 445 224 090