GAM Star Fund p.l.c. GAM Sustainable Emerging Equity Ordinary EUR Acc

Marketing Material - Data as of 31.12.2023

NAV per share EUR 21.0176

Fund description

Investment objective and overview

The investment objective of the Fund is to achieve capital appreciation. The Fund seeks to achieve this objective through investing primarily in equities (e.g. shares) of companies listed on or dealt in Recognised Markets in Emerging Markets or which are listed on or dealt in Recognised Markets outside of the Emerging Markets but which generate the bulk of their earnings in Emerging Markets.

Opportunities

The Fund invests in a broadly diversified equity universe and seeks opportunities for returns wherever they exist. The Fund gives investors easy access to the emerging markets. Many of these countries may offer attractive potential returns in various asset

classes The objective is to identify the potential investments that, in the Investment manager's opinion, are attractive and could generate positive

opportunities for investors A highly qualified and experienced management team actively manages the Fund on the basis of a fundamental valuation approach

Risk factors

Capital at Risk: all financial investments involve an element of risk. Therefore, the value of the investment and the income from it will vary and the Counterparty / Derivatives Risk: if a counterparty to a financial derivative contract were to default, the value of the contract, the cost to replace it

and any cash or securities held by the counterparty to facilitate it, may be lost. Currency Risk: the value of investments in assets that are denominated in currencies other than the base currency will be affected by changes in

the relevant exchange rates which may cause a decline. Equity: investments in equities (directly or indirectly via derivatives) may be subject to significant fluctuations in value.

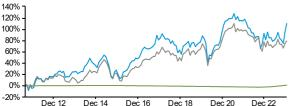
Market Risk / Emerging Markets: emerging markets will generally be subject to greater political, market, counterparty and operational risks. Single Country Risk: investment in companies of a single country may be subject to greater political, social, economic and tax risks and may be more volatile than investments in more broadly diversified funds. Local tax law may change retrospectively and without notice. Special Country Risk / China: changes in China's political, social or economic policies may significantly affect the value of the Fund's investments. China's tax law is also applied under policies that may change without notice and with retrospective effect.

List Not Exhaustive: This list of risk factors is not exhaustive. Please refer to the relevant Fund's Prospectus

Fund performance

i una periormanee											
Performance in %	Cumulative								Annualised		
	YTD	1M	3M	1Y	3Y	5Y	Since launch	3Y	5Y	Since launch	
Fund	15.66	7.89	15.96	15.66	1.55	34.35	110.18	0.51	6.09	6.17	
Benchmark	6.11	2.63	3.38	6.11	-5.26	24.01	79.38	-1.79	4.40	4.83	
Rolling performance											
Dec - Dec (%)		2018 - 2019		2019 - 2020		2020 - 2021		2021 - 2022	2022 - 2023		
Fund		20.56		9.73		5.20		-16.54	15.66		
Benchmark		20.60		8.54		4.86		-14.85	6.11		

Performance - % Growth





Fund Benchmark

Deposit Rate

Fund statistics'

Statistic

Calendar year performance in %



Key to charts and tables:

Fund: GAM Sustainable Emerging Equity Ordinary EUR Acc Benchmark: MSCI EM (Emerging Markets) in EUR Net Total Return Benchmark 2: Average EUR 1 Month Deposit Rate Return

Past performance is not an indicator of future performance and current or future trends. The performance values refer to the net asset value and are calculated without the commission and costs incurred on issue, redemption or swapping (e.g. transaction and custody costs of the investor). The fund does not include the security of capital which is characteristic of a deposit with a bank or building society. The indications are based on figures denominated in EUR. If this currency is different from the currency of the country in which the investor is resident, the return may increase or decrease as a result of currency fluctuations. Indices cannot be purchased directly.

Before subscribing, please read the prospectus and the KIID which are available at www.gam.com or from your distributor.

Investments

Risk profile Lower risk



Fund facts

Fund management company: GAM Fund Management Limited Investment management company: GAM International Management Limited, GAM Hong Kong Limited Fund managed by: Tim Love, Joaquim Nogueira Legal structure: PLC (IE) Domicile: Ireland Benchmark: MSCI EM (Emerging Markets) in EUR Net Total Return Benchmark 2: Average EUR 1 Month Deposit Rate Return IA Sector: Global Emerging Markets Inception date of the fund: 25.07.2011 Inception date of the class: 08.08.2011 Total fund assets: EUR 19.46 m Base currency of the class: EUR Currency hedging: not hedged against base currency Min investment of the class: EUR 10,000 Dealing day: Daily Subscriptions (Cut off): Daily (Notice 1 BD 12:00 GMT Standard Time) Redemptions (Cut off): Daily (Notice 1 BD 12:00 GMT Standard Time) Investment manager and sponsor fees: 1.60% Please see the current fund prospectus for further details on fees and charges. Ongoing charge: 1.84%, 30.06.2023 ISIN: IE00B5VSGF43 Bloomberg: GSNSEME ID SEDOL: B5VSGF4 Valoren: 12309313 WKN: A1JDP3 Data sources: RIMES

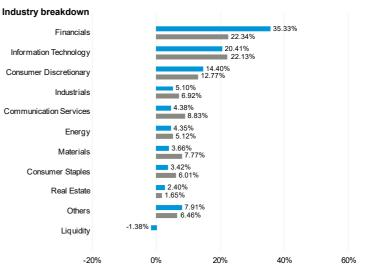
Contact details

GAM Fund Management Limited Dockline, Mayor Street, IFSC, Dublin, Ireland Freephone: 0800 919 927 (UK only) Tel: +353 (0) 1 6093927 Fax: +353 (0) 1 6117941

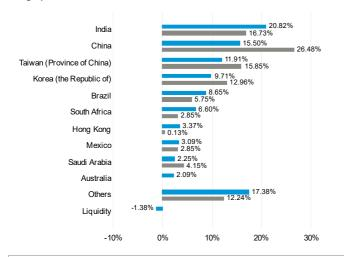
For updates on this fund see www.gam.com. Access may be subject to certain restrictions.

Asset allocation

Top 10 holdings		
Name	% of Fund	
Indian Renewable Energy Development Agency Ltd	8.88	
Taiwan Semiconductor Manufacturing Co Ltd	6.31	
Samsung Electronics Co Ltd (PFD)	5.15	
MSCI Emerging Markets FUT MAR24	4.04	
Naspers Ltd	3.73	
Reliance Industries Ltd	2.32	
Hong Kong Exchanges & Clearing Ltd	2.16	
HDFC Bank Ltd	2.16	
Alibaba Group Holding Ltd	2.02	
Banco do Brasil SA	1.97	
Total	38.74	



Geographic breakdown



Key to charts and tables:

Fund: GAM Sustainable Emerging Equity Ordinary EUR Acc Benchmark: MSCI EM (Emerging Markets) in EUR Net Total Return

Allocations and holdings are subject to change. Geographic breakdown is classified using country of risk. Past performance is not an indicator of future performance and current or future trends.

40%

Glossary

Ongoing charge: the ongoing charge is a measure of the annual expenses incurred by a fund and is expressed as a percentage. It allows an accurate comparison of the costs of funds from different companies to be made.

Risk rating: The summary risk indicator is a combination of a market risk measure and credit risk measure. The market risk measure is based on an annualized volatility measure , calculated over the last 5 years of history if available. Where 5 years' performance history is not available the data is supplemented by proxy fund, benchmark data or a simulated historical series as appropriate. This profile is determined using historical data, as such may not be a reliable indication for the future risk profile. The credit risk measure is assessing credit and concentration risk within the portfolio. The indicators are not guaranteed and may shift over time. The lowest category does not mean 'risk free'.

Important legal information

Sources: GAM, unless otherwise stated, (Where applicable and, unless otherwise noted, performance is shown net of fees, on a NAV to NAV basis), GAM has not independently verified the information form other sources and GAM gives no assurance, expressed or implied, as to whether such information is accurate, true or complete. This document is not intended for distribution to or use by persons or entering the solely with the intermediary. Nothing contained herein constitutes investment, legal, tax or other advice, nor is it to be solely relied on in making as well as up and the price will depend on functiants outside GAM's control. As a result an investor may not get back the amount invested. Past performance is not advertisement and not an invitation to invest in mices in any GAM product or strategy. Investment, should only be made after a thorough reading of the current prospectus, the collective investment agreement (contractual funds), the articles of association/investment regulations/company agreement (corporate funds), the Key Investor Information Document (TKID^{*}, "BIB" or similar) and the current annual and sessi of the current fund prospectus. Shares of the fund have not been registered under the US Securities Act of 1933, as amended (the "Securities Act) and the funds) were adverted under the US Securities Act of 1933, as amended (the "Securities Act) and the funds of Marger or units is a UCTS Fund in accordance with the Directive 2009/65/EC. Management (SMIT) contained for advertise is a strated or divertise Act of 1933, as amended (the "Securities Act) and the funds) and and the securities at the sole of the size or to US persons unless an exemption from registration under the Securities Act and the Company Act or 1940, as amended (the "Company Act"). Accordingly, such shares may not be effect, sold or distributed in the United States or to US persons unless an exemption from registration under the Securities Act and the Company Act or 1940. Advertise Advertise advertise advertise advertis advertise

GAM Investments

Exchange AB, Linnégatan 9-11, SE-114 47 Stockholm or on the internet at www.gam.com. UK: As far as UCITS domiciled in Ireland described herein are recognised schemes under section 264 of the Financial Services and Markets Act 2000: Copies of the legal documents can be obtained in English, free of charge, from the Facilities Agent GAM Sterling Management Limited, 8 Finsbury Circus, London EC2M 7GB (authorised and regulated by the FCA) or on the internet at www.gam.com. Investments in the funds are not protected by the Financial Services Compensation Scheme. ITALY: This document is destined exclusively for internal use by intermediaries appointed by GAM and/or institutional or qualified investors and shall not be passed on to third parties. Particularly, this document shall not be used as advertising material for public distribution or any other kind of public offering of the funds, their sub-funds or share categories. The Prospectus, the Key Investor Information Document - KIID, the annual, the semi-annual reports as well as the subscription form and the Italian distribution partners'list of each subfund are not included in the above mentioned restriction. The English version of the prospectus and the Italian version of the KIDC can be obtained, free of charge, on the internet at www.gam.com. ASIA PACIFIC: In other countries in Asia Pacific, this material should only be distributed in accordance with the applicable laws in the relevant jurisdiction. HONG KONG: In Hong Kong, this material is restricted to professional investors (as defined in the Securities and Futures Ordinance (Cap 571)) only. JAPAN: In Japan, the funds evolution to professional, institutional and/or qualified investors only. Any person in receipt of this material is not allowed to distribute in Japan nor communicate to residents in Japan about the funds mentioned herein. SINGAPORE: In Singapore, this material is limited to institutional investors (as defined in the Securities and Futures Act (Cap.289)) ('SFA') only and does not constitute to a