GAM Sustainable Emerging Equity Ordinary GBP Acc

Marketing Material - Data as of 31.03.2024 NAV per share GBP 25.6000



Investment objective and overview

The investment objective of the Fund is to achieve capital appreciation. The Fund seeks to achieve this objective through investing primarily in equities (e.g. shares) of companies listed on or dealt in Recognised Markets in Emerging Markets or which are listed on or dealt in Recognised Markets outside of the Emerging Markets but which generate the bulk of their earnings in Emerging Markets.

The Fund invests in a broadly diversified equity universe and seeks opportunities for returns wherever they exist.

The Fund gives investors easy access to the emerging markets. Many of these countries may offer attractive potential returns in various asset

The objective is to identify the potential investments that, in the Investment manager's opinion, are attractive and could generate positive

A highly qualified and experienced management team actively manages the Fund on the basis of a fundamental valuation approach

Capital at Risk: all financial investments involve an element of risk. Therefore, the value of the investment and the income from it will vary and the

initial investment amount cannot be guaranteed.

Counterparty / Derivatives Risk: if a counterparty to a financial derivative contract were to default, the value of the contract, the cost to replace it

and any cash or securities held by the counterparty to facilitate it, may be lost.

Currency Risk: the value of investments in assets that are denominated in currencies other than the base currency will be affected by changes in the relevant exchange rates which may cause a decline. **Equity:** investments in equities (directly or indirectly via derivatives) may be subject to significant fluctuations in value

Market Risk / Emerging Markets: emerging markets will generally be subject to greater political, market, counterparty and operational risks.

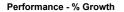
Single Country Risk: investment in companies of a single country may be subject to greater political, social, economic and tax risks and may be more volatile than investments in more broadly diversified funds. Local tax law may change retrospectively and without notice.

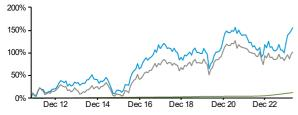
Special Country Risk / China: changes in China's political, social or economic policies may significantly affect the value of the Fund's investments. China's tax law is also applied under policies that may change without notice and with retrospective effect.

List Not Exhaustive: This list of risk factors is not exhaustive. Please refer to the relevant Fund's Prospectus

Fund performance

Performance in %		Annualised								
	YTD	1M	3M	1Y	3Y	5Y	Since launch	3Y	5Y	Since launch
Fund	7.13	2.80	7.13	19.74	4.57	29.37	156.00	1.50	5.28	7.81
Benchmark	3.02	2.34	3.02	5.57	-6.76	14.81	102.00	-2.31	2.80	5.79
Rolling performance										
Mar - Mar (%)		2019 - 2	020	2020 - 2	021	2021 - 2	022	2022 - 2023	20	023 - 2024
Fund		-16	5.19	47	7.60	-8	3.67	-4.37		19.74
Benchmark		-13	3.50	42	2.34	-7	'.12	-4.91		5.57





Statistic	Funa	Benchmark
Annualised standard deviation (%)	15.51	13.82
Beta	0.90	n.a.
Correlation	0.81	n.a.
Sharpe ratio**	-0.07	-0.35
Tracking error (%)	9.18	n.a.
* Computed over 3 years		
**Risk free rate is Average GBP 1 Month		

Fund statistics

Otatistic	i unu	Denominan
Annualised standard deviation (%)	15.51	13.82
Beta	0.90	n.a
Correlation	0.81	n.a
Sharpe ratio**	-0.07	-0.35
Tracking error (%)	9.18	n.a
* Computed over 3 years		
**Risk free rate is Average GBP 1 Month		

Risk profile



Fund facts

Fund management company: GAM Fund

Management Limited

Investment management company: GAM International Management Limited, GAM Hong Kong Limited

Fund managed by: Tim Love, Joaquim Nogueira Legal structure: PLC (IE)

Domicile: Ireland
Benchmark: MSCI EM (Emerging Markets) in GBP Net Total Return

Benchmark 2: Average GBP 1 Month Deposit Rate

Return

IA Sector: Global Emerging Markets Inception date of the fund: 25.07.2011 Inception date of the class: 03.10.2011 Total fund assets: GBP 27.55 m Base currency of the class: GBP Currency hedging: not hedged against base

currency Min investment of the class: GBP 6,000

Dealing day: Daily

Subscriptions (Cut off): Daily (Notice 1 BD 12:00

Redemptions (Cut off): Daily (Notice 1 BD 12:00

Investment manager and sponsor fees: 1.60% Please see the current fund prospectus for

further details on fees and charges. Ongoing charge: 1.85%, 31.12.2023 ISIN: IE00B5NTY067 Bloomberg: GSNSEMG ID SEDOL: B5NTY06 Valoren: 12309314

WKN: A1JLYG Data sources: RIMES

Contact details

GAM Fund Management Limited Dockline, Mayor Street, IFSC, Dublin, Ireland

Freephone: 0800 919 927 (UK only) Tel: +353 (0) 1 6093927 Fax: +353 (0) 1 6117941

For updates on this fund see www.gam.com. Access may be subject to certain restrictions.

Calendar year performance in %



Key to charts and tables:

Fund: GAM Sustainable Emerging Equity Ordinary GBP Acc Benchmark: MSCI EM (Emerging Markets) in GBP Net Total Return Benchmark 2: Average GBP 1 Month Deposit Rate Return

Past performance is not an indicator of future performance and current or future trends. The performance values refer to the net asset value and are calculated without the commission and costs incurred on issue, redemption or swapping (e.g. transaction and custody costs of the investor). The fund does not include the security of capital which is characteristic of a deposit with a bank or building society. The indications are based on figures denominated in GBP. If this currency is different from the currency of the country in which the investor is resident, the return may increase or decrease as a result of currency fluctuations. Indices cannot be purchased directly.

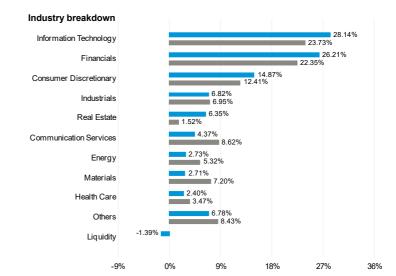
Before subscribing, please read the prospectus and the KIID which are available at www.gam.com or from your distributor.



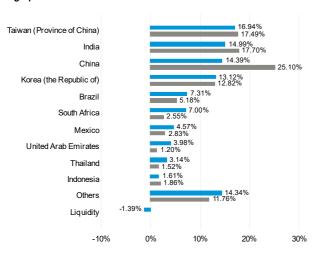
Asset allocation

Top 10 holdings





Geographic breakdown



Key to charts and tables:

Fund: GAM Sustainable Emerging Equity Ordinary GBP Acc Benchmark: MSCI EM (Emerging Markets) in GBP Net Total Return

Allocations and holdings are subject to change. Geographic breakdown is classified using country of risk. Past performance is not an indicator of future performance and current or future frends

40%

Glossary

Ongoing charge: the ongoing charge is a measure of the annual expenses incurred by a fund and is expressed as a percentage. It allows an accurate comparison of the costs of funds from different companies to be made.

companies to be made.

Risk rating: The summary risk indicator is a combination of a market risk measure and credit risk measure. The market risk measure is based on an annualized volatility measure, calculated over the last 5 years of history if available. Where 5 years' performance history is not available the data is supplemented by proxy fund, benchmark data or a simulated historical series as appropriate. This profile is determined using historical data, as such may not be a reliable indication for the future risk profile. The credit risk measure is assessing credit and concentration risk within the portfolio. The indicators are not guaranteed and may shift over time. The lowest category does not mean 'risk free'.

Important legal information

Source: GAM, unless otherwise stated. (Where applicable and, unless otherwise noted, performance is shown net of fees, on a NAV to NAV basis), GAM has not independently verified the information from other sources and GAM gives no assurance, expressed or implied, as to whether such information in accurate, true or complete. This document is not intended for distribution to or use by persons or entities with nationality of or with their residence, domicile or registered office in a State or Country in which such distribution, publication, making available or use is contrary to laws or other regulations. The responsibility for the further use of fund descriptions contained in this occument in this occument in this occument in this occument in the source of funders of the descriptions contained in this occument in this occument in the intermediatry, which in containing an investment or other decision. This document qualifies as marketing material. The views expressed herein are those of the manager at the time and are subject to change. The price of shares may go down as well as up of the intermediation to invest in any GAM product or strategy. In instance, and any of the product or strategy. In instance, the contract of the price of shares may go down advertisement and not an invitation to invest in any GAM product or strategy. In vestments should only be made far a thorough reading of the current prospectus, the collective investment (contractual funds), the articles of association/investment regulations/company agreement (corporate funds), the Key Investor Information Document (KILD, BIB or similar) and the current annual and semi-annual reports (the legal documents), as well as after consulting an indeependent finance and tax specialist. In elgal documents can be obtained in hard copy and free of charge from the addresses indicated below. Some of the sub-funds may not be registered for sale in all jurisdictions. Therefore, no active marketing must be carried out for them. Subscriptions will only be received and



Exchange AB, Linnégatan 9-11, SE-114 47 Stockholm or on the internet at www.gam.com. UK: As far as UCITS domiciled in Ireland described herein are recognised schemes under section 264 of the Financial Services and Markets Act 2000: Copies of the legal documents can be obtained in English, free of charge, from the Facilities Agent GAM Sterling Management Limited, 8 Finsbury Circus, London EC2M 7GB (authorised and regulated by the FCA) or on the internet at www.gam.com. Investments in the funds are not protected by the Financial Services Compensation Scheme. ITALY: This document shall not be used as advertising material for public distribution or any other kind of public offering of the funds, their sub-funds or share categories. The Prospectus, the Key Investor Information Document - KIID, the annual, the semi-annual reports as well as the subscription form and the Italian distribution partners'list of each subfund are not included in the above mentioned restriction. The English version of the prospectus and the Italian distribution partners'list of each subfund are not included in the above mentioned restriction. The English version of the prospectus and the Italian distribution partners'list of each subfund are not included in the above mentioned restriction. The English version of the prospectus and the Italian distribution partners'list of each subfund are not included in the above mentioned restriction. The English version of the prospectus and the Italian distribution partners'list of each subfund are not included in the above mentioned restriction. The English version of the prospectus and the Italian distribution partners'list of each subfund are not included in the above mentioned restriction. The English version of the prospectus and the Italian distribution of the funds mentioned here in accordance with the applicable laws in the relevant jurisdiction. HONG KONG: In Hong Kong, this material is restricted to professional investors (as defined in the Securities and Investors only. In Japan, the funds me