

#### Summary of fund objective

The objective of this Fund is to achieve long-term capital growth by investing in equity or equityrelated securities of companies with exposure to China. For the full objectives and investment policy please consult the current prospectus.

#### **Kev facts**



Mike Shiao Managed fund since December 2011

Share class launch 15 December 2011

Original fund launch

15 December 2011 Legal status

Luxembourg SICAV with UCITS status

Share class currency

Share class type

Accumulation

Fund size USD 219.92 mn

Reference Benchmark MSCI China 10/40 Index (Net Total Return)

Bloomberg code **INVCFEE LX** 

ISIN code LU0717749021

Settlement date Trade Date + 3 Days

Morningstar Rating™ \*\*\*



# Invesco China Focus Equity Fund

E-Acc Shares

31 March 2024

This marketing communication is for Professional investors in Continental European countries as defined in the important information section. Investors should read the legal documents prior to investing. This document may also be used by financial intermediaries in the United States as defined in the important information section.

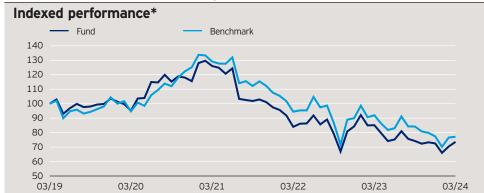
#### Investment risks

For complete information on risks, refer to the legal documents. The value of investments and any income will fluctuate (this may partly be the result of exchange rate fluctuations) and investors may not get back the full amount invested. As a large portion of the fund is invested in less developed countries, you should be prepared to accept significantly large fluctuations in the value of the fund. As this fund is invested in a particular country, you should be prepared to accept greater fluctuations in the value of the fund than for a fund with a broader investment mandate. The fund may invest in certain securities listed in China which can involve significant regulatory constraints that may affect the liquidity and/or the investment performance of the fund. The fund invests in a limited number of holdings and is less diversified. This may result in large fluctuations in the value of the fund.

#### **Fund Strategy**

The fund aims to achieve long-term capital growth by investing in the equity or equity-related securities of companies with exposure to China. The team makes use of a bottom-up, selective approach to invest in companies that display sustainable leadership and competitive advantages, while trading at a discount to their view of fair value. A well-resourced and experienced team engages in on-the-ground research to gain an informational advantage. Environmental, Social and Governance (ESG) considerations are fully integrated in the investment process.

Past performance does not predict future returns. The performance period shown here starts on the last day of the first indicated month and ends on the last day of the last indicated month.



Cumulative performance*						
in %	YTD	YTQ	1 month	1 year	3 years	5 years
Fund	1.46	1.46	4.53	-13.55	-41.62	-26.40
Benchmark	-0.31	-0.31	0.65	-16.16	-40.30	-22.88

Calendar year performance*					
in %	2019	2020	2021	2022	2023
Fund	23.38	11.66	-15.66	-13.55	-13.91
Benchmark	24.43	19.95	-14.08	-16.39	-13.99

Benchmark			24.43	3	19.95	-14	1.08	-16.3	9	-13.99
Standardised rolling 12 month performance*										
	03.14	03.15	03.16	03.17	03.18	03.19	03.20	03.21	03.22	03.23
in %	03.15	03.16	03.17	03.18	03.19	03.20	03.21	03.22	03.23	03.24
Fund	32.64	-9.36	22.94	18.32	8.84	-4.86	32.50	-33.37	1.36	-13.55
Benchmark	59.59	-23.80	26.75	17.36	3.09	-5.30	36.40	-26.87	-2.63	-16.16

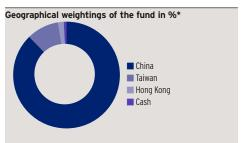
The performance data shown does not take account of the commissions and costs incurred on the issue and redemption of units. Returns may increase or decrease as a result of currency fluctuations. The investment concerns the acquisition of units in an actively managed fund and not in a given underlying asset.

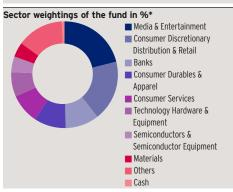
# Invesco China Focus Equity Fund

E-Acc Shares

31 March 2024

Issuers and active weights*				(total holdings	s: 41)
Top 10 issuers	%	Top 10 overweight	+	Top 10 underweight	-
Alibaba Group Holding Ltd	9.9	MediaTek Inc	4.8	PDD Holdings Inc	2.2
Tencent Holdings Ltd	9.9	Vinda International Holdings Ltd	4.3	Ping An Insurance Group Co of China Ltd	1.9
JD.com Inc	5.1	Stella International Holdings Ltd	3.7	BYD Co Ltd	1.8
NetEase Inc	5.0	Lenovo Group Ltd	3.6	Xiaomi Corp	1.7
MediaTek Inc	4.8	Asustek Computer Inc	3.3	Trip.com Group Ltd	1.4
Vinda International Holdings Ltd	4.3	Zijin Mining Group Co Ltd	3.2	PetroChina Co Ltd	1.2
Lenovo Group Ltd	4.1	JD.com Inc	3.2	Industrial & Commercial Bank of China	1.1
China Merchants Bank Co Ltd	4.1	Tencent Music Entertainment Group	3.2	Ltd	
Zijin Mining Group Co Ltd	4.0	Gree Electric Appliances Inc of Zhuhai	2.9	Li Auto Inc	1.0
Meituan	3.7	7 Midea Group Co Ltd	2.9	Kweichow Moutai Co Ltd	1.0
				China Petroleum & Chemical Corp	0.9





# NAV and fees Current NAV EUR 19.40 12 month price high EUR 22.28 (11/04/2023) 12 month price low EUR 17.31 (22/01/2024) Minimum investment ² EUR 500 Entry charge Up to 3.00% Annual management fee 2.25% Ongoing charges ³

2.65%

Geographical	weightin	ıgs*
--------------	----------	------

in %	Fund	Bench mark
China	87.7	99.7
Taiwan	9.7	0.0
Hong Kong	1.7	0.1
United States	0.0	0.2
Cash	0.8	0.0

### Sector weightings\*

in %	Fund	Bench mark
Media & Entertainment	21.1	15.4
Consumer Discretionary Distribution & Retail	18.4	15.5
Banks	10.2	11.9
Consumer Durables & Apparel	9.6	2.6
Consumer Services	9.0	8.2
Technology Hardware & Equipment	7.4	4.3
Semiconductors & Semiconductor Equipment	4.8	1.6
Materials	4.5	3.7
Others	14.1	36.9
Cash	0.8	0.0

#### Financial characteristics\*

Average weighted market capitalisation	EUR 82.90 bn
Median market capitalisation	EUR 8.16 bn

#### 3 year characteristics\*\*

Alpha	-2.28
Beta	0.91
Correlation	0.97
Information ratio	-0.11
Sharpe ratio	-0.71
Tracking error in %	6.75
Volatility in %	24.71

For detailed information about the 3 year characteristics please see http://assets.invescohub.com/invesco-eu/glossary.pdf.

## Invesco China Focus Equity Fund

E-Acc Shares
31 March 2024

#### **Important Information**

<sup>1</sup>The Risk Indicator is subject to change and is correct based on the data available at the time of publication.

<sup>2</sup>The minimum investment amounts are: EUR 500 / USD 650 / GBP 400 / CHF 650 / SEK 4,500. Please contact us or refer to the most up to date Prospectus for details of minimum investment amounts in other currencies.

<sup>3</sup>The Ongoing Charges figure includes the annual management fee and other administrative or operating costs. It is a percentage of the value of your investment per year. This is an estimate based on actual costs over the last year. It excludes portfolio transaction costs except in the case of an entry or exit charge paid by the Fund when buying or selling shares/units in another fund.

This marketing communication is exclusively for use by Professional investors in Continental Europe. This communication may also be used by financial intermediaries in the United States as defined below. It is not intended for and should not be distributed to the public. For the purpose of the distribution of this document, Continental Europe is defined as Switzerland, Spain, France, Italy, Luxembourg, Netherlands, Portugal. By accepting this material, you consent to communicate with us in English, unless you inform us otherwise. Data as at 31 March 2024, unless otherwise stated.

This is marketing material and not financial advice. It is not intended as a recommendation to buy or sell any particular asset class, security or strategy. Regulatory requirements that require impartiality of investment/investment strategy recommendations are therefore not applicable nor are any prohibitions to trade before publication. Views and opinions are based on current market conditions and are subject to change. For information on our funds and the relevant risks, refer to the Key Information Documents/Key Investor Information Documents (local languages) and Prospectus (English, French, German, Spanish, Italian), and the financial reports, available from www.invesco.eu. A summary of investor rights is available in English from www.invescomanagementcompany.lu. The management company may terminate marketing arrangements. Not all share classes of this fund may be available for public sale in all jurisdictions and not all share classes are the same nor do they necessarily suit every investor.

© 2024 Morningstar. All rights reserved. The information contained herein: (1) is proprietary to Morningstar and/or its content providers; (2) may not be copied or distributed; and (3) is not warranted to be accurate, complete or timely. Neither Morningstar nor its content providers are responsible for any damages or losses arising from any use of this information.

Issued by Invesco Management S.A., President Building, 37A Avenue JF Kennedy, L-1855 Luxembourg, regulated by the Commission de Surveillance du Secteur Financier, Luxembourg. **Portugal:** The issuer is authorized to provide financial services in Portugal and is regulated by the Commission de Surveillance du Secteur Financier, Luxembourg. **Switzerland:** Issued in Switzerland by Invesco Asset Management (Schweiz) AG, who act as representative for the funds distributed in Switzerland. Paying agent in Switzerland: BNP PARIBAS, Paris, Zurich Branch, Selnaustrasse 16 8002 Zürich. The Prospectus, Key Information Document, and financial reports may be obtained free of charge from the Representative. The funds are domiciled in Luxembourg. **Additional information for financial intermediaries in the United States:** This document is intended for distribution to US financial intermediaries for informational purposes and in relation to their activities with offshore clients only. The Funds are not registered under any US securities law, and may not be offered or sold directly or indirectly in the US, its territories or possessions, nor to any US persons, citizens or residents. The Fund must not be marketed on US soil. Issued in the US by Invesco Distributors, Inc., 11 Greenway Plaza, Suite 1000, Houston, Texas 77046, USA. Invesco Distributors, Inc. is the appointed US sub-distributor of the Invesco Funds SICAV. All entities are indirect, wholly owned subsidiaries of Invesco Ltd.

# Invesco China Focus Equity Fund

E-Acc Shares

31 March 2024

#### SFDR (Sustainable Finance Disclosure Regulation)

The Fund complies with Article 8 with respect to the EU's Sustainable Finance Disclosure Regulation\*. As such, the fund promotes, among other characteristics, environmental or social characteristics or a combination of those characteristics. In addition, the companies in which the fund invests follow good governance practices. \*Regulation (EU) 2019/2088 on sustainability - related disclosures in the financial services sector.

#### **Exclusion Framework**

The Fund embeds an exclusionary framework to specific activities based on UN Global Compact, severe governmental sanctions, revenue thresholds for certain activities linked to environmental and/or social criteria, as well as ensuring that companies follow good governance practices. The list of activities and their thresholds are listed below. For further details on the exclusion framework and characteristics applied by the fund please refer to the website of the manager https://www.invescomanagementcompany.lu:

UN Global Compact	- Non-Compliant
Country sanctions	- Sanctioned investments are prohibited*
Controversial weapons	- 0% of revenue including companies involved in the manufacture of nuclear warheads or whole nuclear missiles outside of the Non-Proliferation Treaty (NPT)
Coal	- Thermal Coal extraction: >=5% of revenue - Thermal Coal Power Generation: >=10% of revenue
Unconventional oil & gas	- >= 5% of revenue on each of the following: Artic oil & gas exploration; Oil sands extraction; Shale energy extraction;
Tobacco	<ul><li>Tobacco Products production: &gt;=5% of revenue</li><li>Tobacco related products and services: &gt;=5% of revenue</li></ul>
Others	- Recreational cannabis: >=5% of revenue
Good governance	- Ensure that companies follow good governance practices in the areas of sound management structures, employee relations, remuneration and tax compliance
Military Contracting	- Military Contracting Overall >=10%

\*At Invesco we continuously monitor any applicable sanctions, including those imposed by the UN/US/EU and UK. These sanctions may preclude investments in the securities of various governments/regimes/entities and as such will be included in our compliance guidelines and workflows (designed to ensure compliance with such sanctions). The wording of international sanctions is something that we pay particular attention to as there are occasions where sanctions can exist in limited form, for example allowing investments in the secondary market. In addition to sanctions targeting entire countries, there are other thematic regimes, which may focus for example on human rights, cyber attacks, terrorist financing and corruption, which may apply to both individuals and/or entities/corporations.

Any investment decision should take into account all the characteristics of the fund as described in the legal documents. For sustainability related aspects, please refer to: https://www.invescomanagementcompany.lu/lux-manco/literature.

#### Invesco's Commitment to ESG

Invesco has an investment-led ESG approach. We provide a comprehensive range of ESG-focused capabilities that enable clients to express their values through investing. We also integrate financially material ESG considerations across our investment platform, taking into account critical factors that help us deliver strong outcomes to clients.