# Allianz Convertible Bond - AT - EUR

# Fund for convertible bonds focusing on Europe

Investors should note that, relative to the expectations of the Autorité des Marchés Financiers, this fund presents disproportionate communication on the consideration of non-financial criteria in its management.

# **Investment Objective**

The fund invests primarily in convertible bonds with emphasis on securities traded in Europe. Up to 20 % of the fund's assets may be invested in convertible bonds issued in an Emerging Markets country. Stocks may be acquired on exerting conversion, subscription and option rights. The fund's aim is to generate capital growth over the long term. Sustainability aspects are taken into account by the fund management. For more information on the investment strategy, the permissible asset classes, and the sustainability approach, please refer to the sales prospectus.





Fund Manager
Tristan Gruet
(since 01/31/2012)

#### **Performance**

# Over 10 Years <sup>1</sup> 160 140 120 100 07/13 07/15 07/17 07/19 07/21 07/23 Fund (base value = 100) Benchmark (base value = 100) <sup>2</sup>

#### Annual Performance (%) 1

	Fund	Benchmark <sup>2</sup>
07/31/2013 - 07/31/2014	6.94	7.17
07/31/2014 - 07/31/2015	8.76	10.22
07/31/2015 - 07/31/2016	-2.61	-2.91
07/31/2016 - 07/31/2017	3.64	4.16
07/31/2017 - 07/31/2018	-0.72	2.43
07/31/2018 - 07/31/2019	2.42	3.30
07/31/2019 - 07/31/2020	0.01	0.60
07/31/2020 - 07/31/2021	8.06	9.48
07/31/2021 - 07/31/2022	-11.65	-12.40
07/31/2022 - 07/31/2023	0.39	1.66

# Performance History (%) 1

	YTD	1M	3M	6M	1Y	3Y	3Y p.a.	5Y	5Y p.a.	10Y	10Y p.a.	S. Inc.	S. Inc. p.a.	2018	2019	2020	2021 2022
Fund	3.86	0.54	0.80	0.27	0.39	-4.15	-1.40	-1.82	-0.37	14.43	1.36	106.25	2.89	-6.06	10.47	2.59	3.57 -14.96
Benchmark <sup>2</sup>	4.49	0.87	1.36	0.51	1.66	-2.51	-0.84	1.32	0.26	23.97	2.17	-	_	-4.89	11.44	5.01	2.68 -14.89

Past performance does not predict future returns.

### **Key Information**

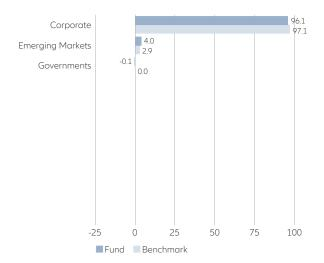
rey information	
ISIN / German security no.	LU0706716387 / A1J PF2
Bloomberg Ticker / Reuters Ticker	AGBCVAT LX / ALLIANZGI01
Benchmark <sup>2</sup>	Thomson Reuters Refinitiv Europe Focus (in EUR)
EU SFDR Category <sup>3</sup>	Article 8
Management company	Allianz Global Investors GmbH, Luxembourg
Investment manager	Allianz Global Investors GmbH, France branch
Custodian bank	State Street Bank International GmbH - Luxembourg branch
Launch date	01/31/2012
Net assets	653.86 mn. EUR
Share class volume	34.40 mn. EUR
Financial year end	9/30/
Accumulation on 12/31/2017	0.083 EUR
Registered for sale in	AT, BE, CH, DE, ES, FR, GB, IT, LU, NL, PL, PT

## Risk/ Return Ratios 1

	3 Years	5 Years
Alpha (%)	-0.56	-0.63
Beta	0.77	0.84
Coefficient of correlation	0.94	0.95
Information ratio	-0.18	-0.24
Sharpe ratio <sup>4</sup>	-0.26	-0.07
Treynor ratio	-2.46	-0.62
Tracking error (%)	3.19	2.67
Volatility (%) <sup>5</sup>	7.28	7.38

# Portfolio Structure <sup>6</sup>

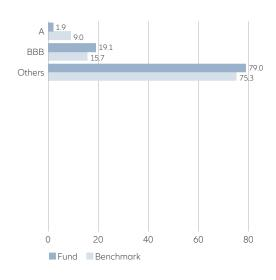
# Issuer/type of issue Breakdown (%) (weighted by duration)



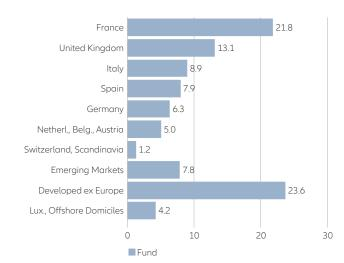
# Top 10 Holdings (%)

STMICROELECTRONICS NV A CONV ZERO 04.08.2025	5.25
AMERICA MOVIL BV CONV ZERO 02.03.2024	4.60
PRYSMIAN SPA PRY CONV ZERO 02.02.2026	4.44
WENDEL SE CONV FIX 2.625% 27.03.2026	4.40
MERRILL LYNCH BV TTE CONV ZERO 30.01.2026	4.13
EDENRED EDEN CONV ZERO 06.09.2024	3.88
NEXI SPA . CONV ZERO 24.02.2028	3.67
QIAGEN NV CONV FIX 1.000% 13.11.2024 COAV5355400	3.50
CARREFOUR SA CONV ZERO 27.03.2024 FR0013326204	3.42
CELLNEX TELECOM SA CLNX CONV FIX 0.500% 05.07.2028	3.39
Total	40.68

# Rating Breakdown (%) (weighted by duration) $^7$



# Country/Location Breakdown (%) (weighted by market value)



# **Fee Structure**

Front-end load (%) <sup>8</sup>	3.00
All-in fee in % p.a. <sup>8</sup>	1.35
TER (%) <sup>9</sup>	1.40

# **Key Figures**

Effective Duration (%)	1.69
Average nominal return (%)	0.94
Yield to worst (%) <sup>10</sup>	2.67
Average rating	BBB+

# **Opportunities**

- + Interest income on convertible bonds, price gains possible if equity markets rise
- + Potential additional returns from security analysis and active management

#### **Risks**

- Convertible bonds suffer price declines on rising interest rates and to a certain extent - equity market downturns
- Convertible bonds entail higher risk of volatility, illiquid markets and capital loss than government bonds. The volatility of fund unit prices may be strongly increased.
- No guarantee of success of security analysis and active management

#### FOR FUND DISTRIBUTORS AND PROFESSIONAL INVESTORS ONLY

- 1) Calculated at the net asset value, excl. front-end load, distributions reinvested. Calculation according to method as defined by BVI, the German Fund Companies Association. Any front-end loads reduce the capital employed and the performance. All performance data since 16/02/1998 of Allianz Convertible Bond AT EUR prior to the launch date, 31/01/2012 refer to another investment fund. This does not imply that Allianz Convertible Bond AT EUR will experience a similar performance in the future. All share classes/investment funds mentioned above are based on the same investment objectives and strategies as well as risk profiles and fee structures. Past
- 2) Benchmark history: until 28/12/2022 EXANE Europe Convertible Bond Total Return (in EUR), until 31/12/2015 EXANE Europe Convertible Bond Total Return (in EUR)
- 3) SFDR: EU Sustainable Finance Disclosure Regulation. Information accurate at time of publishing
- 4) The Sharpe ratio states the relationship between the return generated by the fund and the investment risk. The fund's excess return versus the risk-free market rate is compared to volatility. Negative values are not meaningful.
- 5) Volatility measures the fluctuation range of the fund's performance over a specified period of time.
- 6) This is for guidance only and not indicative of future allocation.
- 7) Breakdown based on best available rating for each security. Data published by index provider may differ due to different calculation methodologies
- 8) If the acquisition of Fund units is subject to a sales charge, up to 100% of such sales charge may be collected by the distributor; the exact amount shall be mentioned by the distributor as part of the investment advisory process. This also applies to any payment by the Management Company of an ongoing distribution fee from the all-in fee to the distributor. The all-in fee includes the expenses previously called management, administration and distribution fees.
- 9) TER generally: Total cost (except transaction costs) charged to the fund during the last financial year. TER for funds-of-funds: The costs incurred by the fund itself (except transaction costs). Since the fund held other investment units ("target funds") in the reporting period, further costs, charges and fees may have been incurred at the level of the target fund.
- 10) Represents the lowest potential yield that an investor could theoretically receive on the bond up to maturity if bought at the current price (excluding the default case of the issuer). The yield to worst is determined by making worst-case scenario assumptions, calculating the returns that would be received if worst-case scenario provisions, including prepayment, call or sinking fund, are used by the issuer (excluding the default case). It is assumed that the bonds are held until maturity and interest income is reinvested on the same conditions. Calculation is before currency hedging. The yield to worst is a portfolio characteristic; in particular, it does not reflect the actual fund income. The expenses charged to the fund are not taken into account. As a result, the yield to worst is not suitable as an indicator of the future performance of a bond fund. Forecasts are not a reliable indicator of future results.

#### Disclaimer

Investing involves risk. The value of an investment and the income from it may fall as well as rise and investors might not get back the full amount invested. Investing in fixed income instruments may expose investors to various risks, including but not limited to creditvorthiness, interest rate, liquidity and restricted flexibility risks. Changes to the economic environment and market conditions may affect these risks, resulting in an adverse effect to the value of the investment. During periods of rising nominal interest rates, the values of fixed income instruments (including positions with respect to short-term fixed income instruments) are generally expected to decline. Conversely, during periods of declining interest rates, the values of these instruments are generally expected to rise. Liquidity risk may possibly delay or prevent account withdrawals or redemptions. Allianz Convertible Bond is a sub-fund of Allianz Global Investors Fund SICAV, an open-ended investment company with variable share capital organised under the laws of Luxembourg. The value of the units/shares which belong to the Unit/Share Classes of the Sub-Fund that are denominated in the base currency may be subject to an increased volatility. The volatility of other Unit/Share Classes may be different and possibly higher. Past performance does not predict future returns. If the currency in which the past performance does not predict future returns to the exchange rate fluctuations the performance shown may be higher or lower if converted into the investor's local currency. This is for information only and not to be construed as a solicitation or an invitation to make an offer, to conclude a contract, or to buy or sell any securities. The products or securities described herein may not be available for sale in all jurisdictions or to certain categories of investors. This is for distribution only as permitted by applicable law and in particular not available to residents and/or nationals of the USA. The investment apportunities described he

objectives, financial situation, knowledge, experience or specific needs of any particular person and are not guaranteed. The Management Company may decide to terminate the arrangements made for the marketing of its collective investment undertakings in accordance with applicable de-notification regulation. The views and opinions expressed herein, which are subject to change without notice, are those of the issuer companies at the time of publication. The data used is derived from various sources, and assumed to be correct and reliable at the time of publication. The conditions of any underlying offer or contract that may have been, or will be, made or concluded, shall prevail. For a free copy of the sales prospectus, incorporation documents, daily fund prices, key investor information, latest annual and semi-annual financial reports, contact the management company Allianz Global Investors GmbH in the fund's country of domicile, Luxembourg, or the issuer at the address indicated below or regulatory, allianzgi.com. Austrian investors may also contact the facility and information agent Erste Bank der österreichischen Sparkassen AG, Am Belvedere 1, AT-1100 Wien. Please read these documents, which are solely binding, carefully before investing. This is a marketing communication issued by Allianz Global Investors GmbH, www.allianzgi.com, an investment company with limited liability, incorporated in Germany, with its registered office at Bockenheimer Landstrasse 42-44, 60323 Frankfurt/M, registered with the local court Frankfurt/M under HRB 9340, authorised by Bundesanstalt für Finanzdienstleistungsaufsicht (www.bafin.de). Allianz Global Investors GmbH has established branches in France, Italy, Spain, Luxembourg, Sweden, Belgium and the Netherlands. Contact details and information on the local regulation are available here (www.alianzgi.com/Info). The Summary of Investor Rights is available in English, French, German, Italian and Spanish at https://regulatory.allianzgi.com/en/investors-rights. The duplication, public