

Wellington Global Bond Fund

WELLINGTON MANAGEMENT®

USD D Q1 Distributing Hedged

SUMMARY RISK INDICATOR

1 2 3 4 5 6 7

Lowest RiskCapital at risk: please refer to the bottom of this page for details about the Summary Risk Indicator.

MORNINGSTAR™ RATING*: ★★★

FUND DETAILS

Fund Inception: August 1999 Share Class Inception: February 2012 Fund Assets: USD 890.4 million

NAV: USD 10.73

Currency Hedging Type: Benchmark Hedged

KEY INFORMATION

Domicile: Ireland

Regulatory Regime: UCITS

Legal Structure: Public Limited Company

Dealing Frequency: Daily **Distribution Frequency:** Quarterly

Country Registration: Austria, Belgium, Chile, Denmark, Finland, France, Germany, Ireland, Italy, Luxembourg, Netherlands, Norway, Portugal, Singapore*, Spain, Sweden, Switzerland, United Kingdom.

ISIN: IEOOB4JQ4L58
*Restricted scheme

FUND CHARACTERISTICS

	Fund	Benchmark			
Average Quality *:	AA-	AA-			
Effective Duration:	5.9 yrs	6.6 yrs			
Yield to Worst:	3.6%	3.8%			

 $\begin{tabular}{l} \begin{tabular}{l} \begin{tabu$

FEES AND PRICING

Minimum Investment: USD 5,000 Management Fee: 0.45% p.a. Ongoing Charges Figure *: 1.06%

"The ongoing charges figure excludes Fund transaction costs, except in the case of depositary fees and an entry/exit charge paid by the Fund when buying or selling Shares in another collective investment undertaking. A detailed description of the charges that apply is set out in the section "Charges and Expenses" in the Prospectus. The ongoing charges figure may change over time. Charges applied will reduce the return potential of investments. If an investor's own currency is different from the currency shown, costs could increase or decrease due to currency or exchange related fluctuations.

For more information, please visit www.wellingtonfunds.com

SUMMARY OF INVESTMENT OBJECTIVE AND POLICY

The Wellington Global Bond Fund seeks long-term total returns. The Investment Manager will actively manage the Fund against the Bloomberg Global Aggregate index, seeking to achieve the objective by investing directly and via derivatives in a globally diversified Fund of currencies and fixed income securities across a broad credit spectrum within a rigorous risk management framework.

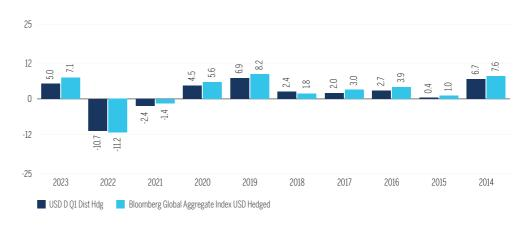
FUND PERFORMANCE (%)

Past performance does not predict future returns.

TOTAL RETURNS NET OF FEES AND EXPENSES

	YTD	1 MO	3 MOS	1 YR	3 YRS	5 YRS	10 YRS
USD D Q1 Dist Hdg	0.0	0.9	0.0	2.6	-2.1	-0.1	1.5
Bloomberg Global Aggregate Index USD Hedged	0.0	0.9	0.0	4.1	-1.3	0.8	2.2

CALENDAR YEAR RETURNS



DISCRETE ANNUAL PERFORMANCE

APR '23 - APR '22 - APR '21 - APR '20 - APR '19 - APR '18 - APR '17 - APR '16 - APR '15 - APR '14 - MAR '24 MAR '23 MAR '22 MAR '21 MAR '20 MAR '19 MAR '18 MAR '17 MAR '16 MAR '15

USD D Q1 Dist Hdg	2.6	-4.4	-4.4	0.9	5.4	5.3	1.9	-0.2	1.4	6.9
Bloomberg Global Aggregate Index USD	4.1	-3.9	-3.9	1.5	6.6	4.9	2.5	1.1	2.4	7.4

Past results are not necessarily indicative of future results and an investment can lose value.

The inception date of the USD D Q1 Dist Hdg share class is 9 February 2012. | Periods greater than one year are annualised. | If an investor's own currency is different from the currency in which the fund is denominated, the investment return may increase or decrease as a result of currency fluctuations. | Fund returns shown are net of USD D Q1 Dist Hdg share class fees and expenses. Fund returns shown are net of actual (but not necessarily maximum) withholding and capital gains tax but are not otherwise adjusted for the effects of taxation and assume reinvestment of dividends and capital gains. The index returns, where applicable, are shown net of maximum withholding tax and assume reinvestment of dividends. | Please note the fund has a swing pricing mechanism in place. | If the last business day of the month is not a business day for the Fund, performance is calculated using the last available NAV. This may result in a performance differential between the fund and the index. | Source: Fund - Wellington Management. Index - Bloomberg.

FUND MANAGEMENT



Wellington Management Company LLP (WMC) is an independently owned investment adviser registered with the US Securities and Exchange Commission. WMC, along with its affiliates (collectively, Wellington Management), provides investment management and investment advisory services to institutions around the world. | This material and its contents may not be reproduced or distributed, in whole or in part, without the express written consent of Wellington Management. Nothing in this document should be interpreted as advice, nor is it a recommendation to buy or sell shares in Wellington Management Funds (Ireland) plc (the Fund. Investment in the Fund may not be suitable for all investors. Fund shares are made available only in jurisdictions where such offer or solicitation is lawful. Please read the latest Key Information Document (KID), Prospectus, and latest annual report (and semi-annual report) before investing. For each country where the Fund is registered for sale, the prospectus, complaints procedure and summary of investor rights in English, and the KID in English and an official language (for Belgium: Dutch, French and German), are available free of charge from the Funds Transfer Agent State Street Fund Services (Ireland). Limited, 78 Sir John Rogerson's Quay, Dublin 2, Ireland and from https://sites.wellington.com/KIIDS_wmf/Countries/belgium.html. Complaints can be submitted to the Complaints Officer at the address of the Funds Transfer Agent by email to WellingtonGlobalTA@statestreet.com. The Fund is authorised and regulated as a UCITS scheme by the Central Bank of Ireland. The Fund may decide to terminate marketing arrangements for shares in an EU Member State by giving 30 working days' notice. In Switzerland, the Fund differing documents can be obtained from the local Representative and Paying Agent. BNP Paribas Securities Services, Selnaustrasse 16, 8002 Zurich, Switzerland. The Prospectuses are available in English, French and damages or losses arising from any use of this information. The Overall Morni

WHAT ARE THE RISKS?

CAPITAL: Investment markets are subject to economic, regulatory, market sentiment and political risks. All investors should consider the risks that may impact their capital, before investing. The value of your investment may become worth more or less than at the time of the original investment. The Fund may experience a high volatility from time to time.

CREDIT: The value of a bond may decline, or the issuer/guarantor may fail to meet payment obligations. Typically lower-rated bonds carry a greater degree of credit risk than higher-rated bonds.

CURRENCY: The value of the Fund may be affected by changes in currency exchange rates. Unhedged currency risk may subject the Fund to significant volatility.

DERIVATIVES: Derivatives may provide more market exposure than the money paid or deposited when the transaction is entered into (sometimes referred to as Leverage). Market movements can therefore result in a loss exceeding the original amount invested. Derivatives may be difficult to value. Derivatives may also be used for efficient risk and portfolio management, but there may be some mismatch in exposure when derivatives are used as hedges.

EMERGING MARKETS: Emerging markets may be subject to custodial and political risks, and volatility. Investment in foreign currency entails exchange risks.

HEDGING: Any hedging strategy using derivatives may not achieve a perfect hedge.

INTEREST RATES: The value of bonds tends to decline as interest rates rise. The change in value is greater for longer term than shorter term bonds.

LEVERAGE: The use of leverage can provide more market exposure than the money paid or deposited when the transaction is entered into. Losses may therefore exceed the original amount invested.

MANAGER: Investment performance depends on the investment management team and their investment strategies. If the strategies do not perform as expected, if opportunities to implement them do not arise, or if the team does not implement its investment strategies successfully; then a fund may underperform or experience losses.

SUSTAINABILITY: A Sustainability Risk can be defined as an environmental, social or governance event or condition that, if it occurs, could cause an actual or potential material negative impact on the value of an investment.

Before subscribing, please refer to the Fund offering documents/prospectus for further risk factors and pre-investment disclosures. For the latest NAV, please visit www.fundinfo.com.

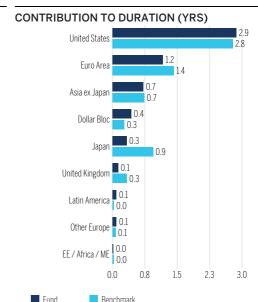
CURRENCY EXPOSURE

% CURRENCY EXPOSURE US Dollar 451 23.4 Euro Currency Japanese Yen Chinese Renminhi UK Sterling Canadian Dollar 2.6 Australian Dollar 2.6 South Korean Won 2.0 Offshore Chinese 1.2 Renminbi 0 0 Other 2.7 0 15 30 45 60

Currency exposures shown are for the fund and do not reflect any hedging within individual share classes.

Benchmark

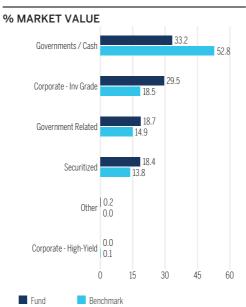
GEOGRAPHIC DISTRIBUTION



EE stands for Emerging Europe & ME stands for Middle East.

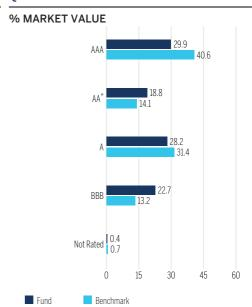
SECTOR DISTRIBUTION

Fund



Totals may not add up to 100% due to rounding.

QUALITY DISTRIBUTION



Totals may not add up to 100% due to rounding, | Quality ratings are based on the higher of Moody's and S&P. | Ratings do not apply to the Fund itself. Ratings may change. | *AA includes AA, cash, cash offset, and other.

In the following countries, this material is provided by: Canada: Wellington Management Canada ULC, a British Columbia unlimited liability company registered in the provinces of Alberta, British Columbia, Manitoba, New Brunswick, Newfoundland and Labrador, Nova Scotia. Ontario, Prince Edward Island, Quebec, and Saskatchewan in the categories of Portfolio Manager and Exempt Market Dealer. UK: Wellington Management International Limited (WMIL), authorised and regulated by the Financial Conduct Authority (Reference number: 208573). Europe (ex. UK and Switzerland): marketing entity Wellington Management Europe GmbH which is authorised and regulated by the German Federal Financial Supervisory Authority (PaFa). Some of the Fund is not admitted for distribution to these investor categories by BaFin. In Spain CNMV registration number: 128 for Wellington Management Funds (Luxembourg). CNMV registration number: 128 for Wellington Management Funds (Luxembourg). CNMV registration number: 128 for Wellington Management Funds (Luxembourg). CNMV registration number: 128 for Wellington Management Funds (Luxembourg). CNMV registration number: 128 for Wellington Management Funds (Luxembourg). CNMV registration number: 128 for Wellington Management Funds (Luxembourg). CNMV registration number: 128 for Wellington Management Funds (Luxembourg). CNMV registration number: 128 for Wellington Management Funds (Luxembourg). CNMV registration number: 128 for Wellington Management Funds (Luxembourg). CNMV registration number: 128 for Wellington Management Funds (Luxembourg). CNMV registration number: 128 for Wellington Management Funds (Luxembourg). CNMV registration number: 128 for Wellington Management Funds (Luxembourg). CNMV provided by the DFSA has no responsibility for reviewing or verifying any prospectus or otherwise make the material social by the DFSA. The DFSA has no responsibility for it. Any financial product to which this document provided funds fun