GAM Star Alpha Technology Ordinary EUR Hdg Acc

Marketing Material - Data as of 29.02.2024 NAV per share EUR 12.2366



Investment objective and overview

The investment objective of the Fund is to achieve long term capital appreciation. The Fund seeks to achieve this objective by taking long and short positions primarily in equities (e.g. shares) or equity related derivative contracts (e.g. contracts for difference and futures) of technology related companies. Such companies will be listed on or dealt in Recognised Markets globally (including in Emerging Markets) and up to 10% of the Fund's Net Asset Value may be invested in unlisted equities of such companies.

Opportunities

The Fund invests in a broadly diversified equity universe and seeks opportunities for returns wherever they exist.

The expected volatility is likely to be significantly lower than in traditional equity Funds.

The objective is to identify the potential investments that, in the Investment manager's opinion, are attractive and could generate positive opportunities for investors.

The Fund primarily pursues a sector-neutral long/short strategy, giving it the opportunity to profit from both rising and falling prices. A highly qualified and experienced management team actively manages the Fund on the basis of a fundamental valuation approach.

Risk factors

Capital at Risk: all financial investments involve an element of risk. Therefore, the value of the investment and the income from it will vary and the initial investment amount cannot be guaranteed

Concentration Risk: concentration in a limited number of securities and industry sectors may result in more volatility than investing in broadly diversified funds

Counterparty / Derivatives Risk: if a counterparty to a financial derivative contract were to default, the value of the contract, the cost to replace it and any cash or securities held by the counterparty to facilitate it, may be lost.

Currency Risk - Non Base Currency Share Class: non-base currency share classes may or may not be hedged to the base currency of the Fund. Changes in exchange rates will have an impact on the value of shares in the Fund which are not denominated in the base currency. Where hedging strategies are employed, they may not be fully effective.

Equity: investments in equities (directly or indirectly via derivatives) may be subject to significant fluctuations in value

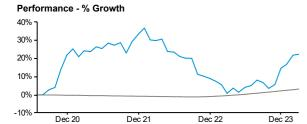
Leverage Risk: derivatives may multiply the exposure to underlying assets and expose the Fund to the risk of substantial losses.

Special Country Risk / China: changes in China's political, social or economic policies may significantly affect the value of the Fund's investments. China's tax law is also applied under policies that may change without notice and with retrospective effect.

List Not Exhaustive: This list of risk factors is not exhaustive. Please refer to the relevant Fund's Prospectus.

Fund performance

Performance in %		Cumulative							Annualised	
	YTD	1M	3M	1Y	3Y	5Y	Since launch	3Y	5Y	Since launch
Fund	4.70	0.36	6.71	21.36	-1.56	n.a.	22.35	-0.52	n.a.	5.75
Benchmark	0.67	0.32	0.99	3.65	3.56	n.a.	3.24	1.17	n.a.	0.89
Rolling performance										
Feb - Feb (%)		2019 - 2	020	2020 - 2	021	2021 - 20)22	2022 - 2023	20	023 - 2024
Fund			n.a.		n.a.	4	.58	-22.44		21.36
Benchmark			n.a.		n.a.	-0	.55	0.48		3.65





Fund statistics

Deposit Rate

atistic	Fund	Benchmark
nualised standard deviation (%)	10.97	0.55
rrelation	0.38	n.a.
arpe ratio**	-0.16	-0.07
acking error (%)	10.83	n.a.
omputed over 3 years		

Risk profile



Investments

Fund facts

Fund management company: GAM Fund Management Limited Investment management company: GAM International Management Limited
Fund managed by: Mark Hawtin Legal structure: PLC (IE)

Domicile: Ireland

Benchmark: Average EUR 1 Month Deposit Rate Return

IA Sector: Specialist Inception date of the fund: 06.02.2014 Inception date of the class: 23.07.2020 Total fund assets: EUR 34.07 m Base currency of the class: EUR
Currency hedging: hedged against base currency

Min investment of the class: EUR 10,000

Dealing day: Daily Subscriptions (Cut off): Daily (12:00 GMT)
Redemptions (Cut off): Daily (12:00 GMT)

Investment manager and sponsor fees: 1.35% Please see the current fund prospectus for further details on fees and charges. Ongoing charge: 1.69%, 31.12.2023

Performance fee calculation methodology: 15% of any Share Class Return, subject to a High Water Mark

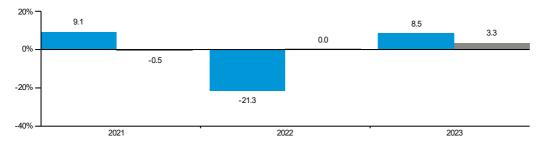
Performance fee: 0.00%, 31.12.2023 ISIN: IE00B5BJ5C73 Bloomberg: GSATORD ID SEDOL: B5BJ5C7 Valoren: 10680095 WKN: ANYEXV Data sources: RIMES

Contact details

GAM Fund Management Limited Dockline. Mayor Street, IFSC, Dublin, Ireland Freephone: 0800 919 927 (UK only) Tel: +353 (0) 1 6093927 Fax: +353 (0) 1 6117941

For updates on this fund see www.gam.com. Access may be subject to certain restrictions.

Calendar year performance in %



Key to charts and tables:

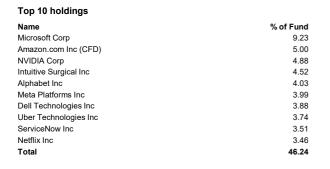
Fund: GAM Star Alpha Technology Ordinary EUR Hdg Acc Benchmark: Average EUR 1 Month Deposit Rate Return

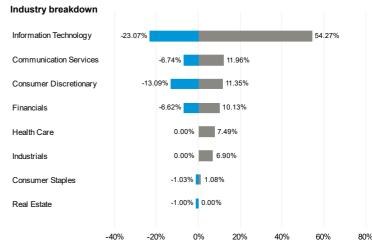
Past performance is not an indicator of future performance and current or future trends. The performance values refer to the net asset value and are calculated without the commission and costs incurred on issue, redemption or swapping (e.g. transaction and custody costs of the investor). The fund does not include the security of capital which is characteristic of a deposit with a bank or building society. The indications are based on figures denominated in EUR. If this currency is different from the currency of the country in which the investor is resident, the return may increase or decrease as a result of currency fluctuations. Indices cannot be purchased directly

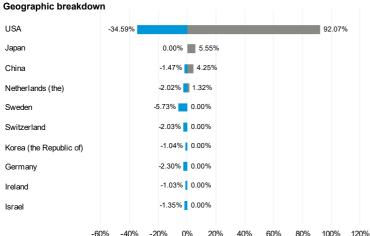
Before subscribing, please read the prospectus and the KIID which are available at www.gam.com or from your distributor.



Asset allocation







Key to charts and tables:

Short

Long

Allocations and holdings are subject to change. Geographic breakdown is classified using country of risk. Past performance is not an indicator of future performance and current or future trends.

Industry/Geographic breakdown, non see-through for Other Equities.

Glossary

High water mark: the high water mark principle establishes a cap on or allows for a potential rise in performance fees. According to this principle, the investment fund manager only receives the relevant remuneration when the fund exceeds the highest level of return that it has ever achieved.

Ongoing charge: the ongoing charge is a measure of the annual expenses incurred by a fund and is expressed as a percentage. It allows an accurate comparison of the costs of funds from different companies to be made.

Risk rating: The summary risk indicator is a combination of a market risk measure and credit risk measure. The market risk measure is based on an annualized volatility measure, calculated over the last 5 years of history if available. Where 5 years' performance history is not available the data is supplemented by proxy fund, benchmark data or a simulated historical series as appropriate. This profile is determined using historical data, as such may not be a reliable indication for the future risk profile. The credit risk measure is assessing credit and concentration risk within the portfolio. The indicators are not guaranteed and may shift over time. The lowest category does not mean 'risk free'.

Important legal information

Source: SAM, unless otherwise stated. (Where applicable and, unless otherwise noted, performance is shown net of fees, on a NAV to NAV basis). GAM has not independently verified the information from other sources and GAM gives no assurance, expressed or implied, as to whether such information is accurate, frue or completed. Fish document is not intended for distribution to or use by persons or entities with nationality of or with their residence, domicile or registered office in a State or Country in which such distribution, publication, making available or use is contrary to laws or other registration. The responsibility for the further use of fund descriptions contained in this document lies solely with the intermediary. Nothing contained herein constitutes investment, legal, tax or other advice, nor is it to be solely relied on in making an investment or other decision. This document requalifies as marketing material. The views expressed herein are those of the manager at the time and are subject to change. This price of shares may go down as well as up and the price will depend on fluctuations in financial markets outside GAM's control. As a result an investor may not get back the amount invested. Past performance is not indicative of tutture performance and reference to a security is not a recommendation to buy or sell that severity. Allocations and holdings are subject to change. This document is a mere advertisement and not an invitation to invest in any GAM product or strategy. Investments should only be made after a thorough reading of the current prospectus, the collective investment agreement (contractual funds), the articles of association/investment regulations/company agreement (contractual funds), the articles of association/investment regulations/company agreement (contractual funds), the articles of association/investment regulations/company agreement (contractual funds), the articles of association will be used to a several sub-funds and adversarial and adversarial and adversarial and adversar



Exchange AB, Linnégatan 9-11, SE-114 47 Stockholm or on the internet at www.gam.com. UK: As far as UCITS domiciled in Ireland described herein are recognised schemes under section 264 of the Financial Services and Markets Act 2000: Copies of the legal documents can be obtained in English, free of charge, from the Facilities Agent GAM Sterling Management Limited, 8 Finsbury Circus, London EC2M 7GB (authorised and regulated by the FCA) or on the internet at www.gam.com. Investments in the funds are not protected by the Financial Services Compensation Scheme. ITALY: This document shall not be used as advertising material for public distribution or any other kind of public offering of the funds, their sub-funds or share categories. The Prospectus, the Key Investor Information Document - KIID, the annual, the semi-annual reports as well as the subscription form and the Italian distribution partners'list of each subfund are not included in the above mentioned restriction. The English version of the prospectus and the Italian distribution partners'list of each subfund are not included in the above mentioned restriction. The English version of the prospectus and the Italian distribution partners'list of each subfund are not included in the above mentioned restriction. The English version of the prospectus and the Italian distribution partners'list of each subfund are not included in the above mentioned restriction. The English version of the prospectus and the Italian distribution partners'list of each subfund are not included in the above mentioned restriction. The English version of the prospectus and the Italian distribution partners'list of each subfund are not included in the above mentioned restriction. The English version of the prospectus and the Italian distribution in excending the subscription of the funds mentioned herein are not registered for public sale or private placement (except for some of the funds mentioned herein are not registered for public sale or private placement (except for some of the funds