

# Nordea 1 - Emerging Market Bond Fund (BP-USD)

Any investment decision in the sub-funds should be made on the basis of the current prospectus and the Key Information Document (KID). Advertising Material

## Investment strategy

The fund mainly invests in Emerging Markets bonds labelled in hard currency (like USD) of sovereign and quasi-sovereign entities. An active research-based management style is applied tailored to generate alpha through strong country allocation and security selection based on the global risk appetite, countries fundamentals, relative value and technicals, and proprietary tools. Actively managed. Benchmark used for performance comparison only. Risk characteristics of the fund's portfolio may bear some resemblance to those of the benchmark.

## **Risk Profile**







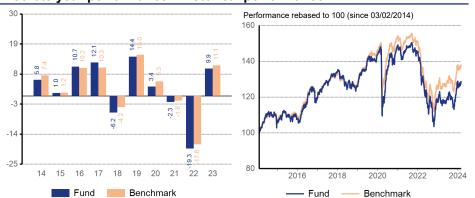


Lower risk

Higher risk

7

## Discrete year performance / Historical performance



# Morningstar overall rating EAA OE Global Emerging Markets Bond

## SFDR classification\*: Article 6

The fund does not promote environmental or social characteristics and does not have sustainable investment as its objective.

\*Product categorised based on the Sustainable Finance Disclosure Regulation (SFDR)

# **Cumulative / Annualised performance (in %)**

	Fund		Benchmarl	•
Performance	Cumulative	Annualised	Cumulative	Annualised
Year To Date	-0.40		-0.05	
1 month	0.98		0.98	
3 months	4.85		4.68	
1 year	8.97	8.97	10.05	10.05
3 years	-10.39	-3.59	-7.00	-2.39
5 years	-3.81	-0.77	2.94	0.58
Since Launch	35.67	2.63	47.31	3.35

## **Fund details**

Benchmark*	JP Morgan Emerging Markets Bond Index Global Diversified
Fund Domicile	Luxembourg
Structure	SICAV
Launch date	30/05/2012
N° of holdings	291
Manager AUM (Million USD)	Nordea Emerging Markets Debt Team 481.58

\*Source: Datastream

## Monthly performance (in %)

	··· <b>J</b>			(	<u>′</u>								
Year	Jan	Feb	Mar	Apr	May	Jun	Jul	Aug	Sep	Oct	Nov	Dec	Total
2024	-1.37	0.98											-0.40
2023	2.93	-2.38	-0.39	0.20	-0.45	2.37	2.52	-2.16	-2.60	-1.38	6.04	5.27	9.93
2022	-2.74	-6.27	-0.53	-5.73	-0.23	-7.98	2.31	-0.65	-7.37	0.32	8.09	0.69	-19.31
2021	-1.20	-2.52	-1.35	2.43	1.16	0.85	0.29	1.16	-2.06	-0.40	-2.09	1.55	-2.30
2020	1.47	-1.51	-19.44	2.61	8.66	4.63	4.49	0.70	-2.73	-0.06	5.25	2.22	3.36
Performa	nces are in	USD											

The performance represented is historical; past performance is not a reliable indicator of future results and investors may not recover the full amount invested. The value of your investment can go up and down, and you could lose some or all of your invested money.

# Share class details

Last NAV	135.67
Minimum investment	0 EUR
Distribution policy	Accumulating
AUM (Million USD)	19.83
Share class code	BP-USD
Launch date	30/05/2012
ISIN	LU0772926670
Sedol	B8972K1
WKN	A1J0GT
Bloomberg ticker	NEMBBPU LX
Swing factor / threshold	Yes / Yes
Annual management fee	1.00%
Ongoing charges (2023)	1.29%

The fund may incure other fees and expenses, please refer to the Prospectus and KID.

**Key figures** 

	Fund	Benchmark
Volatility in % *	11.50	10.63
Correlation *	0.99	
Information ratio *	-0.70	
Tracking error in % *	1.72	
Alpha in % *	-0.84	
Beta *	1.07	

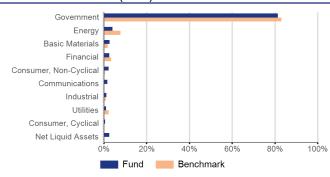
<sup>\*</sup> Annualized 3 year data

Top 15 holdings

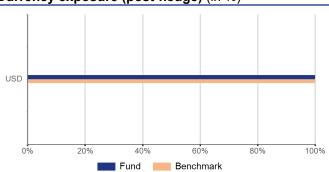
Security Name	Weight (in %)	Sector	Country	Instrument Type	Rating
Panama Government Internatio 6.7% 26-01-2036	1.49	Government	Panama	Bond	BBB
Hungary Government Internati 7.625% 29-03-2041	1.37	Government	Hungary	Bond	BBB
Benin Government Internation 4.95% 22-01-2035	1.27	Government	Benin	Bond	В
DP World Crescent Ltd 5.5% 13-09-2033	1.17	Consumer, Non-Cyclical	United Arab Emirates	Bond	BBB
Uruguay Government Internati 4.975% 20-04-2055	1.01	Government	Uruguay	Bond	BBB
Uruguay Government Internati 5.1% 18-06-2050	1.01	Government	Uruguay	Bond	BBB
Saudi Government Internation 4.5% 26-10-2046	0.98	Government	Saudi Arabia	Bond	Α
Brazilian Government Interna 8.25% 20-01-2034	0.95	Government	Brazil	Bond	ВВ
Egypt Government Internation 7.6003% 01-03-2029	0.90	Government	Egypt	Bond	CCC
Qatar Government Internation 5.103% 23-04-2048	0.90	Government	Qatar	Bond	AA
Saudi Government Internation 4.625% 04-10-2047	0.85	Government	Saudi Arabia	Bond	Α
Oman Government Internationa 6.25% 25-01-2031	0.84	Government	Oman	Bond	ВВ
Qatar Government Internation 4.817% 14-03-2049	0.81	Government	Qatar	Bond	AA
Dominican Republic Internati 7.45% 30-04-2044	0.80	Government	Dominican Republic	Bond	ВВ
Perusahaan Penerbit SBSN Ind 4.7% 06-06-2032	0.79	Government	Indonesia	Bond	BBB

Reference to companies or other investments mentioned should not be construed as a recommendation to the investor to buy or sell the same but is included for the purpose of illustration.

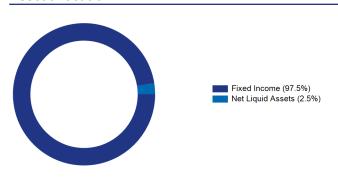
# Sector breakdown (in %)



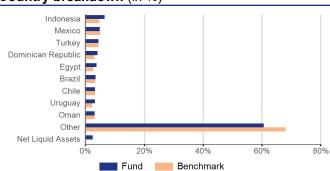
# Currency exposure (post-hedge) (in %)



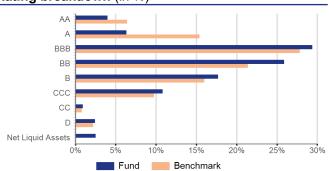
## **Asset allocation**



# Country breakdown (in %)



# Rating breakdown (in %)



## **Bond characteristics**

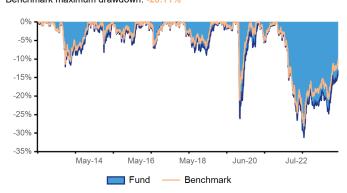
Effective Duration	6.66
Spread Duration	6.66
Effective Yield in %	7.25
Average Coupon in %	5.66
Average Rating	ВВ
Running Yield in %	6.65
Year To Maturity	13.18
Modified Duration To Worst	6.67
Year To First Call	13.30

# Risk data

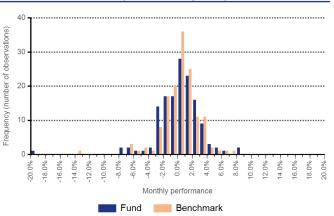
Commitment	19.05
A figure of zero is indicative of an economic exposure equal to 100%	

## Drawdown

Fund maximum drawdown since inception: -31.15% Benchmark maximum drawdown: -28.11%



# **Return distribution (Since inception)**



# 3 years rolling performances



Source (unless otherwise stated): Nordea Investment Funds S.A. Period under consideration (unless otherwise stated): 31/01/2024 - 29/02/2024. Performance calculated NAV to NAV (net of fees and Luxembourg taxes) in the currency of the respective share class, gross income and dividends reinvested, excluding initial and exit charges as per 29/02/2024. Initial and exit charges could affect the value of the performance. The performance represented is historical; past performance is not a reliable indicator of future results and investors may not recover the full amount invested. The value of tyour investment can go up and down, and you could lose some or all of your invested money. If the currency of the respective share class differs from the currency of the country where the investor resides the represented performance might vary due to currency fluctuations.

## Risk & Reward Profile (RRP)

The risk indicator assumes you keep the product for 5 years. The summary risk indicator is a guide to the level of risk of this product compared to other products. It shows how likely it is that the product will lose money because of movements in the markets or because we are not able to pay you. We have classified this Fund as 3 out of 7, which is a medium-low risk class. This rates the potential losses from future performance at a medium-low level, and poor market conditions are unlikely to impact the Fund's capacity to pay you. Be aware of currency risk. In some circumstances you will receive payments in a different currency, so the final return you will get depend on the exchange rate between the two currencies. This risk is not considered in the indicator shown above. For more information on risks the fund is exposed to, please refer to the section "Risk Descriptions" of the prospectus. Other risks materially relevant to the PRIIP not included in the summary risk indicator:

Credit risk: A bond or money market security, whether from a public or private issuer, could lose value if the issuer's financial health deteriorates.

**Derivatives risk**: Small movements in the value of an underlying asset can create large changes in the value of a derivative, making derivatives highly volatile in general, and exposing the fund to potential losses significantly greater than the cost of the derivative.

Emerging and frontier markets risk: Emerging and frontier markets are less established, and more volatile, than developed markets. They involve higher risks, particularly market, credit, legal and currency risks, and are more likely to experience risks that, in developed markets, are associated with unusual market conditions, such as liquidity and counterparty risks.

Prepayment and extension risk: Any unexpected behaviour in interest rates could hurt the performance of callable debt securities (securities whose issuers have the right to pay off the security's principal before the maturity date).

Securities handling risk: Some countries may restrict securities ownership by outsiders or may have less regulated custody practices.

Sustainability risk: An environmental, social or governance event, or condition that, if it occurs, could cause a negative material impact on the value of the investment. Sustainability risk may significantly increase the volatility of the investment return of the fund.

Taxation risk: A country could change its tax laws or treaties in ways that affect the fund or shareholders.

This product does not include any protection from future market performance so you could lose some or all of your investment.

## Morningstar

© 2024 Morningstar, Inc. All Rights Reserved as of 29/02/2024. The Morningstar Rating is an assessment of a fund's past performance — based on both return and risk — which shows how similar investments compare with their competitors. A high rating alone is insufficient basis for an investment decision. Past performance is no guarantee of future results.

# Glossary / Definition of Terms

#### Absolute contribution

Total contribution of a security or fund achevied over a specific period, it is not measured relative to a benchmark.

### Alpha

The risk-adjusted excess return relative to the benchmark, resulting from portfolio active management. It reflects the portion of the excess return that is not explained by systemic risk.

## **Average Coupon**

Defined as the average interest payment of portfolio's fixed income positions relative to their principal value.

## Average Rating

The average credit rating of all fixed income securities in the portfolio.

#### Beta

A measurement of the volatility of returns relative to the overall market beta equal to one. A security with beta higher (lower) than one has greater (lower) risk relative to the broad market.

#### Commitment

Represented by the sum of notional, or the sum of the commitments of individual derivatives after netting and hedging.

### Correlation

The degree to which two variables move together. The metric assumes values between -1 and 1. A positive (negative) correlation means that variables move in the same (opposite) direction(s). If there is no relationship between each other, the correlation will be close to zero.

#### **Effective Duration**

The relative sensitivity to an absolute change in the interest rates. More specifically, it gives the percentage change in instrument value if all interest rates are increased by an absolute of 1%.

#### **Effective Yield**

The weighted average of yields of the fund's investments, taking derivatives and dividend yield on equity securities into account. Each instrument's yield is calculated in its currency denomination. It is not a return expectation, but a snapshot of the rate of return of the fund's investments at current prices, yields and FX levels.

#### **Fund VaR**

The probability-based estimate of the minimum loss over a period of time (horizon), given a certain confidence level, presented as percentage of the assets under management of the fund.

#### Information ratio

A measure of risk-adjusted return that is defined as the excess annual return of the portfolio over its benchmark (active return) relative to the variability of that excess return (tracking error). It is used to assess the added value of the active management.

#### **Maximum Drawdown**

The largest loss measured from peak to trough until a new peak is attained. Note it only measures the size of the largest loss, without taking into consideration the frequency of large losses.

## **Modified Duration To Worst**

A measure of sensitivity of price to changes in the value of a bond in reponse to a change in interest rates, taking into account all call features.

#### NAV

Net Asset Value, the total value of a fund's assets less its liabilities.

## Ongoing charges

It is an estimate of the charges that excludes performance related fees and transaction costs including third party brokerage fees and bank charges on securities transactions.

#### Physical instruments

An item of economic, commercial or exchange value that has a material existence.

## Running Yield

Annualised rate of return calculated as the annual income (coupons) of an investment divided by its current market value

### **Spread Duration**

A measure of the sensitivity of the security price to changes in its credit spread. Credit spread is defined as the difference between the security yield and risk free benchmark yield.

## Tracking error

The volatility of the difference between the returns of an investment and its benchmark. The lower the number, the closer the fund's historic performance has followed the benchmark performance.

## Volatility

A statistical measure of the fluctuations of a security's price. It can also be used to describe fluctuations in a particular market. High volatility is an indication of higher risk

#### Year To First Call

The number of years until the next call date, in bond with embedded options.

#### **Year To Maturity**

Amount of time, in years, until a bond reaches maturity and repays its principal.

```
The sub-funds mentioned are part of Nordea 1, SICAV, an open-ended Luxembourg-based investment company (Société d'Investissement à Capital Variable), validly formed and existing in accordance with the laws of Luxembourg and with European Council Directive 2009/65/EC of 13 July 2009. This document is advertising material and does not disclose all relevant information concerning the presented sub-funds. Any investment decision in the sub-funds should be made on the basis of the current prospectus and the Key Information Document (KID), which are available, along with the current annual and semi-annual reports, electronically in English and in the local language of the market where the mentioned SICAV is authorised for distribution, without charge upon request from Nordea Investment Funds S.A., 5c2, use de Neudorf, P.O. Box 782, L-2017 Luxembourg, from the local representatives or information agents, or from our distributors as well as on www.nordea.lu. Investments in derivative and foreign exchange transactions may be subject to significant fluctuations which may affect the value of an investment. Investments in Emerging Markets involve a higher element of risk. The value of your investment can go up and down, and you could lose some or all of your invested money. Investments in equity and debt instruments issued by banks could bear the risk of being subject to the bail-in mechanism (meaning that equity and debt instruments could be written down in order to ensure that most unsecured creditors of an institution bear appropriate losses) as foreseen in EU Directive 2014/59/EU. For further details of investment risks associated with these sub-funds, please refer to the relevant Key Information Document (KID), available as described above. The investment promoted concerns the acquisition of units or shares in a sub-fund, not in any given underlying asset such as shares of a company, as these are only the underlying assets owned by the fund. Nordea Investment Funds S.A. has decided to bear the cost for research, i.e. 
   Information and does not make any investment recommendations. A summary of investor rights is available in English through the following link: https://www.hordea.lu/documents/summary-of-investors-rights/SOIR_eng_INT_pdf/. Nordea Investment Funds S.A. may decide to terminate the arrangements made for the marketing of its sub-funds in any respective EU-country of distribution in accordance with Article 93a of Directive 2009/65/EC. Published by Nordea Investment Funds S.A., 562, rue de Neudorf, P.O. Box 782, L-2017 Luxembourg, which is authorized by the Commission de Surveillance du Secteur Financier in Luxembourg. Further information can be obtained from your financial advisor. He/she can advise you independently of Nordea Investment Funds S.A. Please note that all sub funds and share classes might not be available in your country of jurisdiction. Additional information for investors in Switzerland: The Swiss Representative and Paying Agent is BNP Paribas, Paris, Zurich branch, Selnaustrasse 16, 8002 Zurich, Switzerland. Additional information for investors in Germany: The
   Nordea 1, SICAV is registered in Germany. A hard copy of the above-mentioned fund documentation is also available at Nordea Investment Funds S.A. Additional information for investors in Austria: The Facility Agent in Austria is Erste Bank der österreichischen Sparkassen AG, Am Belvedere 1, 1100 Vienna, Austria. Additional information for investors in the Netherlands: Nordea 1, SICAV is a Luxembourg Undertaking for Collective Investment in Transferable Securities (UCITS) registered in the Netherlands in the register kept by the AFM, and as such is allowed to offer its shares in the Netherlands. The AFM register can be consulted via www.afm.nl/register. Additional information for investors in France: With the authorisation of the AMF the shares of the sub-funds of Nordea 1, SICAV may be distributed in France. Centralising Correspondent in France is CACEIS Bank, located at 89-91 rue Gabriel Peri, 92120 Montrouge,
the shares of the sub-funds of Nordea 1, SICAV may be distributed in France. Centralising Correspondent in France is CACEIS Bank, located at 89-91 rue Gabriel Peri, 92120 Montrouge, France. Investors are advised to conduct thorough research before making any investment decision. Additional information for investors in Belgium: The Nordea 1, SICAV is registered in Belgium. Financial Service Agent responsibilities have been assumed by Nordea Investment Funds S.A. And copy of the above-mentioned fund documentation is available upon demand free of charge from the management company Nordea Investment Funds S.A. (562, rue de Neudorf, L-2017 Luxembourg, Grand Duchy of Luxembourg) or on the website: www.nordea.be. Additional information for investors in Spain: Nordea 1, SICAV is duly registered in the CNMV official registry of foreign collective investment institutions (entry no. 340) as authorised to be marketed to the public in Spain. The Depositary of the SICAV's assets is, J.P. Morgan Bank Luxembourg S.A. In Spain, any investment must be made through the authorised distributors and on the basis of the information contained in the mandatory documentation that must be received from the SICAV's authorised distributor prior to any subscription. The Representative Agent is Allfunds Bank S.A.U., C/ de los Padres Dominicos, 7, 28050 Madrid, Spain. A complete list of the authorised distributors is available in the CNMV's webpage (www.cnmv.es). Additional information for investors in Portugal: The Management Company of the SICAV, Nordea Investment Funds, S.A., and the Depositary of the SICAV's assets, J.P. Morgan Bank Luxembourg S.A., are validly formed and existing in accordance with the laws of Luxembourg and authorized by the Commission de Surveillance du Secteur Financier in Luxembourg. The Paying Agent in Portugal is BEST - Banco Electrónico de Serviço Total, S.A., duly incorporated under the laws of Portugal and registered with the CMVM as a financial intermediary. Additional information for investors in Italy: Fund d
 Intermediany. Additional information for investors in italy: Fund occumentation as listed above is also available in italy from the distribution agents in Italy, grouped by homogenous category, is available from the distributors themselves or from the Paying Agents: State Street Bank International GmbH – Succursale Italia, Allfunds Bank S.A.U. – Succursale di Milano, Société Générale Securities Services S.p.A., Banca Sella Holding S.p.A, Banca Monte dei Paschi di Siena S.p.A., CACEIS Bank S.A., Italian Branch and on the website www.nordea.it. Any requests for additional information should be sent to the distributors. Before investing, please read the prospectus and the KID carefully. We recommend that you read the most recent annual financial statement in order to be letter informed about the fund's investment policy. The prospectus and KID for the sub-funds have been published with Consob. For the isk profile of the mentioned sub-funds, please refer to the fund prospectus. Additional information for investors in Ireland: The Facilities Agent is Maples
   Fund Services (Ireland) Limited, 32 Molesworth Street, D02 Y512 Dublin 2, Ireland. Additional information for investors in Sweden: The Paying Agent is Nordea Bank Abp, Swedish Branch, Smålandsgatan 17, 105 71 Stockholm, Sweden. Additional information for investors in Denmark: The Representative Agent is Nordea Danmark, Filial af Nordea Bank Abp, Finland, Grønjordsvej 10, Postbox 850 0900 Copenhagenc, Denmark. A hard copy of the above-mentioned fund documentation is available here. Additional information for investors in Norway: The Nordea 1, SICAV is registered in Norway. Additional information for investors in Finland. Is registered in Finland. Additional information for investors in Latvia: The Representative Agent is Luminor Bank AS, 62 Skanstes iela 12, 1013 Riga, Latvia. Additional information for investors in Estonia: The Representative Agent in Estonia is
   Luminor Bank AS, Livalaia 45, 10145 Tallinn, Estonia. Additional information for investors in Lithuania: The Representative Agent in Lithuania is Luminor Bank AB, Konstitucijos pr. 214 03601 Vilnius, Lithuania. Shareholders must evaluate possible investment risks and take this into consideration when making investment decisions. Additional information for investors in
 Pazzli: This is a strictly privileged and confidential document for the purposes of a potential investment in foreign securities on a one-on-one basis with potential investors with a pre-existing relationship with Nordea Investment Funds S.A. This document contains information addressed only to a specific individual and is not intended for distribution to, or use by, any other person. This document (i) is provided for informational purposes only, (ii) should not be construed in any manner as any solicitation or offer to buy or sell any securities or any related financial instruments, (iii) should not be construed in any manner as a public offer of any securities or any related financial instruments, and (iv) and will be addressed to a potential investor with restrict access of information. Neither Nordea Investment Funds S.A nor Nordea 1, SICAV have been, and will not be, registered with the Brazilian Securities Commission (Comissão de Valores Mobiliários - CVM). Nordea 1, SICAV must not be offered or sold in Brazil except in circumstances which do not constitute a public offering or distribution under Brazilian laws and regulations.
   Modilianos - CVM). Nordea 1, SICAV must not be offered of sold in Brazil except in circumstances which do not constitute a public offering, placement or distribution, as defined under Brazilian laws and regulations, of securities in Brazil, is not legal without prior registration under Law No. 6,385 of December 7, 1976, as amended. Documents relating to the offering of the Nordea 1, SICAV, as well as information contained therein, must not be supplied to the general public in Brazil (as the offering of the Nordea 1, SICAV is not a public offering of securities in Brazil) or used in connection with any offer for subscription or sale of the Nordea 1, SICAV to the general public in Brazil (horsetors within Brazil studies) and regulations or any exemption there from. Additional information for investors in Canada: For further information please refer to the Canadian Information Statement, Canadian Marketing Legend and Notification to Canadian Clients. Additional information for investors in Chile: Some of the
information please refer to the Canadian Information Statement, Canadian Marketing Legend and Notification to Canadian Clients. Additional Information for Investors in Chile: Some of the share classes within the Nordea 1, SICAV have been registered in the Registry of Foreign Securities of the Commission for the Financial Market, with Certificate No. 697 of that entity. Chile NAM SpA, Av. Vitacura 2670, Piso 15, Las Condes, Santiago Chile, Chile. Please note that not all share classes are available in Chile. The above mentioned offering documents and the list of shares registered are available upon request to Nordea Investment Funds S.A. or from our service agent Larrain Vial Activos S.A. Administradora General de Fondos, El Bosque Norte Av. 0177, 3rd floor, Santiago, Chile. For non-registered shares: (i) the offer is made pursuant to the CMF Rule 336; (ii) the offer deals with securities that are not registered in the Securities Registry (Registro de Valores) or in the Foreign Securities Registry (Registro de Valores Extranjeros) kept by the CMF, which are, therefore, not subject to the supervision of the CMF; (iii) given that the securities are not registered, there is no obligation for the issuer to disclose in Chile public information about said securities; and (iv) the securities may not be publicly offered as long as they are not registered in the corresponding Securities Registry. It conforms to the General Ruling no. 336, as amended, issued by the Comisión para el Mercado Financiero de Chile (the "CMF") on June 27th, 2012 ("Safe Harbour Regulation" or "SHR"). Some of the share classes mentioned within this document are not registered with the CMF. As long as the sub-funds mentioned within this document are not registered with the CMF. As long as the sub-funds mentioned within this document are not registered with the CMF. Additional information for investors in Uruguay. The sale of the shares qualifies as a private placement pursuant to section 2 of Uruguayan law 18, 627. The shares must not be offered o
Peru: The Nordea 1, SICAV have not and will not be registered in the Public Registry of the Capital Market (Registro Público del Mercado de Valores) regulated by the Superintendencia del Mercado de Valores - "SMV"). Therefore, neither this document, nor any other document related to the program has been submitted to or reviewed by the SMV. The securities will be placed through a private offer aimed exclusively at institutional investors. Persons and/or entities that do not qualify as institutional investors should refrain from participating in the private offering of the securities. Nordea Investment Funds S.A. and the fund: (i) are subject to the laws and jurisdiction of Luxembourg, and (ii) are not regulated or supervised by any Peruvian entity or government authority. Information for US offshore investors: This sub-fund is not authorized for public distribution in the United States of America. This document and the information contained herein is for relevant investors only and shall not be distributed to retail investors. Clients of advisory business do not qualify as qualified investors and shall not be offered this product prior to registration for public offering. Source (unless otherwise stated): Nordea Investment Funds S.A. This document may not be reproduced or circulated without prior permission. Reference to companies or other investments mentioned within this document should not be construed as a recommendation to the investor to buy or sell the same but is included for the purpose of illustration. The level of tay hearify and included for the purpose of
     illustration. The level of tax benefits and liabilities will depend on individual circumstances and may be subject to change in the future.
```