

Summary of fund objective

The Fund aims to generate income, together with long term capital growth. The Fund seeks to achieve its objective by investing primarily in investment grade (or unrated but deemed to be equivalent by the Investment Manager based on the issuer's credit rating which is rated as investment grade by an internationally recognised rating agency) Asian debt securities. For the full objectives and investment policy please consult the current prospectus.

Kev facts





Chris Lau Managed fund since July 2015

Managed fund since November 2021

(ß				
Norber Manag August	ed fund	since				
	class la ne 2012					
	al fund ne 2012		1			
Legal s Luxem	status bourg S	SICAV v		ITS sta	tus	
Share EUR	class c	urrenc	y			
Share Income	class t	уре				
Fund s	ize 1.19 m	n				
	D	nchma	-1, 2			
and 15	P Morg % Bloc	an JAC mberg	I Invest China	Treasur		
85% J and 15 Bank T Bloom	P Morg % Bloc otal Ref berg co	an JAC mberg turn Inc	I Invest China	Treasur		
85% J and 15 Bank T	P Morg % Bloc otal Ref berg co DE LX	an JAC mberg turn Inc	I Invest China	Treasur		
85% J and 15 Bank T Bloom IRFAAL ISIN co LU079	P Morg 5% Bloc otal Ref berg co DE LX DE LX 0de 47887:	an JAC Imberg turn Inc I de 36	I Invest China	Treasur		
85% J and 15 Bank T Bloom IRFAAL ISIN co LU079 Settler	P Morg % Bloc otal Ref berg co DE LX DE LX Dde 47887 ment da	an JAC omberg turn Inc o de 36 ate	I Invest China	Treasur		
85% J and 15 Bank T Bloom IRFAAL ISIN co LU079 Settler Trade I	P Morg % Bloc otal Rei berg co DE LX ode 47887 ment da Date + 3 ogstar I	an JAC omberg turn Inc o de 36 ate 3 Days	I Invest China dex (CN	Treasur		
85% J and 15 Bank T Bloom IRFAAE ISIN cc LU079 Settler Trade I Mornin * * *	P Morg % Bloc otal Rei berg co DE LX ode 47887. ment da Date + : mgstar I * mdicato	an JAC omberg turn Inc de 36 ate 3 Days Rating ^T	I Invest China dex (CN	Treasur	ry and F	

Invesco Asian Investment Grade Bond Fund A (EUR)-AD Shares

31 March 2024

This marketing communication is for Professional investors in Continental European countries as defined in the important information section. Investors should read the legal documents prior to investing. This document may also be used by financial intermediaries in the United States as defined in the important information section.

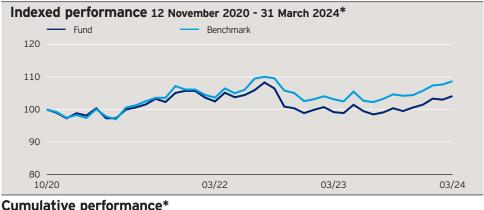
Investment risks

For complete information on risks, refer to the legal documents. The value of investments and any income will fluctuate (this may partly be the result of exchange rate fluctuations) and investors may not get back the full amount invested. Debt instruments are exposed to credit risk which is the ability of the borrower to repay the interest and capital on the redemption date. Changes in interest rates will result in fluctuations in the value of the fund. The fund uses derivatives (complex instruments) for investment purposes, which may result in the fund being significantly leveraged and may result in large fluctuations in the value of the fund. The fund may invest in distressed securities which carry a significant risk of capital loss. As a large portion of the fund is invested in less developed countries, you should be prepared to accept significantly large fluctuations in the value of the fund. The fund may invest in contingent convertible bonds which may result in significant risk of capital loss based on certain trigger events. The fund may invest in certain securities listed in China which can involve significant regulatory constraints that may affect the liquidity and/or the investment performance of the fund.

Fund Strategy

The fund aims to achieve stable long-term return by investing mainly in Investment Grade bonds in Asia. The fund manager believes Asian fixed income will benefit from robust Asia growth story and offer attractive valuation versus global peers. The fund will invest up to 20% in China onshore bonds to gain exposure in the second largest fixed income market in the world. The fund manager believes China onshore bonds offer good diversification and attractive yield, providing a good supplement to Asian USD bonds. The fund manager deploys both top-down and bottom up approach for portfolio construction.

Past performance does not predict future returns. Each period starts at the end of the indicated month. The first indicated month may not represent a full month and may start only on the launch/restructuring date indicated in the headline.



ournalative perio						
in %	YTD	YTQ	1 month	1 year	3 years	Since inception
Fund	2.60	2.60	1.05	4.96	3.72	4.12
Benchmark	2.80	2.80	0.96	5.40	8.60	8.71

Calendar year performance*

in %	2019	2020	2021	2022	2023
Fund	-	-	8.67	-6.46	2.61
Benchmark	-	-	8.92	-3.35	3.08
Standardised rolling 12 month performance*					


otunidarais	ica i viiiiių	,	i vii vii j		nanoc					
	03.14	03.15	03.16	03.17	03.18	03.19	03.20	03.21	03.22	03.23
in %	03.15	03.16	03.17	03.18	03.19	03.20	03.21	03.22	03.23	03.24
Fund	-	-	-	-	-	-	0.00	2.08	-3.20	4.96
Benchmark	-	-	-	-	-	-	0.00	3.57	-0.52	5.40

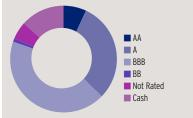
The performance data shown does not take account of the commissions and costs incurred on the issue and redemption of units. Returns may increase or decrease as a result of currency fluctuations. The investment concerns the acquisition of units in an actively managed fund and not in a given underlying asset.

Invesco Asian Investment Grade Bond Fund

A (EUR)-AD Shares 31 March 2024

Top 10 holdings*	(total holdings: 49)
Holding	%
United States Treasury Note/Bond 3.875 Aug 15 33	3.5
China Development Bank 4.040 Jul 06 28	2.7
Perusahaan Penerbit SBSN Indonesia III 4.400 Mar 01 28	2.6
China Government Bond 2.260 Feb 24 25	2.5
Shanghai Commercial Bank 6.375 Feb 28 33	2.3
Hutama Karya Persero 3.750 May 11 30	2.1
Bocom International Blossom 1.750 Jun 28 26	2.1
Pertamina Persero PT 6.450 May 30 44	1.9
PLDT 2.500 Jan 23 31	1.9
SMBC Aviation Capital Finance DAC 5.700 Jul 25 33	1.8





Geographical weightings of the fund in %*



NAV and fees

Current NAV EUR 9.52
12 month price high EUR 9.83 (05/02/2024)
12 month price low EUR 9.11 (18/07/2023)
Minimum investment ⁴ EUR 1,000
Entry charge Up to 5.00%
Annual management fee 0.9%
Ongoing charges ⁵ 1.22%

Sector weightings*

	in %
Corporate	37.6
Financials	22.2
Industrial	13.9
Utility	1.5
Non-US Govt/Agency	45.5
Treasuries	3.5
Cash	13.3

Geographical weightings*

:- 0/

	in %
China	28.6
Indonesia	11.7
Hong Kong	8.6
South Korea	5.2
Philippines	5.2
Singapore	5.2
India	5.0
Australia	3.5
Others	13.6
Cash	13.3

Maturity distribution*

in %	
0-3 years	33.3
3-7 years	32.5
7-10 years	17.7
10-15 years	1.8
15+ years	14.7

Duration distribution*

(average duration: 4.3)

in %	
0-1 year	19.3
1-3 years	23.6
3-5 years	22.5
5-7 years	16.9
7-10 years	8.3
10-20 years	9.4

Credit ratings*

(average rating: A-)

	in %
AA	6.9
Α	30.4
BBB	43.0
BB	0.9
Not Rated	5.4
Cash	13.3
Yield %*	
Gross Current Yield	3.58
Gross Redemption Yield	4.88

Source: *Invesco. Costs may increase or decrease as result of currency and exchange rate fluctuations. Consult the legal documents for further information on costs. Portfolio weightings and allocations are subject to change. The weightings for each breakdown are rounded to the nearest tenth or hundredth of a percent; therefore, the aggregate weights for each breakdown may not equal 100%. A discretionary cap on multiple components of the total costs is maintained. This discretionary cap may positively impact the performance of the Share Class.

Important Information

¹The Original Fund Launch date relates to the previous fund named: Invesco Renminbi Fixed Income Fund, which was renamed to Invesco Asian Investment Grade Bond Fund on 12 November 2020 and the track record restarted on that date. ²Previous Benchmark: Markit iBoxx ALBI China Offshore up to 12 November 2020. 80% JPM JACI Investment Grade Index and 20%

Bloomberg Barclays China Treasury and Policy Bank Total Return Index up to 7 April 2021.

³The Risk Indicator is subject to change and is correct based on the data available at the time of publication.

⁴The minimum investment amounts are: USD 1,500 / EUR 1,000 / GBP 1,000 / CHF 1,500 / SEK 10,000. Please contact us or refer to the most up to date Prospectus for details of minimum investment amounts in other currencies.

⁵The Ongoing Charges figure includes the annual management fee and other administrative or operating costs. It is a percentage of the value of your investment per year. This is an estimate based on actual costs over the last year. It excludes portfolio transaction costs except in the case of an entry or exit charge paid by the Fund when buying or selling shares/units in another fund.

This marketing communication is exclusively for use by Professional investors in Continental Europe. This communication may also be used by financial intermediaries in the United States as defined below. It is not intended for and should not be distributed to the public. For the purpose of the distribution of this document, Continental Europe is defined as Austria, Belgium, Switzerland, Germany, Spain, Finland, France, Italy, Luxembourg, Netherlands. By accepting this material, you consent to communicate with us in English, unless you inform us otherwise. Data as at 31 March 2024, unless otherwise stated.

This is marketing material and not financial advice. It is not intended as a recommendation to buy or sell any particular asset class, security or strategy. Regulatory requirements that require impartiality of investment/investment strategy recommendations are therefore not applicable nor are any prohibitions to trade before publication. Views and opinions are based on current market conditions and are subject to change. The yield shown is expressed as a % per annum of the current NAV of the fund. It is an estimate for the next 12 months, assuming that the fund's portfolio remains unchanged and there are no defaults or deferrals of coupon payments or capital repayments. The yield is not guaranteed. Nor does it reflect any charges. Investors may be subject to tax on distributions. For information on our funds and the relevant risks, refer to the Key Information Documents/Key Investor Information Documents (local languages) and Prospectus (English, French, German, Spanish, Italian), and the financial reports, available from www.invesco.eu. A summary of investor rights is available in English from www.invescomanagementcompany.lu. The management company may terminate marketing arrangements. Not all share classes of this fund may be available for public sale in all jurisdictions and not all share classes are the same nor do they necessarily suit every investor.

© 2024 Morningstar. All rights reserved. The information contained herein: (1) is proprietary to Morningstar and/or its content providers; (2) may not be copied or distributed; and (3) is not warranted to be accurate, complete or timely. Neither Morningstar nor its content providers are responsible for any damages or losses arising from any use of this information.

Issued by Invesco Management S.A., President Building, 37A Avenue JF Kennedy, L-1855 Luxembourg, regulated by the Commission de Surveillance du Secteur Financier, Luxembourg. Switzerland: Issued in Switzerland by Invesco Asset Management (Schweiz) AG, who act as representative for the funds distributed in Switzerland. Paying agent in Switzerland: BNP PARIBAS, Paris, Zurich Branch, Selnaustrasse 16 8002 Zürich. The Prospectus, Key Information Document, and financial reports may be obtained free of charge from the Representative. The funds are domiciled in Luxembourg. Additional information for financial intermediaries in the United States: This document is intended for distribution to US financial intermediaries for informational purposes and in relation to their activities with offshore clients only. The Funds are not registered under any US securities law, and may not be offered or sold directly or indirectly in the US, its territories or possessions, nor to any US persons, citizens or residents. The Fund must not be marketed on US soil. Issued in the US by Invesco Distributors, Inc., 11 Greenway Plaza, Suite 1000, Houston, Texas 77046, USA. Invesco Distributors, Inc. is the appointed US sub-distributor of the Invesco Funds SICAV. All entities are indirect, wholly owned subsidiaries of Invesco Ltd.

SFDR (Sustainable Finance Disclosure Regulation)

The Fund complies with Article 8 with respect to the EU's Sustainable Finance Disclosure Regulation*. As such, the fund promotes, among other characteristics, environmental or social characteristics or a combination of those characteristics. In addition, the companies in which the fund invests follow good governance practices. *Regulation (EU) 2019/2088 on sustainability - related disclosures in the financial services sector.

Exclusion Framework

The Fund embeds an exclusionary framework to specific activities based on UN Global Compact, severe governmental sanctions, revenue thresholds for certain activities linked to environmental and/or social criteria, as well as ensuring that companies follow good governance practices. The list of activities and their thresholds are listed below. For further details on the exclusion framework and characteristics applied by the fund please refer to the website of the manager https://www.invescomanagementcompany.lu:

UN Global Compact	- Non-Compliant
Country sanctions	- Sanctioned investments are prohibited*
Controversial weapons	 0% of revenue including companies involved in the manufacture of nuclear warheads or whole nuclear missiles outside of the Non-Proliferation Treaty (NPT)
Coal	 Thermal Coal extraction: >=5% of revenue Thermal Coal Power Generation: >=10% of revenue
Unconventional oil & gas	- >= 5% of revenue on each of the following: Artic oil & gas exploration; Oil sands extraction; Shale energy extraction;
Торассо	 Tobacco Products production: >=5% of revenue Tobacco related products and services: >=5% of revenue
Others	- Recreational cannabis: >=5% of revenue
Good governance	- Ensure that companies follow good governance practices in the areas of sound management structures, employee relations, remuneration and tax compliance
Sovereign Exclusions	- Sovereign issuers rated E (on a scale of A-E) by the investment manager's qualitative assessment

*At Invesco we continuously monitor any applicable sanctions, including those imposed by the UN/US/EU and UK. These sanctions may preclude investments in the securities of various governments/regimes/entities and as such will be included in our compliance guidelines and workflows (designed to ensure compliance with such sanctions). The wording of international sanctions is something that we pay particular attention to as there are occasions where sanctions can exist in limited form, for example allowing investments in the secondary market. In addition to sanctions targeting entire countries, there are other thematic regimes, which may focus for example on human rights, cyber attacks, terrorist financing and corruption, which may apply to both individuals and/or entities/corporations.

Any investment decision should take into account all the characteristics of the fund as described in the legal documents. For sustainability related aspects, please refer to: https://www.invescomanagementcompany.lu/lux-manco/literature.

Invesco's Commitment to ESG

Invesco has an investment-led ESG approach. We provide a comprehensive range of ESG-focused capabilities that enable clients to express their values through investing. We also integrate financially material ESG considerations across our investment platform, taking into account critical factors that help us deliver strong outcomes to clients.