BLACKROCK GLOBAL FUNDS

BGF Euro Short Duration Bond Fund Class D3RF

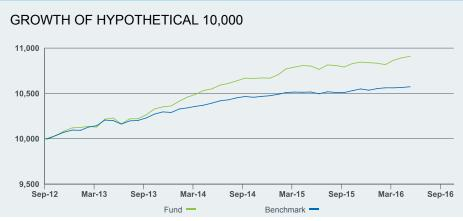
BLACKROCK[®]

Hedged GBP MAY 2016 FACTSHEET

Unless otherwise stated, Performance, Portfolio Breakdowns and Net Asset information as at: 31-May-2016. All other data as at 11-Jun-2016. For Investors in the UK. Investors should read the Key Investor Information Document and Prospectus prior to investing.

FUND OVERVIEW

The Fund aims to maximise the return on your investment through a combination of capital growth and income on the Fund's assets. The Fund invests at least 80% of its total assets in fixed income (FI) securities. The FI securities may be issued by governments and government agencies of, and companies and supranationals domiciled in countries inside or outside of the Eurozone.



Share Class performance displayed in GBP and Benchmark performance displayed in EUR. Source: BlackRock. Performance is shown on a net asset value basis, with gross income reinvested. Past performance is not a guide to future performance.

CUMULATIVE & ANNUALISED PERFORMANCE

	Cumulative (%)				Annualised (% p.a.)			
	1m	3m	6m	YTD	1 Year	3 Years	5 Years	Since Inception
Share Class	0.14%	0.84%	0.58%	0.63%	0.98%	2.17%	N/A	2.38%
Benchmark	0.08%	0.11%	0.23%	0.36%	0.55%	1.21%	N/A	1.52%
Quartile Rank	N/A	N/A	N/A	N/A	N/A	N/A	N/A	N/A

12 MONTH PERFORMANCE PERIODS - TO LAST QUARTER END

	31/3/2011- 31/3/2012	31/3/2012- 31/3/2013	31/3/2013- 31/3/2014	31/3/2014- 31/3/2015	31/3/2015- 31/3/2016	2015 Calendar Year
Share Class	N/A	N/A	3.58%	2.86%	0.71%	1.61%
Benchmark	N/A	N/A	2.10%	1.52%	0.45%	0.58%

Share Class performance is calculated on a Net Asset Value (NAV) basis, with income reinvested, in GBP, net of fees. Benchmark performance displayed in EUR. **Source: BlackRock. Past performance is not a guide to future performance and should not be the sole factor of consideration when selecting a product.**

Key Risks: All financial investments involve an element of risk. Therefore, the value of your investment and the income from it will vary and your initial investment amount cannot be guaranteed. The fund invests in fixed interest securities issued by companies which, compared to bonds issued or guaranteed by governments, are exposed to greater risk of default in the repayment of the capital provided to the company or interest payments due to the fund. The fund investments may be subject to liquidity constraints, which means that shares may trade less frequently and in small volumes. In certain cases, it may not be possible to sell the security at the last market price quoted or at a value considered to be fairest. The fund invests in fixed interest securities such as corporate or government bonds which pay a fixed or variable rate of interest (also known as the 'coupon') and behave similarly to a loan. These securities held. **(Continued on page 2)**

SYNTHETIC RISK & REWARD INDICATOR (SRRI) Lower Risk Higher Risk Potentially Lower Rewards Potentially Higher Rewards

4

5

6

7

2

1

3

KEY FACTS		
Asset Class		Fixed Income
Morningstar Category	у	Other Bond
Fund Launch Date		04-Jan-1999
Share Class Launch	Date	20-Sep-2012
Fund Base Currency		EUR
Share Class Currence	у	GBP
Total Fund Size (M)		8,949.37 EUR
Benchmark	Barclay	/s Euro Aggregate 1-3
	Ye	ars, 500 MM Minimum
Domicile		Luxembourg
Fund Type		UCITS
ISIN		LU0827891978
Bloomberg Ticker		BGESD3G
Distribution Type		Monthly
Minimum Initial Inves	stment	100,000 USD*
* or currency equivalent		

PORTFOLIO MANAGER(S)

Michael Krautzberger (Since: 01 Jan 2015) Christopher Allen (Since: 01 Jan 2015)

TOP HOLDINGS (%)

-	-	•			
ITALY F	REPUBLIC	OF (GOVEI	RNMENT) Re	egS	
2.25 04	/22/2017				4.22
ITALY (REPUBLIC	OF) RegS	2.55 10/22/2	016	3.14
PORTU	GAL (REP	UBLIC OF)	4.75 06/14/2	019	2.33
IRELAN	ID (REPUE	BLIC OF) 5 1	0/18/2020		2.31
SPAIN	KINGDON	1 OF) 0.55 1	1/30/2019		2.27
ITALY (REPUBLIC	OF) RegS	2.15 11/12/2	017	2.13
PORTU	GAL (REP	UBLIC OF)	2.2 10/17/20	22	1.86
PORTU	GAL (REP	UBLIC OF)	4.8 06/15/20	20	1.72
ITALY (REPUBLIC	OF) 1.5 08	/01/2019		1.47
ITALY (REPUBLIC	OF) 0.3 10	/15/2018		1.30
Total of	f Portfolio				22.75
Holding	e subject to	change			

Holdings subject to change





Key Risks Continued: The fund(s) may invest in structured credit products such as asset backed securities ('ABS') which pool together mortgages and other debts into single or multiple series credit products which are then passed on to investors, normally in return for interest payments based on the cash flows from the underlying assets. These securities have similar characteristics to corporate bonds but carry greater risk as the details of the underlying loans is unknown, although loans with similar terms are typically packaged together. The stability of returns from ABS are not only dependent on changes in interest-rates but also changes in the repayments of the underlying loans as a result of changes in economic conditions or the circumstances of the holder of the loan. These securities can therefore be more sensitive to economic events, may be subject to severe price movements and can be more difficult and/or more expensive to sell in difficult markets.

SECTOR BREAKDOWN (%)

	,		
	Fund	Benchmark	Active
Government	42.27	56.90	-14.62
Corporates	28.46	15.34	13.13
Covered	9.16	9.17	-0.01
Government Related	8.13	18.60	-10.47
Securitized	6.42	0.00	6.42
Cash and Derivatives	5.55	0.00	5.55
Corporates Covered Government Related Securitized	28.46 9.16 8.13 6.42	15.34 9.17 18.60 0.00	13.13 -0.01 -10.47 6.42

Negative weightings may result from specific circumstances (including timing differences between trade and settlement dates of securities purchased by the funds) and/or the use of certain financial instruments, including derivatives, which may be used to gain or reduce market exposure and/or risk management. Allocations are subject to change.

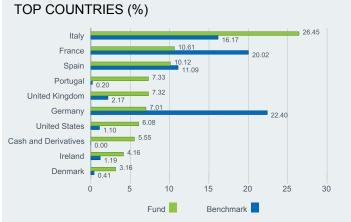
PORTFOLIO CHARACTERISTICS	
Effective Duration (years)	1.77
Nominal Weighted Average Life (WAL)	3.28 yrs
Yield to Worst (%)	0.42

FEES AND CHARGES

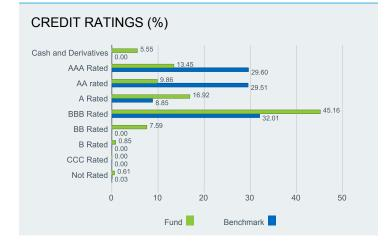
5.00% 0.00% 0.55% 0.00%

DEALING INFORMATION

Settlement	Trade date + 3 days
Dealing Frequency	Daily, forward pricing basis



Geographic exposure relates principally to the domicile of the issuers of the securities held in the product, added together and then expressed as a percentage of the product's total holdings. However, in some instances it can reflect the country where the issuer of the securities carries out much of their business.



GLOSSARY

Effective Duration: A measure of price sensitivity of a bond to changes in interest rates. The Modified Duration of the fund is calculated as the average of the underlying bonds' modified duration values, adjusted to take account of their relative weight (size) within the fund. Ongoing Charge: is a figure representing all annual charges and other payments taken from the

fund. Quartile Rank: categorises a fund into four equal bands based on their performance over a specified period within the relevant Morningstar's sector. The top or first quartile contains the top 25% of funds, through to the bottom or 4th quartile which contains the bottom 25% of funds.

SRRI: is a value based on the volatility of the fund, which gives an indication of the overall risk and reward profile of the Fund.





k.investor@blackrock.com

Nominal Weighted Average Life (WAL): A bond's maturity is the length of time until the principal amount of the bond is to be repaid. WAL of the fund is calculated as the average of the underlying bonds' maturities, adjusted to take account of their relative weight (size) within the fund.

Yield To Worst: The lowest potential yield that can be received on a bond without the issuer actually defaulting. The yield to worst is calculated by making worst-case scenario assumptions on the issue by calculating the returns that would be received if provisions are used by the issuer. **Performance Fee:** is charged on any returns that, subject to a High Water Mark, the Fund achieves above it's performance fee benchmark. Please refer to the Prospectus for further information.



BlackRock Global Funds (BGF) is an open-ended investment company established in Luxembourg which is available for sale in certain jurisdictions only. BGF is not available for sale in the U.S. or to U.S. persons. Product information concerning BGF should not be published in the U.S. It is recognised under Section 264 of the Financial Services and Markets Act 2000. BlackRock Investment Management (UK) Limited is the UK distributor of BGF. Most of the protections provided by the UK regulatory system, and the compensation under the Financial Services Compensation Scheme, will not be available. A limited range of BGF sub-funds have a reporting fund status A sterling share class that seeks to comply with UK Reporting Fund Status requirements. Subscriptions in BGF are valid only if made on the basis of the current Prospectus, the most recent financial reports and the Key Investor Information Document, which are available on our website. Prospectuses, Key Investor Information Documents and application forms may not be available to investors in certain jurisdictions where the Fund in question has not been authorised. Issued by BlackRock Investment Management (UK) Limited (authorised and regulated by the Financial Conduct Authority). Registered office: 12 Throgmoton Avenue, London, EC2N 2DL. Registered in England No. 2020394. Tel: 020 7743 3000. For your protection, telephone calls are usually recorded. BlackRock is a trading name of BlackRock Investment Management (UK) Limited. © 2016 BlackRock, Inc. All Rights reserved. BLACKROCK, SO WHAT DO I DO WITH MY MONEY and the stylized i logo are registered and unregistered trademarks of BlackRock, Inc. or its subsidiaries in the United States and elsewhere. All other trademarks are those of their respective owners. © 2016 Morningstar. All Rights Reserved. The information, data, analyses, and opinions contained herein (1) include the proprietary information of Morningstar, (2) may not be copied or redistributed, (3) do not constitute investment advice offered by Morningstar, (4

