GAM Emerging Bond B EUR Hdg Acc

Marketing Material - Data as of 31.03.2024 NAV per share EUR 101.65

Fund description

Investment objective and overview

The fund invests predominantly in emerging-market bonds denominated in USD. The fund is suitable for investors with a high risk tolerance as an additional component in a globally diversified portfolio. It is suitable, in particular, for investors who wish to benefit from emerging markets' improved debtor quality and are interested in higher bond yields but can accept correspondingly higher volatility.

The Fund invests broadly across various bond categories, currencies and countries, in accordance with its flexible investment strategy.

The Fund invests in a broadly diversified bond universe and seeks various opportunities for returns.

The Fund gives investors easy access to emerging markets corporate bonds, which may offer attractive potential returns in various countries and

The objective is to identify the potential investments that, in the Investment manager's opinion, are attractive and could generate positive opportunities for investors

A highly qualified and experienced management team actively manages the Fund.

Risk factors

Capital at Risk: all financial investments involve an element of risk. Therefore, the value of the investment and the income from it will vary and the initial investment amount cannot be guaranteed.

Counterparty / Derivatives Risk: if a counterparty to a financial derivative contract were to default, the value of the contract, the cost to replace it and any cash or securities held by the counterparty to facilitate it, may be lost.

Credit Risk / Debt Securities: bonds may be subject to significant fluctuations in value. Bonds are subject to credit risk and interest rate risk. Credit Risk / Non-Investment Grade: non-investment grade securities, which will generally pay higher yields than more highly rated securities, will

be subject to greater market and credit risk, affecting the performance of the Fund.

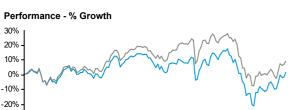
Currency Risk: the value of investments in assets that are denominated in currencies other than the base currency will be affected by changes in the relevant exchange rates which may cause a decline.

Interest Rate Risk: a rise or fall in interest rates causes fluctuations in the value of fixed income securities, which may result in a decline or an increase in the value of such investments.

Market Risk / Emerging Markets: emerging markets will generally be subject to greater political, market, counterparty and operational risks. List Not Exhaustive: This list of risk factors is not exhaustive. Please refer to the relevant Fund's Prospectus.

Fund performance

Performance in %	Cumulative						Annualised			
	YTD	1M	3M	1Y	3Y	5Y	Since launch	3Y	5Y	Since launch
Fund	1.78	3.29	1.78	13.41	-7.91	-6.07	1.65	-2.71	-1.24	0.14
Benchmark	1.64	1.98	1.64	8.94	-10.16	-6.41	9.31	-3.51	-1.32	0.77
Rolling performance										
Mar - Mar (%)		2019 - 2	020	2020 - 2	2021	2021 - 20)22	2022 - 2023	20	023 - 2024
Fund		-10).99	1-	4.59	-8	.54	-11.21		13.41
Benchmark		-7	7.93	1	3.14	-8	.43	-9.94		8.94



Dec 16

Dec 18

Dec 20

Statistic	Fund	Benchmark
Annualised standard deviation (%)	13.32	10.93
Beta	1.14	n.a.
Correlation	0.93	n.a.
Sharpe ratio**	-0.31	-0.45
Tracking error (%)	5.02	n.a.
* Computed over 3 years		
**Risk free rate is Average EUR 1 Month		

Portfolio statistics

Deposit Rate

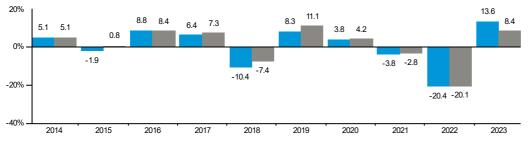
Fund statistics*

Statistic	Fund	Benchmark
Average maturity in years	19.26	
Modified duration	7.30	n.a.
Yield to maturity (%)	5.78	

Calendar year performance in %

Dec 14

Dec 12



Dec. 22

Risk profile

Lower risk	Higher risk			
Typically lower reward	Typically higher rewards			
1 2 3	4 5 6 7			

Fund facts

Fund management company: GAM (Luxembourg)

Investment management company: GAM International Management Limited
Fund managed by: Paul McNamara Legal structure: SICAV (LU) - Partie I Domicile: Luxembourg

Benchmark: JPM EMBI Global Diversified Index Hedged in EUR

IA Sector: Global Emerging Markets Bond - Hard

Currency Inception date of the fund: 20.10.1997 Inception date of the class: 06.09.2012

Total fund assets: EUR 42.26 m Base currency of the class: EUR

Currency hedging: hedged against base currency Dealing day: Daily

Subscriptions (Cut off): Daily (15:00 CET) Redemptions (Cut off): Daily (15:00 CET) Management fee: 1.20%

Please see the current fund prospectus for

further details on fees and charges. Ongoing charge: 1.40%, 31.12.2023

ISIN: LU0806867908 Bloomberg: JBBEMBE LX Valoren: 19049941 WKN: A1J1RR

Data sources: RIMES, Bloomberg

Contact details

GAM (Luxembourg) S.A Grand-Rue 25 1661 Luxembourg Tel: +352 26 48 44 01

For updates on this fund see www.gam.com. Access may be subject to certain restrictions

Key to charts and tables:

Fund: GAM Emerging Bond B EUR Hdg Acc Benchmark: JPM EMBI Global Diversified Index Hedged in EUR

Past performance is not an indicator of future performance and current or future trends. The performance values refer to the net asset value and are calculated without the commission and costs incurred on issue, redemption or swapping (e.g. transaction and custody costs of the investor). The fund does not include the security of capital which is characteristic of a deposit with a bank or building society. The indications are based on figures denominated in EUR. If this currency is different from the currency of the country in which the investor is resident, the return may increase or decrease as a of currency fluctuations. Indices cannot be purchased directly.

Before subscribing, please read the prospectus and the KIID which are available at www.gam.com or from your distributor.

Benchmark: Until 01.12.2020 JP Morgan Emerging Market Bond Index Global Modified duration/Yield to maturity exclude defaulted bonds

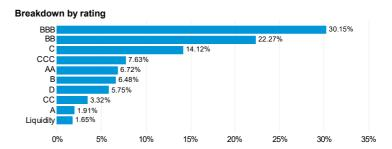




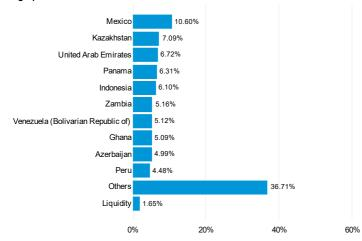
Asset allocation

Top 10 holdings

Name	% of Fund
KazMunayGas National Co JSC 6.375% 24/10/2048	6.10
Republic of Azerbaijan International Bond 5.125% 01/09/2029	4.99
Petroleos Mexicanos 6.95% 28/01/2060	4.76
Panama Government International Bond 9.375% 01/04/2029	4.57
Peruvian Government International Bond 3.6% 15/01/2072	4.48
Indonesia Government International Bond 5.95% 08/01/2046	4.30
Republic of South Africa Government International Bond 7.3%	3.89
Zambia Government International Bond 8.97% 30/07/2027	3.70
Abu Dhabi Government International Bond 3.875% 16/04/2050	3.57
Venezuela Government International Bond 0% 31/12/2199	3.41
Total	43.77



Geographic breakdown



Allocations and holdings are subject to change. Past performance is not an indicator of future performance and current or future trends.

Breakdown by rating: Based on a GAM composite rating which is calculated using an average of various ratings. If the average does not correspond to one of the available categories (e.g. average between AA/AA-/A), the lower rating is used (adjusted downward).

Glossary

Average maturity in years: Average maturity calculates the average maturity period for all the bonds in a portfolio.

Modified duration: a risk indicator that measures the effect of price fluctuations on a bond issue or a portfolio of bond issues.

Ongoing charge: the ongoing charge is a measure of the annual expenses incurred by a fund and is expressed as a percentage. It allows an accurate comparison of the costs of funds from different companies to be made.

Risk rating: The summary risk indicator is a combination of a market risk measure and credit risk measure. The market risk measure is based on an annualized volatility measure, calculated over the last 5 years of history if available. Where 5 years' performance history is not available the data is supplemented by proxy fund, benchmark data or a simulated historical series as appropriate. This profile is determined using historical data, as such may not be a reliable indication for the future risk profile. The credit risk measure is assessing credit and concentration risk within the portfolio. The indicators are not guaranteed and may shift over time. The lowest category does not mean 'risk free'.

and may shift over time. The lowest category does not mean 'risk free'.

Yield to maturity (%): the yield to maturity is the average yield generated by an investment each year if it is held until expiry

Important legal information

Source: CAM, unless otherwise stated, (Where applicable and, unless otherwise noted, performance is shown net of fees, on a NAV to NAV basis). CAM has not independently verified the information from other sources and GAM gives no assurance, expressed or implicit, as to whether such information is accurate, trons complete. This document is not intended for distribution to rule value per source of the control of the control



20A, LT - 03502 Vilnius or at www.gam.com. LUXEMBOURG: The legal documents in English can be obtained free of charge, from GAM (Luxembourg) SA or on the internet at www.gam.com. NETHERLANDS: The English version of the prospectus and the Dutch version of the Putch version of the Putch version of the prospectus and the Dutch version of the Prospectus and the Norwegian version of the KIID can be obtained, free of charge, on the internet at www.gam.com. SPAIN: The legal documents can be obtained in English, respectively for the KIID in Spanish, free of charge, on the internet at www.gam.com. SPAIN: The legal documents can be obtained in English, respectively for the KIID in Spanish, free of charge, from the Paying Agent in Spain, ATL 12 Capital Inversiones A.V., SA., Montabla n.9, 28014 Madrid or on the internet at www.gam.com. SWEDEN: The English version of the prospectus and the Swedish version of the KIID can be obtained free of charge from the Paying Agent. In State of the Swedish version of the KIID can be obtained free of charge from the Swess Representative: Carne Global Fund Managers (Schweiz) AG, Beethovenstrasses 49, CH-8022 Zurich or on the internet at www.gam.com. Paying Agent is State Street Bank International GmbH, Munich, Zurich Branch, Beethovenstrasses 49, CH-8027 Zurich UNITED KINGDOM: As far as UCITS described herein are recognised schemes under section 264 of the Financial Services and Markets Act 2000: Copies of the legal documents can be obtained in English, free of charge, from the Facilities Agent GAM Stering Management Limited, 8 Finabury Circus, London EC2M 7GB (authorised and regulated by the FCA) or on the internet at www.gam.com. Investments in the funds are not protected by the Financial Services Compensation Scheme. HONG KONG: In Hong Kong, his material is in restricted to professional investors (as defined in the Securities and Futures Ordinance (Cap 571)) only. JAPAN: In Japan, the funds mentioned herein are not registered for public sale or private placement (except for some of the