Marketing Material - Data as of 31.03.2024

NAV per share EUR 108.39

Fund description

Investment objective and overview

The fund invests predominantly in emerging-market bonds denominated in USD. The fund is suitable for investors with a high risk tolerance as an additional component in a globally diversified portfolio. It is suitable, in particular, for investors who wish to benefit from emerging markets' improved debtor quality and are interested in higher bond yields but can accept correspondingly higher volatility.

Opportunities

The Fund invests broadly across various bond categories, currencies and countries, in accordance with its flexible investment strategy. The Fund invests in a broadly diversified bond universe and seeks various opportunities for returns.

The Fund gives investors easy access to emerging markets corporate bonds, which may offer attractive potential returns in various countries and sectors.

The objective is to identify the potential investments that, in the Investment manager's opinion, are attractive and could generate positive opportunities for investors.

A highly qualified and experienced management team actively manages the Fund.

Risk factors

Capital at Risk: all financial investments involve an element of risk. Therefore, the value of the investment and the income from it will vary and the initial investment amount cannot be guaranteed.

Counterparty / Derivatives Risk: if a counterparty to a financial derivative contract were to default, the value of the contract, the cost to replace it and any cash or securities held by the counterparty to facilitate it, may be lost.

Credit Risk / Debt Securities: bonds may be subject to significant fluctuations in value. Bonds are subject to credit risk and interest rate risk. Credit Risk / Non-Investment Grade: non-investment grade securities, which will generally pay higher yields than more highly rated securities, will be subject to greater market and credit risk, affecting the performance of the Fund.

be subject to greater market and credit risk, affecting the performance of the Fund. **Currency Risk:** the value of investments in assets that are denominated in currencies other than the base currency will be affected by changes in the relevant exchange rates which may cause a decline.

Interest Rate Risk: a rise or fall in interest rates causes fluctuations in the value of fixed income securities, which may result in a decline or an increase in the value of such investments.

Market Risk / Emerging Markets: emerging markets will generally be subject to greater political, market, counterparty and operational risks. List Not Exhaustive: This list of risk factors is not exhaustive. Please refer to the relevant Fund's Prospectus.

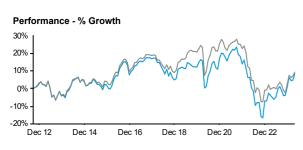
Fund performance

Fun

Ben

Performance in %		Cumulative						Annualised		
	YTD	1M	3M	1Y	3Y	5Y	Since launch	3Y	5Y	Since launch
Fund	1.93	3.34	1.93	14.09	-6.26	-3.35	8.39	-2.14	-0.68	0.70
Benchmark	1.64	1.98	1.64	8.94	-10.16	-6.41	9.31	-3.51	-1.32	0.77
Rolling performance										
Mar - Mar (%)		2019 - 2	020	2020 - 2	2021	2021 - 2	022	2022 - 2023	20	023 - 2024

ur - Mar (%)	2019 - 2020	2020 - 2021	2021 - 2022	2022 - 2023	2023 - 2024
nd	-10.50	15.20	-8.03	-10.67	14.09
nchmark	-7.93	13.14	-8.43	-9.94	8.94
		F	und statistics*		



Statistic	Fund	Benchmark
Annualised standard deviation (%)	13.32	10.93
Beta	1.14	n.a.
Correlation	0.93	n.a.
Sharpe ratio**	-0.26	-0.45
Tracking error (%)	5.03	n.a.
* Computed over 3 years		
**Risk free rate is Average EUR 1 Month Deposit Rate		

Portfolio statistics

Statistic	Fund	Benchmark
Average maturity in years	19.26	
Modified duration	7.30	n.a.
Yield to maturity (%)	5.78	

Calendar year performance in %



Key to charts and tables:

Fund: GAM Emerging Bond C EUR Hdg Acc Benchmark: JPM EMBI Global Diversified Index Hedged in EUR

Past performance is not an indicator of future performance and current or future trends. The performance values refer to the net asset value and are calculated without the commission and costs incurred on issue, redemption or swapping (e.g. transaction and custody costs of the investor). The fund does not include the security of capital which is characteristic of a deposit with a bank or building society. The indications are based on figures denominated in EUR. If this currency is different from the currency of the country in which the investor is resident, the return may increase or decrease as a result of currency fluctuations. Indices cannot be purchased directly.

Before subscribing, please read the prospectus and the KIID which are available at www.gam.com or from your distributor.

Benchmark: Until 01.12.2020 JP Morgan Emerging Market Bond Index Global Modified duration/Yield to maturity exclude defaulted bonds.

For Professional and Institutional investors only

GAM Investments

Risk profile



Fund facts

Fund management company: GAM (Luxembourg) S A Investment management company: GAM International Management Limited Fund managed by: Paul McNamara Legal structure: SICAV (LU) - Partie I Domicile: Luxembourg Benchmark: JPM EMBI Global Diversified Index Hedged in EUR IA Sector: Global Emerging Markets Bond - Hard Currency Inception date of the fund: 20.10.1997 Inception date of the class: 06.09.2012 Total fund assets: EUR 42.26 m Base currency of the class: EUR Currency hedging: hedged against base currency Min investment of the class: EUR 500,000 Dealing day: Daily Subscriptions (Cut off): Daily (15:00 CET) Redemptions (Cut off): Daily (15:00 CET) Management fee: 0.60% Please see the current fund prospectus for further details on fees and charges. Ongoing charge: 0.79%, 31.12.2023 ISIN: LU0806868112 Bloomberg: JBBEMCE LX Valoren: 19050191 WKN: A1J1RS

Data sources: RIMES, Bloomberg

Contact details

GAM (Luxembourg) S.A Grand-Rue 25 1661 Luxembourg Tel: +352 26 48 44 01

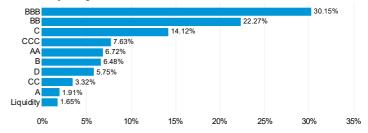
For updates on this fund see www.gam.com. Access may be subject to certain restrictions.



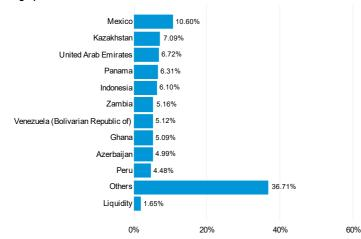
Asset allocation

Top 10 holdings	
Name	% of Fund
KazMunayGas National Co JSC 6.375% 24/10/2048	6.10
Republic of Azerbaijan International Bond 5.125% 01/09/2029	4.99
Petroleos Mexicanos 6.95% 28/01/2060	4.76
Panama Government International Bond 9.375% 01/04/2029	4.57
Peruvian Government International Bond 3.6% 15/01/2072	4.48
Indonesia Government International Bond 5.95% 08/01/2046	4.30
Republic of South Africa Government International Bond 7.3%	3.89
Zambia Government International Bond 8.97% 30/07/2027	3.70
Abu Dhabi Government International Bond 3.875% 16/04/2050	3.57
Venezuela Government International Bond 0% 31/12/2199	3.41
Total	43.77

Breakdown by rating



Geographic breakdown



Allocations and holdings are subject to change. Geographic breakdown is classified using country of domicile. Past performance is not an indicator of future performance and current or future trends

Breakdown by rating: Based on a GAM composite rating which is calculated using an average of various ratings. If the average does not correspond to one of the available categories (e.g. average between AA/AA-/A), the lower rating is used (adjusted downward)

Glossarv

Average maturity in years: Average maturity calculates the average maturity period for all the bonds in a portfolio. Modified duration: a risk indicator that measures the effect of price fluctuations on a bond issue or a portfolio of bond issues.

Ongoing charge: the ongoing charge is a measure of the annual expenses incurred by a fund and is expressed as a percentage. It allows an accurate comparison of the costs of funds from different

companies to be made. Risk rating: The summary risk indicator is a combination of a market risk measure and credit risk measure. The market risk measure is based on an annualized volatility measure, calculated over the last 5 years of history if available. Where 5 years' performance history is not available the data is supplemented by proxy fund, benchmark data or a simulated historical series as appropriate. This profile is determined using historical data, as such may not be a reliable indication for the future risk profile. The credit risk measure is assessing credit and concentration risk within the portfolio. The indicators are not guaranteed and may shift over time. The lowest category does not mean 'risk free

Yield to maturity (%): the yield to maturity is the average yield generated by an investment each year if it is held until expiry

Important legal information

Source: GAM, unless otherwise stated. (Where applicable and, unless otherwise noted, performance is shown net of fees, on a NAV to NAV basis). GAM has not independently verified the information from other sources and GAM gives no assurance, expressed or implied, as to whether such information is accurate, true or complete. This material is confidential and intended solely for the use of the person, persons or entities with nationality of or respectively with their residence, domicile or registered office in a State or Country in which such distribution, publication, making available or use is not contrary to laws or other regulations, and may not be reproduced, copied or given, in whole or in part, to any other person. It is aimed at sophisticated, professional, eligible, institutional and/or qualified investors/ intermediaries appointed by GAM who have the knowledge and financial sophistication to understand and bear the risks associated with the investments described. Nothing contained herein constitutes investment, legal, tax or other advice, nor is it to be solely relied on in making an investment or other decision. This document qualifies as marketing material. The views expressed herein are those of the manager at the time and are subject to change. The price of shares may go down as well as up and the price will depend on fluctuations in financial markets outside GAM's control. As a result an investor may not get back the amount invested. Past performance is not indicative of future performance and reference to a security is not a recommendation to buy or sell that security. Allocations and holdings are subject to change. This document is a mere advertisement and not an invitation to invest in any GAM product or strategy. Investments should only be made after a thorough Allocations and holdings are subject to change. This document is a mere advertisement and not an invitation to invest in any GAM product or strategy. Investments should only be made after a thorough reading of the current prospectus, the collective investment agreement (contractual funds), the articles of association/investment regulations/company agreement (corporate funds), the Key Investor Information Document (KIID, BIB or similar) and the current annual and semi-annual reports (the legal documents), as well as after consulting an independent finance and tax specialist. The legal documents can be obtained in hard copy and free of charge from the addresses indicated below. Some of the sub-funds may not be registered for sale in all jurisdictions. Therefore, no active marketing must be carried out for them. Subscriptions will only be received and shares or units issued on the basis of the current fund prospectus. Shares of the fund have not been registered under the US Securities Act of 1933, as amended (the "Company Act"). Accordingly, such shares may not be offered, sold or distributed in the United States or to US persons unless an exemption from registration under the Securities Act and the Company Act is available. In addition, certain GAM products are closed to all US investors. This material/presentation mentions one or several sub-funds of GAM Funds domiciled in Luxembourg, registered office at 25, Grand-Rue, L-1661 Luxembourg, each an umbrella investment company with variable caritial and exercented liability hetween the sub-funds investment company and Luxembourg and authorized by the CSSE as a LICITS Evidence and the Directive 2009(65)EC. Magagement capital and segregated liability between the sub-funds, incorporated under the laws of Luxembourg and authorised by the CSSF as a UCITS Fund in accordance with the Directive 2009/65/EC. Management Company is GAM (Luxembourg) S.A., 25, Grand-Rue, L-1661 Luxembourg. AUSTRIA: The legal documents in English and the KIID in German can be obtained free of charge, from the Paying Agent in Austria, Erste Bank der oesterreichischen Sparkassen AG, Graben 21, A-1010 Vienna or on the internet at www.gam.com. BULGARIA: The English version of the prospectus and the Bulgarian version of the KIID can be obtained, free of charge, on the internet at www.gam.com. CHILE: The fund is registered with the CCR for pension fund purposes only. The Fund can otherwise not be the subject of a public offer in Chile. CYPRUS: The English version of the prospectus and the KIID can be obtained, free of charge, on the internet at www.gam.com or from the representative in Cyprus: Cyprus Development Bank Public Company Ltd, 50 Arch. Makarios III Ave., 1508 Nicosia, Cyprus. DENMARK: This document is destined exclusively for professional or institutional investors in Denmark and shall not be passed on to third parties. Particularly, this document shall not be used as advertising material for distribution to retail investors or any other kind of public offering of the funds, their sub-funds or share categories. The English version of Particularly, this documents in an to be used as adventising material to distribution to retain investors of any other kind of public one into the funds, their sub-funds of share categories. The English version of the kind of public one into the funds, their sub-funds of share categories. The English version of the kind english version of the prospectus and the Estonian version of the KIID can be obtained free of charge from the distributor: Swedbank, AS, Livalaia 8, EE-15040 Tallinn or at www.gam.com. ESTONIA: The English version of the prospectus and the Estonian version of the KIID can be obtained free of charge, on the internet at www.gam.com. FRANCE: The prospectus, the annual report, as well as the Databit version of the KIID can be obtained free of charge, on the internet at www.gam.com. FRANCE: The prospectus, the annual report and the most recent half-yearly report in English and the KIID in German can be obtained free of charge, from the information agent GAM (Luxemburg) S.A. - Zweigniederlassung Deutschland, Bockenheimer Landstr. 51-53 60325 Frankfurt am Main or on the internet at www.gam.com. Paying Agent is DekaBank Deutsche Girozentrale, Hahnstrasse 55, D-60528 Frankfurt am Main. ICELAND: The English version of the prospectus and the Icelandic version of the KIID can be obtained, free of charge, on the internet at www.gam.com. IRELAND: The legal documents can be obtained in English, free of charge, from GAM Fund Management Limited, Dockline, Mayor Street, IFSC, Dublin, on the internet at www.gam.com. ITALY: This document is destined exclusively for internal use by intermediaries appointed by GAM and/or institutional or qualified investors and shall not be passed on to third parties. Particularly, this document shall not be used as advertising material for public distribution or any other kind of public offering of the funds, their sub-funds or share categories. The Prospectus, the Key Investor Information Document - KIID, the annual, the semi-annual reports as well as the subscription form and the Italian distribution partners'list of each subfund are not included in the above mentioned restriction. The English version of the prospectus and the Italian version of the KIID can be obtained, free of charge, on the internet at www.gam.com. LATVIA: The English version of the prospectus and the Latvian version of the KIID can be obtained, free of charge from the authorized representative: Swedbank AS,

GAM Investments

Balasta dambis 1a, LV-1048 Riga or at www.gam.com LIECHTENSTEIN: The legal documents in English and the KIID in German, can be obtained fee of charge from the paying agent Liechtenstein LGT Bank AG, Herrengasse 12, FL-9490 Vaduz or on the internet at www.gam.com. LITHUANIA: The English version of the prospectus and the Lithuanian version of the KIID can be obtained free of charge from the authorized representative: Swedbank AB, Konstitucijos pr. 20A, LT - 0305 Vilnius or at www.gam.com. INCHEMBOURG: The legal documents in English is can be obtained free of charge, from GAM (Luxerhourg) SA or on the internet at www.gam.com. NETHERLANDS: The English version of the KIID can be obtained, free of charge, on the internet at www.gam.com. PORTUGAL: The English version of the KIID can be obtained, free of charge, on the internet at www.gam.com. PORTUGAL: The English version of the KIID can be obtained, free of charge, on the internet at www.gam.com. SWENE: The English version of the KIID can be obtained free of charge, from the Paying Agent. J 2 Capital Inversiones A V., S A., Montalish 9, 28014 Madrid or on the internet at www.gam.com. SWEDEN: The English version of the FIDD. The Segal documents can be obtained in German, free of charge, from the Swedish version of the KIID can be obtained free of charge, from the Paying Agent. INEX: Mutual Flunds Exchange AB, Linnégatan 9-11, SE-114 47 Stockholm or on the internet at www.gam.com. Paying Agent is State Street Bank International GmbH, Munich, Zurich Branch, Beethovenstrasse 19, CH-8027 Zurich UNITED KINGPOM: As far as UCITS described herein are recognised schemes under section 264 of the Financial Services and Markets Act 2000: Copies of the legal documents can be obtained in the fauds services (Cape S711)) only. JAPAN: In Japan, the funds mentioned herein are not representative: Care Giobal Fund Manager (Sotweyz) AG, Beethovenstrasse 49, CH-8002 Zurich or on the internet at www.gam.com. Investment Dimussed in Languish, free of charge, from the Fizel Piancei Piancei Pia