Monthly Factsheet | 31 MARCH 2024

For professional and accredited investors only. Not for further distribution. Marketing communication. Refer to the Fund prospectus, KID/KIID and/or offering documents before making investment decisions.

WELLINGTON MANAGEMENT[®]

Wellington Strategic European Equity Fund

EUR D Accumulating Unhedged

SUMMARY RISK INDICATOR

1	2	3	4	5	6	7
Lowest					Highe	st Risk

Capital at risk: please refer to the bottom of this page for details about the Summary Risk Indicator

MORNINGSTAR™ RATING*: ★★★★★

FUND DETAILS*

Fund Inception: December 2011
Share Class Inception: December 2012
Fund Assets: EUR 2.4 billion
NAV: EUR 29.24
· · · · · · · · ·

Currency Hedging Type: Unhedged

*For investors other than those investing via a third-party distributor: The fund may have restrictions on accepting new investors or additional investments. Please contact your relationship manager prior to making additional subscriptions

KEY INFORMATION

Domicile: Ireland Regulatory Regime: UCITS Legal Structure: Public Limited Company Dealing Frequency: Daily Country Registration: Austria, Belgium, Chile, Denmark, Finland, France, Germany, Ireland, Italy Luxembourg, Netherlands, Norway, Singapore*, Spain, Sweden, Switzerland, United Kingdom. ISIN: IE00B8BPMF80

*Restricted scheme

FUND CHARACTERISTICS

Asset-Weighted Market Capitalisation:	EUR 25.1 billion
Beta (3 Yr):	0.95
Tracking Risk (3 Yr, Annualised):	4.3%
Turnover	50.8%

FEES AND PRICING

Minimum Investment: USD 5,000
Management Fee: 0.70% p.a.

Ongoing Charges Figure *: 1.69%

*The ongoing charges figure excludes Fund transaction costs, except in the case of depositary fees and an entry/exit charge paid by the Fund when buying or selling Shares in another collective investment undertaking. A detailed description of the charges that apply is set out in the section "Charges and Expenses" in the Prospectus. The ongoing charges figure may change over time. Charges applied will reduce the return potential of investments. I If an investor's own currency is different from the currency shown, costs could increase or decrease due to currency or exchange related fluctuations.

For more information, please visit www.wellingtonfunds.com

SUMMARY OF INVESTMENT OBJECTIVE AND POLICY

The Wellington Strategic European Equity Fund seeks long-term total returns in excess of the MSCI Europe Index. The Investment Manager will actively manage the Fund, seeking to achieve the objective by investing in the equity securities of predominantly European-domiciled companies that are believed to benefit from earnings and cash flow growth that are greater than the market average

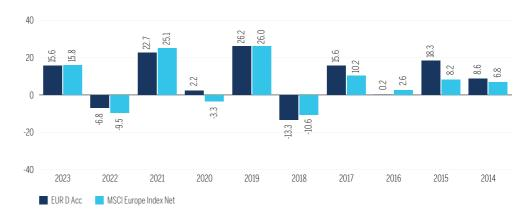
FUND PERFORMANCE (%)

Past performance does not predict future returns.

TOTAL RETURNS NET OF FEES AND EXPENSES

	YTD	1 MO	3 MOS	1 YR	3 YRS	5 YRS	10 YRS
EUR D Acc	11.9	5.0	11.9	18.2	11.5	11.3	9.3
MSCI Europe Index Net	7.6	3.9	7.6	14.8	9.2	8.8	7.0

CALENDAR YEAR RETURNS



DISCRETE ANNUAL PERFORMANCE

	APR '23 -	APR '22 -	APR '21 -	APR '20 -	APR '19 -	APR '18 -	APR '17 -	APR '16 -	APR '15 -	APR '14 -
	MAR '24	MAR '23	MAR '22	MAR '21	MAR '20	MAR '19	MAR '18	MAR '17	MAR '16	MAR '15
EUR D Acc	18.2	6.3	10.5	36.8	-9.9	0.8	2.1	15.6	-5.1	26.3
MSCI Europe Index Net	14.8	3.8	9.3	35.3	-13.5	5.5	-0.4	16.9	-13.7	22.0

Past results are not necessarily indicative of future results and an investment can lose value. The inception date of the EUR D Acc share class is 12 December 2012. | Periods greater than one year are annualised. | If an investor's own currency is different from the currency in which the fund is denominated, the investment return may increase or decrease as a result of currency fluctuations. | Fund returns shown are net of EUR D Acc share class fees and expenses. Fund returns shown are net of actual (but not necessarily maximum) withholding and capital gains tax but are not otherwise adjusted for the effects of taxation and assume reinvestment of dividends and capital gains. The index returns, where applicable, are shown net of maximum withholding tax and assume reinvestment of dividends. | Please note the fund has a swing pricing mechanism in place. | If the last business day of the month is not a business day for the Fund, performance is calculated using the last available NAV. This may result in a performance differential between the fund and the index. | Source: Fund - Wellington Management. Index - MSCI.

FUND MANAGEMENT



Wellington Management Company LLP (WMC) is an independently owned investment adviser registered with the US Securities and Exchange Commission. WMC, along with its affiliates (collectively, Wellington Management), provides investment and investment advisory services to institutions around the world. | This material and its contents may not be reproduced or distributed, in whole or in part, without the express written consent of Wellington Management. Nothing in this document should be interpreted as advice, nor is it a recommendation to buy or sell shares in Wellington Management Funds (Ireland) plc (the Fund. Investment in the Fund may not be suitable for all investors. Fund shares are made available only in jurisdictions where such offer or solicitation is lawful. Please read the latest Key Information Document (KID). Prospectus, and latest annual report (and semi-annual report) before investing. For each country where the Fund is registered for sale, the prospectus, complaints procedure and summary of investor rights in English, and the KID in English and an official language (for Belgium: Dutch, French and German), are available fore of charge from the Funds Transfer Agent State Street Fund Strassfer Agent or by email to WellingtonGlobalTA@statestreet.com. The Fund is authorised and regulated as a UCITS scheme by the Central Bank of Ireland. The Fund may decide to terminate marketing arrangements for shares in an EU Member State by giving 30 working days' notice. In Switzerland, the Fund offering documents can be obtained from the local Representative and Paying Agent. BNP Paribas Securities Services, Selnaustrasse 16, 8002 Zurich, Switzerland, ther Morningstar; (2) may not be cepied or distributed; and 40) is not warranted to be accurate, complete or timely. Neither Morningstar; (2) may not be cepied or distributed, and there were services. Selnaustrasse 16, 8002 Zurich, Switzerland, ther Morningstar; (2) may not be cepied or distributed, and engle average of the three, five, and ten year (if applicable) r details about risks

WHAT ARE THE RISKS?

CAPITAL: Investment markets are subject to economic, regulatory, market sentiment and political risks. All investors should consider the risks that may impact their capital, before investing. The value of your investment may become worth more or less than at the time of the original investment. The Fund may experience a high volatility from time to time **CONCENTRATION:** Concentration of investments within

securities, sectors or industries, or geographical regions may impact performance.

CURRENCY: The value of the Fund may be affected by changes in currency exchange rates. Unhedged currency risk may subject the Fund to significant volatility

EMERGING MARKETS: Emerging markets may be subject to custodial and political risks, and volatility. Investment in foreign currency entails exchange risks. EQUITIES: Investments may be volatile and may fluctuate according to market conditions, the performance of individual companies and that of the broader equity market.

HEDGING: Any hedging strategy using derivatives may not achieve a perfect hedge.

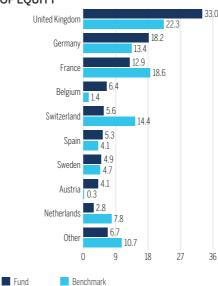
MANAGER: Investment performance depends on the investment management team and their investment strategies. If the strategies do not perform as expected, if opportunities to implement them do not arise, or if the team does not implement its investment strategies successfully; then a fund may underperform of experience losses.

SMALL AND MID-CAP COMPANY: Small and mid-cap companies' valuations may be more volatile than those of large cap companies. They may also be less liquid. **SUSTAINABILITY:** A Sustainability Risk can be defined as an environmental, social or governance event or condition that, if it occurs, could cause an actual or potential material negative impact on the value of an investment.

Before subscribing, please refer to the Fund offering documents/prospectus for further risk factors and pre-investment disclosures. For the latest NAV, please visit www.fundinfo.com.



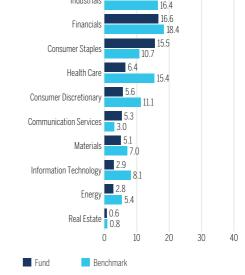
% OF EQUITY



% OF EQUITY Industrials 16.4 16.6 Financials 18.4

392

SECTOR DISTRIBUTION



Totals may not add up to 100% due to rounding.

TOP 10 HOLDINGS

Totals may not add up to 100% due to rounding.

COMPANY NAME	MARKET	INDUSTRY	% OF EQUITY	
British-Amer Tobacco	United Kingdom	Food Beverage & Tobacco	4.8	
Rheinmetall AG	Germany	Capital goods	3.4	
Erste Group Bank AG	Austria	Banks	3.2	
BAE Systems PLC	United Kingdom	Capital goods	3.1	
Publicis Groupe SA	France	Media & Entertainment	3.0	
Haleon PLC	United Kingdom	Household & Personal Products	3.0	
UCB SA	Belgium	Pharma, Biotech & Life Sciences	3.0	
ABB Ltd	Switzerland	Capital goods	2.9	
Technip Energies NV	France	Energy	2.8	
Holcim AG	Switzerland	Materials	2.7	
Total of Top 10	31.9			
Number of Equity Names	63			

The individual issuers listed should not be considered a recommendation to buy or sell. The weightings do not reflect exposure gained through the use of derivatives. Holdings vary and there is no guarantee that the Fund currently holds any of the securities listed. Please refer to the annual and semi-annual report for the full holdings.

In the following countries, this material is provided by: Canada: Wellington Management Canada ULC, a British Columbia unlimited liability company registered in the provinces of Alberta, British Columbia, Manitoba, New Brunswick, Newfoundland and Labrador, Nova Scotia, Ontario, Prince Edward Island, Quebec, and Saskatchewan in the categories of Portfolio Manager and Exempt Market Dealer. UK: Wellington Management International Limited (WMIL), authorised and regulated by the Financial Conduct Authority (Reference number: 208573), Europe (ex. UK and Switzerland): marketing entity Wellington Management Europe GmbH which is authorised and regulated by the German Federal Financial Supervisory Authority (Barin). Shares of the Fund may not be distributed or marketed in any way to German retail or semi-professional investors if the Fund is not admitted for distribution to these investor categories by BaFiin. In Spain CNMV registration number 1182 for Wellington Management Funds (Ireland) plc. Dubai: Wellington Management (DIFC) Limited (WM DIFC). The extent this document relates to a financial product, such financial product is not subject to any form of regulation or approval by the DFSA. The DFSA has no responsibility for reviewing or verifying any prospectus or the accessibility for reviewing or verifying any prospectus or the reviewed the document relates a financial product, such has document and the accessibility for the visces tave and related to with the information approved by the DFSA. The DFSA has no responsibility for eviewing or verifying any prospectus or approval by the DFSA. The DFSA has no responsibility for eviewing or verifying any prospectus or the accessibility for the vertifying any prospectus or the second tave accessibility for the vertifying any prospectus or the second tave accessibility for tave to the this document and tave acces Services Authority (²DFSA^{*}). To the extent this document relates to a financial product, such financial product is not subject to any form of regulation or approval by the DFSA. The DFSA has no responsibility for reviewing or verifying any prospectus or other documents in connection with any financial product to which this document may relate. The DFSA has not approved this document or any other associated documents on taken any steps to verify the information set out in this document reprospective prospective purchasers should conduct their own due diligence on any such financial product. If you do not understand the contents of this document regulated activities. Wellington Management Hong Kong Limited (WM Hong Kong), a corporation licensed by the Securities and Futures Commission to conduct Type 1 (dealing in securities), Type 4 (davising on securities), and Wanagement (Shanghai) Limited (WGFM) is a wholly-owned subsidiary of WPFM and is registered as a private fund management Association of China, is a wholly-owned subsidiary of WPFM and is registered as a private fund management Association of China to conduct qualified domestic limited partnership and management activities. Mainland China: WPFM, WGFFM, or WMHK (as the case may be). Singapore: Wellington Management Singapore Pte Ltd (WM Singapore) (Registration Number 201415544E), regulated by the Monetary Authority of Singapore: Wellington Management Association of China to conduct qualified domestic limited partnership and management activities. Mainland China: WPFM, WGFFM, or WMHK (as the case may be). Singapore: Wellington Management activities and deal in capital markets products, and is an exempt financial alovicer. Authority of Singapore: Wellington Management Association of China to conduct the use of this material for use solely by wholesale clients (as defined in the Corporations Act 2001). Japan: Wellington Management Australia: Wellington Management Australia Pte Ltd (WM Alange) (Registration Number 20445574); is registered as a financial a