This is a marketing communication. Please refer to the prospectus of the Fund and to the Key Information Document before making any final investment decisions.

Allianz Advanced Fixed Income Euro - IT - EUR

EUR bond fund focusing on high-grade issuers

Investors should note that, relative to the expectations of the Autorité des Marchés Financiers, this fund presents disproportionate communication on the consideration of non-financial criteria in its management.

Investment Objective

The fund invests particularly in interest-bearing securities thus striving for an above-average long-term return measured against the government bond market in the eurozone. The fund promotes investments that take into consideration environmental, social and corporate governance criteria. Up to 20 % of the fund's assets may be invested in high-yield bonds. Emerging market bonds may also be acquired. The proportion of asset/mortgage-backed securities (ABS/MBS) is restricted to a maximum of 20 %. Foreign currency exposure exceeding 20 % of the fund's volume needs to be hedged against euros.

Performance

Over 10 Years¹



Annual Performance (%)¹

03/31/2014 - 03/31/2015	6.77	6.48
03/31/2015 - 03/31/2016	0.92	1.23
03/31/2016 - 03/31/2017	0.15	0.31
03/31/2017 - 03/31/2018	1.20	1.34
03/31/2018 - 03/31/2019	1.45	1.55
03/31/2019 - 03/31/2020	-0.93	0.08
03/31/2020 - 03/31/2021	3.85	2.92
03/31/2021 - 03/31/2022	-5.62	-4.68
03/31/2022 - 03/31/2023	-6.99	-6.90
03/31/2023 - 03/31/2024	5.41	4.40

Performance History (%) 1

	YTD	1M	3M	6M	1Y	3Y	3Y p.a.	5Y	5Y p.a.	10Y	10Y p.a.	S. Inc.	S. Inc. p.a.	2019	2020	2021	2022	2023
Fund	-0.14	1.11	-0.14	5.19	5.41	-7.47	-2.55	-4.79	-0.98	5.47	0.53	17.99	1.38	3.76	1.84	-1.50 -	12.63	6.82
Benchmark ²	-0.22	0.85	-0.22	4.66	4.40	-7.35	-2.51	-4.57	-0.93	6.20	0.60	16.85	1.30	3.44	1.94	-1.40 -	12.06	6.39

Past performance does not predict future returns

Key Information

ISIN / German security no.	LU0835205153 / A1J 41D
Bloomberg Ticker / Reuters Ticker	AEFIEIT LX / ALLIANZGI01
Benchmark ²	BLOOMBERG Euro Aggregate 1-10 Year Total Return (in EUR)
EU SFDR Category ³	Article 8
Management company	Allianz Global Investors GmbH, Luxembourg
Investment manager	Allianz Global Investors GmbH
Custodian bank	State Street Bank International GmbH - Luxembourg branch
Launch date	10/10/2012
Net assets	2,070.97 mn. EUR
Share class volume	6.01 mn. EUR
Financial year end	9/30/
Accumulation on 12/31/2017	5.988 EUR
Min. investment (prospectus)	4,000,000 EUR
Registered for sale in	CH, CY, DE, ES, FR, LU
Number of Holdings	689

Risk/ Return Ratios¹

	3 Years	5 Years
Alpha (%)	-0.04	-0.05
Beta	1.01	1.04
Coefficient of correlation	0.96	0.97
Information ratio	-0.03	-0.04
Sharpe ratio ⁴	-0.77	-0.37
Treynor ratio	-3.89	-1.57
Tracking error (%)	1.34	1.15
Volatility (%) ⁵	5.07	4.43





Fund Manager

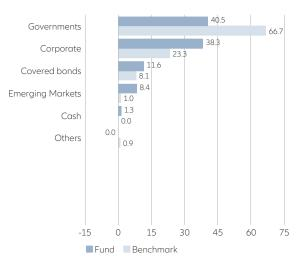
Fund

Maxence-Louis Mormede (since 03/06/2012)

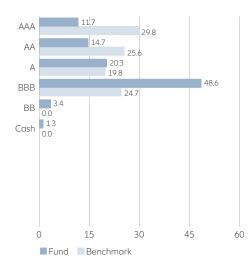
Benchmark²

Portfolio Structure ⁶

Issuer/type of issue Breakdown (%) (weighted by market value)



Rating Breakdown (%) (weighted by market value) ⁷



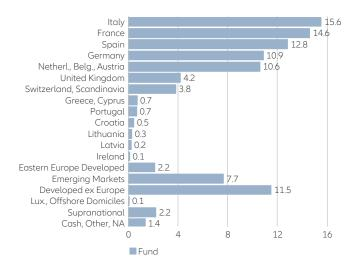
Fee Structure

Front-end load (%) ⁸	currently 0.00 (max. 2.00)
All-in fee in % p.a. ⁸	currently 0.36 (max. 0.46)
TER (%) ⁹	0.37

Top 10 Holdings (%)

BUONI POLIENNALI DEL TES 2Y FIX 1.750% 30.05.2024	1.21
BONOS Y OBLIG DEL ESTADO FIX 1.500% 30.04.2027	0.89
BONOS Y OBLIG DEL ESTADO FIX 1.850% 30.07.2035	0.87
BUONI POLIENNALI DEL TES 26Y FIX 3.350% 01.03.2035	0.84
BONOS Y OBLIG DEL ESTADO FIX 1.450% 30.04.2029	0.83
BUONI POLIENNALI DEL TES 16Y FIX 4.500% 01.03.2026	0.82
BONOS Y OBLIG DEL ESTADO FIX 1.400% 30.04.2028	0.81
BUONI POLIENNALI DEL TES 10Y FIX 2.200% 01.06.2027	0.80
CORP ANDINA DE FOMENTO FIX 4.500% 07.03.2028	0.80
CAISSE NAT REASSURANCE PERP FIX TO FLOAT 6.375% 28.05.219	8 0.79
Total	8.66

Country/Location Breakdown (%) (weighted by market value)



Key Figures

Yield to worst (%) ¹⁰	3.90
Yield to Maturity (%) ¹¹	3.95
Eff. Duration incl. derivatives and cash	4.35
Average rating	A-
Average nominal return (%)	1.73

Opportunities

- + Interest income on bonds, capital gains opportunities on declining interest rates
- Additional return potential of bonds from non-governmental issuers
- Broad diversification across numerous securities +
- Focus on sustainable investments
- Possible extra returns through single security analysis and active management
- + Hedging of most foreign-currency exposure

Risks

- Interest rates vary, bonds suffer price declines on rising interest rates
- Bonds from non-governmental issuers entail higher risk of volatility and capital loss than public bonds
- Sustainability approach narrows the investment universe
- Limited participation in the yield potential of single securities
- Success of single security analysis and active management not guaranteed
- Limited currency influence possible

FOR FUND DISTRIBUTORS AND PROFESSIONAL INVESTORS ONLY

- Calculated at the net asset value, excl. front-end load, distributions reinvested. Calculation according to method as defined by BVI, the German Fund Companies Association. **Any front-end loads reduce the capital employed and the performance**. All performance data since 06/03/2012 of Allianz Advanced Fixed Income Euro IT -EUR prior to the launch date, 10/10/2012 refer to another share class of the same investment fund. This does not imply that Allianz Advanced Fixed Income Euro IT EUR will experience a similar performance in the future. All share classes/investment funds mentioned above are based on the same investment objectives and strategies as well as risk profiles and fee structures. Past performance does not predict future returns
- Benchmark history: until 30/06/2019 Bloomberg Barclays Capital Euro-Aggregate Index 1-10Y, until 31/12/2013 JP MORGAN EMU INVESTMENT GRADE 1 TO 10 Y RETURN IN EUR
- SFDR: EU Sustainable Finance Disclosure Regulation. Information accurate at time of publishing.
- The Sharpe ratio states the relationship between the return generated by the fund and the investment risk. The fund's excess return versus the risk-free market rate is compared to volatility. Negative values are not meaningful. 4)
- Volatility measures the fluctuation range of the fund's performance over a specified period of time.
- This is for guidance only and not indicative of future allocation.
- Breakdown based on best available rating for each security. Data published by index provider may differ due to different calculation methodologies.
- If the acquisition of Fund units is subject to a sales charge, up to 100% of such sales charge may be collected by the distributor, the exact amount shall be mentioned by the distributor as part of the investment advisory process. This also applies to any payment by the Management Company of an ongoing distribution fee from the all-in fee to the distributor. The all-in fee includes the expenses previously called management, administration and distribution fees.
- TER generally: Total cost (except transaction costs) charged to the fund during the last financial year. TER for funds-of-funds: The costs incurred by the fund itself (except transaction costs). Since the fund held other investment units ("target funds") in the reporting period, further costs, charges and fees may have been incurred at the level of the target fund.
- 10) Represents the lowest potential yield that an investor could theoretically receive on the bond up to maturity if bought at the current price (excluding the default case of the issuer). The yield to worst is determined by making worst-case scenario assumptions, calculating the returns that would be received if worst-case scenario provisions, including prepayment, call or sinking fund, are used by the issuer (excluding the default case). It is assumed that the bonds are held until maturity and interest income is reinvested on the same conditions. Calculation is before currency hedging. The yield to worst is not suitable as an indicator of the fund are not taken into account. As a result, the yield to worst is not suitable as an indicator of the future performance of a bond fund.
- 11) The yield to maturity of a bond indicates what capital growth p.a. is theoretically possible up to maturity, if bought at the current price. In addition to coupon income, any price gains/losses up to repayment of the bond are taken into account. The yield to maturity of a fund is the weighted average of the yield to maturity of all the bonds that are held. It is assumed that the bonds are held until maturity and interest income is reinvested on the same conditions. The yield to maturity is a portfolio characteristic; in particular, it does not reflect the actual fund income. The expenses charged to the fund are not taken into account. As a result, the yield to maturity is not suitable as an indicator of the future performance of a bond fund.

Disclaimer

Investing involves risk. The value of an investment and the income from it may fall as Investing involves risk. The value of an investment and the income from it may fall as well as rise and investors might not get back the full amount invested. Investing in fixed income instruments may expose investors to various risks, including but not limited to creditworthiness, interest rate, liquidity and restricted flexibility risks. Changes to the economic environment and market conditions may affect these risks, resulting in an adverse effect to the value of the investment. During periods of rising nominal interest rates, the values of fixed income instruments (including positions with respect to short-term fixed income instruments) are generally expected to decline. respect to short-term fixed income instruments) are generally expected to decline. Conversely, during periods of declining interest rates, the values of these instruments are generally expected to rise. Liquidity risk may possibly delay or prevent account withdrawals or redemptions. Allianz Advanced Fixed Income Euro is a sub-fund of Allianz Global Investors Fund SICAV, an open-ended investment company with variable share capital organised under the laws of Luxembourg. Past performance does not predict future returns. If the currency in which the past performance is displayed differs from the currency of the country in which the investor resides, then the investor should be aware that due to the exchange rate fluctuations the performance shown may be higher or lower if converted into the investor's local currency. This is for information only and not to be construed as a solicitation or an invitation to make an offer, to conclude a contract, or to buy or sell any securities. The products or securities described herein may not be available for sale in all jurisdictions or to certain categories of investors. This is for distribution only as permitted by applicable law and in particular not available to residents and/or nationals of the USA. The investment opportunities described herein do not take into account the specific investment objectives, financial situation, knowledge, experience or specific needs of any particular person and are not guaranteed. The Management Company

may decide to terminate the arrangements made for the marketing of its collective investment undertakings in accordance with applicable de-notification regulation. The views and opinions expressed herein, which are subject to change without notice, are those of the issuer companies at the time of publication. The data used is derived from various sources, and assumed to be correct and reliable at the time of publication. The conditions of any underlying offer or contract that may have been, or will be, made or concluded, shall prevail. For a free copy of the sales prospectus, incorporation documents, daily fund prices, key investor information, latest annual and semi-annual financial reports, contact the management company Allianz Global Investors GmbH in the fund's country of domicile, Luxembourg, or the issuer at the address indicated below or regulatory allianzgi.com. Austrian investors may also contact the facility and information agent Erste Bank der österreichischen Sparkassen AG, Am Belvedere 1, AT-1100 Wien. Please read these documents, which are solely binding, carefully before investing. This is a marketing communication issued by Allianz Global Investors GmbH, www.allianzgi.com, an investment company with limited liability, incorporated in Germany, with its registered office at Bockenheimer Landstrasse 42-44, 60323 Frankfurt/M, registered with the local court Frankfurt/M under HRB 9340, authorised by Bundesanstalt für Finanzdienstleistungsaufsicht (www.bafin.de). Allianz Global Investors Rights is available here (www.allianzgi.com/Info). The Summary of Investor Rights is available here (www.allianzgi.com/Info). The Summary of Investor Rights is available here (www.allianzgi.com/Info). The Summary of Investor Rights is available here (www.allianzgi.com/Info). The Summary of Investor Rights is available here (www.allianzgi.com/Info). The Summary of Investor Rights is available here, where and scores rights. The duplication, publication, or transmission of the contents, irrespective of the form, is not case of explicit permission by Allianz Global Investors GmbH