





U.S. Dollar (Accumulating) iShares VI plc

April 2024

Performance, Portfolio Breakdowns, Net Asset information as at: 30-Apr-2024. All other data as at: 06-May-2024.

This document is marketing material. For the Investors in LatAm. Investors should read the KIID/PRIIPs document and prospectus prior to investing, and should refer to the prospectus for the funds full list of risks.

### **FUND OVERVIEW**

The Fund seeks to track the performance of an index composed of selected companies from developed countries that, in the aggregate, have lower volatility characteristics relative to the broader developed equity markets.

### **KEY BENEFITS**

- Diversified exposure to developed companies and seeks to minimise the market's peaks and valleys
- 2. Direct investment in a broad range of developed world companies
- 3. International market exposure with lower volatility characteristics

### **RISK INDICATOR**

Lower Risk

Potentially Lower Rewards

Compared to the potential of the po

**CAPITAL AT RISK:** The value of investments and the income from them can fall as well as rise and are not guaranteed. Investors may not get back the amount originally invested.

### **KEY RISKS:**

- The value of equities and equity-related securities can be affected by daily stock market movements. Other influential factors include political, economic news, company earnings and significant corporate events.
- Index Methodology Risk: Although the benchmark index aims to seek exposure to securities with low volatility characteristics from within the Parent Index, there is no guarantee that this objective will be achieved.
- Factor Focus Risk: Indices with a factor focus are less diversified than their parent index because they have predominant exposure to a single factor rather than the multiple factor exposure of most indices. Therefore they will be more exposed to factor related market movements. Investors should consider this Fund as part of a broader investment strategy.
- Volatility risk: The Fund tracks an index comprising securities with lower volatility historically. "Minimum volatility" in the Fund's name refers to its underlying index exposure and not to its trading price. There is no guarantee that the trading price of its shares on exchanges will have low volatility
- Counterparty Risk: The insolvency of any institutions providing services such as safekeeping of assets or acting as counterparty to derivatives or other instruments, may expose the Share Class to financial loss.

### **PRODUCT INFORMATION**

ISIN: IE00B8FHGS14

Share Class Launch Date: 30-Nov-2012

Share Class Currency: USD
Total Expense Ratio: 0.30%
Use of Income: Accumulating

Net Assets of Share Class (M): 2,353.85 USD

#### **KEY FACTS**

Asset Class: Equity

Benchmark: MSCI World Minimum Volatility

Index

Fund Launch Date: 30-Nov-2012 Net Assets of Fund (M): 2,599.01 USD

**SFDR Classification:** Other

**Domicile:** Ireland

Methodology: Optimised

Issuing Company: iShares VI plc

Product Structure: Physical

### **PORTFOLIO CHARACTERISTICS**

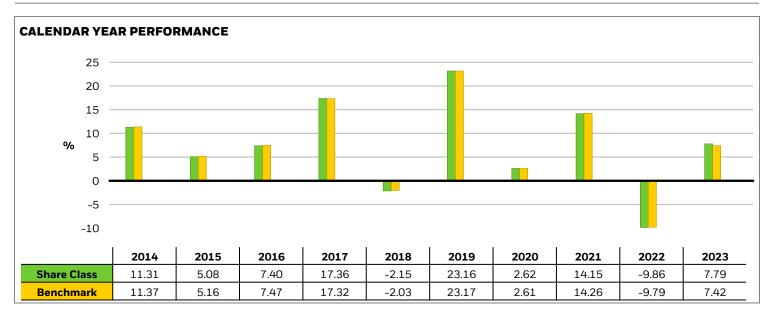
Price to Book Ratio: 2.78x
Price to Earnings Ratio: 19.83x

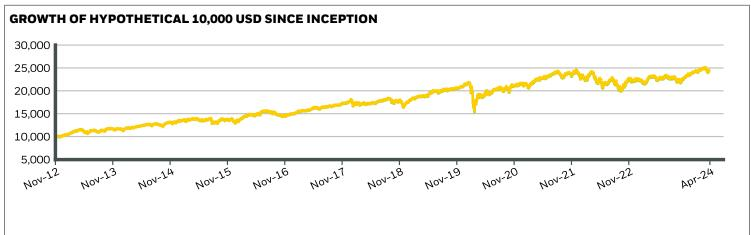
3y Beta: 1.00

Number of Holdings: 263



### U.S. Dollar (Accumulating) iShares VI plc





CUMULATIVE & ANNUALISED PERFORMANCE											
		UMULATIVE (%	ANNUALISED (% p.a.)								
	1m	3m	6m	YTD	<b>1</b> y	Зу	5у	Since Inception			
Share Class	-3.53	-0.28	10.58	1.87	4.73	2.72	5.04	8.05			
Benchmark	-3.56	-0.31	10.24	1.87	4.39	2.67	5.01	8.07			

The figures shown relate to past performance. Past performance is not a reliable indicator of current or future performance and should not be the sole factor of consideration when selecting a product or strategy. Share Class and Benchmark performance displayed in USD, hedged share class benchmark performance is displayed in USD. Performance is shown on a Net Asset Value (NAV) basis, with gross income reinvested where applicable. The return of your investment may increase or decrease as a result of currency fluctuations if your investment is made in a currency other than that used in the past performance calculation. **Source:** BlackRock

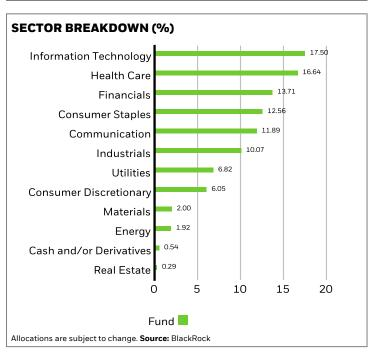
Share Class iShares Edge MSCI World Minimum Volatility UCITS ETF U.S. Dollar (Accumulating)

Benchmark MSCI World Minimum Volatility Index

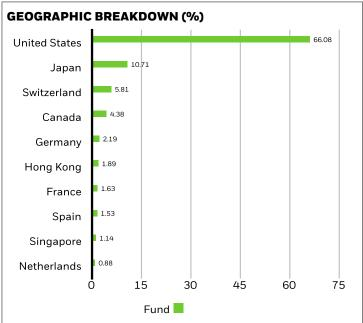


### U.S. Dollar (Accumulating) iShares VI plc

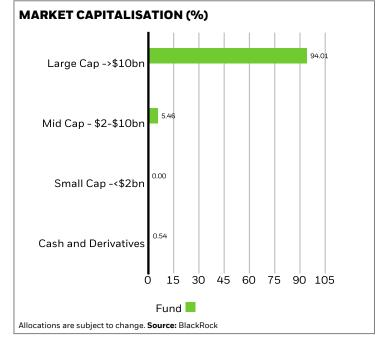
TOP 10 HOLDINGS (%)						
MERCK & CO INC	1.67%					
WASTE MANAGEMENT INC	1.66%					
MOTOROLA SOLUTIONS INC	1.46%					
REPUBLIC SERVICES INC	1.43%					
CISCO SYSTEMS INC	1.41%					
ROPER TECHNOLOGIES INC	1.40%					
PEPSICO INC	1.37%					
NOVARTIS AG	1.27%					
WALMART INC	1.26%					
INTERNATIONAL BUSINESS MACHINES CO	1.25%					
Total of Portfolio	14.18%					
Holdings are subject to change.						



TRADING INFORMATION									
Exchange	London Stock Exchange	Cboe Europe	Bolsa De Valores De Colombia						
Ticker	MVOL	MVOL	MVOL						
Bloomberg Ticker	MVOL LN	MVOL IX	MVOL CB						
RIC	MVOL.L	MVOLI.CHI	-						
SEDOL	B8FHGS1	B8FHGS1	BN71MR7						
Listing Currency	USD	USD	COP						
This product is also listed on: Bolsa Mexicana De Valores,Bor Italiana,SIX Swiss Exchange,Deutsche Boerse Xetra									



Geographic exposure relates principally to the domicile of the issuers of the securities held in the product, added together and then expressed as a percentage of the product's total holdings. However, in some instances it can reflect the location where the issuer of the securities carries out much of their business.





### U.S. Dollar (Accumulating) iShares VI plc

### **GLOSSARY**

**SFDR Classification: Article 8:** Products that promote environmental or social characteristics and promote good governance practices. **Article 9:** Products that have sustainable investments as an objective and follow good governance practices. **Other:** Products that do not meet the criteria to be classified as Article 8 or 9.

**Price to Earnings:** A valuation ratio of a company's current share price compared to its per-share earnings in the current forecast year, calculated as current share price divided by current earnings per share.

**Price to Book Ratio:** represents the ratio of the current closing price of the share to the latest quarter's book value per share.

#### IMPORTANT INFORMATION:

iShares plc, iShares II plc, iShares IV plc, iShares IV plc, iShares VI plc and iShares VII plc (together 'the Companies') are open-ended investment companies with variable capital having segregated liability between their funds organised under the laws of Ireland and authorised by the Central Bank of Ireland.

Further information about the Fund and the Share Class, such as details of the key underlying investments of the Share Class and share prices, is available on the iShares website at www.ishares.com or by calling +44 (0)845 357 7000 or from your broker or financial adviser. The indicative intra-day net asset value of the Share Class is available at http://deutsche-boerse.com and/or http://www.reuters.com. A UCITS ETF's units / shares that have been acquired on the secondary market cannot usually be sold directly back to the UCITS ETF itself. Investors who are not Authorised Participants must buy and sell shares on a secondary market with the assistance of an intermediary (e.g. a stockbroker) and may incur fees and additional taxes in doing so. In addition, as the market price at which the Shares are traded on the secondary market may differ from the Net Asset Value per Share, investors may pay more than the then current Net Asset Value per Share when buying shares and may receive less than the current Net Asset Value per Share when selling them.

The information contained herein is for informational purposes only and is not intended to be relied upon as a forecast, research, or investment advice, and is not a recommendation, offer or solicitation to buy or sell any securities or to adopt any investment strategy. An assessment should be made as to whether the information is appropriate for you having regard to your objectives, financial situation and needs. Reliance upon information in this material is at the sole discretion of the reader. Investment implies risk, including the possible loss of principal.

Carefully consider the iShares and Funds' investment objectives, risk factors, and charges and expenses before investing. This and other information can be found in the Funds' prospectuses or, if available, the summary prospectuses which may be obtained by visiting www.iShares.com or www.blackrock.com Read the prospectus carefully before investing.

In Latin America, for institutional investors and financial intermediaries only (not for public distribution). This material is for educational purposes only and does not constitute investment advice or an offer or solicitation to sell or a solicitation of an offer to buy any shares of any fund or security and it is your responsibility to inform yourself of, and to observe, all applicable laws and regulations of your relevant jurisdiction. If any funds are mentioned or inferred in this material, such funds may not been registered with the securities regulators of Argentina, Brazil, Chile, Colombia, Mexico, Panama, Peru, Uruguay or any other securities regulator in any Latin American country and thus, may not be publicly offered in any such countries. The securities regulators of any country within Latin America have not confirmed the accuracy of any information contained herein. No information discussed herein can be provided to the general public in Latin America. The contents of this material are strictly confidential and must not be passed to any third party

This material is restricted to distribution to Non-U.S. Persons outside the United States within the meaning of Regulation S under the U.S. Securities Act Of 1933, as amended (the "Securities Act"). Any securities described herein may not be registered under the Securities Act or with any securities regulatory authority of any state or other jurisdiction and may not be offered, sold, pledged or otherwise transferred except to persons outside the U.S. in accordance with Regulation S under the Securities Act pursuant to the terms of such securities. In particular, any UCITS funds mentioned herein are not available to investors in the U.S. and this material cannot be construed as an offer of any UCITS fund to any investor in the U.S.

iShares funds are not sponsored, endorsed, or promoted by MSCI, and MSCI bears no liability with respect to any such funds or any index on which such funds are based. The Prospectus contains a more detailed description of the limited relationship that MSCI has with BlackRock and any related funds.

Any research in this document has been procured and may have been acted on by BlackRock for its own purpose. The results of such research are being made available only incidentally. The views expressed do not constitute investment or any other advice and are subject to change. They do not necessarily reflect the views of any company in the BlackRock Group or any part thereof and no assurances are made as to their accuracy.

© 2024 BlackRock, Inc. All Rights reserved. BLACKROCK, BLACKROCK SOLUTIONS and iSHARES are trademarks of BlackRock, Inc. or its subsidiaries in the United States and elsewhere. All other trademarks are those of their respective owners.