MAINFIRST



MAINFIRST - GLOBAL EQUITIES FUND (B)

Factsheet as of 28 March 2024

ISIN LU0864710354 | WKN A1KCCN

This document is promotional material.

INVESTMENT UNIVERSE AND INVESTMENT OBJECTIVE

The Fund invests worldwide in future-oriented companies with structurally expanding business models. Its thematic investment objective is to outperform the MSCI World Index in euro. Individual companies are analysed using a bottom-up approach with a focus on longterm growth potential. The portfolio is high-conviction and actively managed. It generally holds between 30 and 50 single titles. Positions are bought with a very long investment horizon of more than five years. The Fund's equity allocation may be strategically hedged to protect against market volatility.

Risk indicator 1)











SRI (Summary Risk Indicator) scale from 1 (lowest risk) to 7 (highest risk); Risk 1 does not mean a risk-free investment. This indicator may change over time.

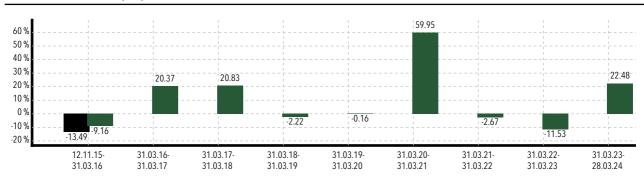
AWARDS 2)

Morningstar® Category Global Large-Cap Growth Equity



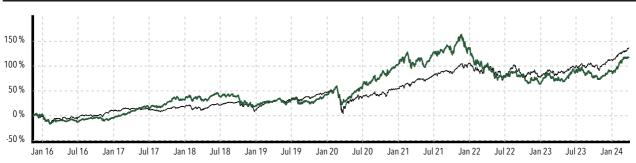


ANNUAL PERFORMANCE IN EUR (IN %)3)4)5)



- Fund without entry charge
- Fund with entry charge

INDEXED PERFORMANCE SINCE INCEPTION IN EUR (IN %) $^{\scriptscriptstyle{(3)}\,4)}\,^{\scriptscriptstyle{(4)}\,6)}$



- MainFirst Global Equities Fund (B) (+117.60 %)
- MSCI World Net Total Return EUR Index (MSDEWIN) (+137.02 %)

CUMULATIVE AND ANNUALIZED PERFORMANCE IN EUR4)

	CUMULATIVE PERFO	•	•				ANNUALIZED PERF	•	•
	MTD	YTD	1 Year	3 Years	5 Years	since Inception	3 Years	5 Years	since Inception
MainFirst - Global Equities Fund (B)	+1.25	+14.15	+27.21	+6.76	+69.23	+117.60	+2.20	+11.08	+9.72
MSCI World Net Total Return EUR Index (MSDEWIN)	+3.39	+11.33	+29.59	+39.82	+85.01	+137.02	+11.81	+13.08	+10.85

Historical performance is not an indicator for current or future performance. The performance data does not take into account the issue and redemption of the commissions and costs charged per

MAINFIRST - GLOBAL EQUITIES FUND (B)

TOP 10 P

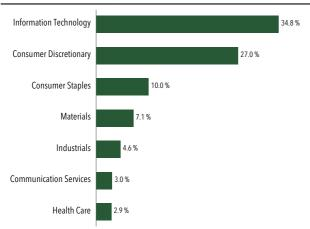
OSITIONS (28.0)3.24) ⁴⁾⁷
----------------	-----------------------

Name	Country	Sector	Assets
AMAZON.COM INC	United States	Consumer Discretionary	4.95 %
CIE FINANCIERE RICHEMONT-REG	Switzerland	Consumer Discretionary	4.66 %
MICROSOFT CORP	United States	Information Technology	4.46 %
NVIDIA CORP	United States	Information Technology	4.39 %
XETRA-GOLD	Global	Commodities	4.32 %
TAIWAN SEMICONDUCTOR-SP ADR	Taiwan	Information Technology	4.04 %
L'OREAL	France	Consumer Staples	4.01 %
TRIP.COM GROUP LTD	China	Consumer Discretionary	3.98 %
AMUNDI PHYSICAL GOLD ETC	Global	Commodities	3.81 %
AXON ENTERPRISE INC	United States	Industrials	3.44 %
Assets in Top 10 Holdings in %	•••••	•••••••••••••••••••••••••••••••••••••••	42.06 %

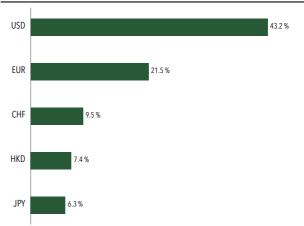
KEY FIGURES (28.03.24)4)

5 Years	Fund
Volatility	17.88 %
Tracking Error	15.05 %
Sharpe-Ratio	0.58
Information Ratio	0.16
Maximum Drawdown	-37.98 %
Active Share	83.20 %
Value at risk	7.22 %
Gross Equity Exposure	89.29 %
Net Equity Exposure	74.04 %
ESG Risk Score	20.36
ESG Risk Score Coverage	89.29 %

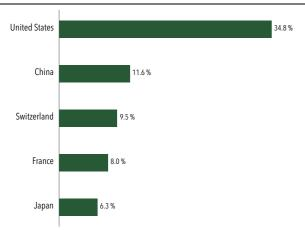
SECTOR ALLOCATION (28.03.24) 4) 7)



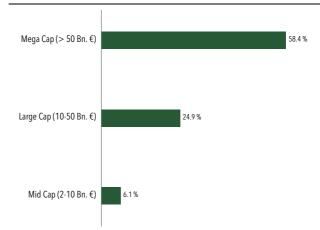
CURRENCY (28.03.24)4)



COUNTRIES (28.03.24)4)



MARKET CAPITALISATION (28.03.24)4)



KEY DATA Management

Asset Manager
Portfolio Manager Benchmark
ISIN WKN NAV (28.03.24) Fund Size (28.03.24)

ETHENEA Independent Investors S.A. Inception Date

MainFirst Affiliated Fund Managers
(Deutschland) GmbH
Frank Schwarz
MSCI World Net Total Return EUR Index
MSCI World Net Total Return EUR Index
MSCI World Net Total Return EUR Index
Last distribution (MSDEWIN) LU0864710354 A1KCCN 208.57 EUR 267.59 million EUR

Domicile Last distribution Investment region Min. initial investment 12 November 2015 Entry Charge (max) Luxembourg Redemption fee
EUR Management fee p.a. (effective)
Yes Performance Fee (max) Distributing High Watermark
11 April 2023 Ongoing costs®) Global Fiscal Year-End 0.00 EUR

up to 5.00 % none 1.50 % up to 15.00 % Yes 2.07 % 31 December

MAINFIRST - GLOBAL EQUITIES FUND (B)

OPPORTUNITIES

- Flexible investment policy without benchmarking
- Equity funds: price increases based on market, sector and company developments
- Foreign exchange gains, if applicable

RISKS

- Equity funds: price reductions based on market, sector and company developments
- Generally: country risk, solvency and/or credit risks of issuers and/or counterparties
- Use of derivative financial instruments, if applicable
- Foreign exchange risks, if applicable
- The share value may drop below the purchase price the customer paid for the share at any

For detailed information on opportunities and risks, please refer to the current sales prospectus.

FOOTNOTES

- 1) Source: PRIIP-KID. Any investment involves a general risk of loss of capital.
- 2) Morningstar Rating for Funds: Morningstar rates mutual funds and ETFs from 1 to 5 stars based on how well they've performed (after adjusting for risk and accounting for sales charges) in comparison to similar funds and ETFs.

http://www.morningstar.com/invglossary/morningstar_rating_for_funds.aspx

FNG label: The FNG label is the quality standard for sustainable investment funds in Germanspeaking countries. It was launched in 2015 after a three-year development process involving key stakeholders. The associated sustainability certification must be renewed annually. https://fng-siegel.org/

PRI: MainFirst is a signatory to the Principles for Responsible Investment (PRI) supported by the United Nations. The principles were developed by the UNEP Finance Initiative (Geneva) and the UN Global Compact (New York) hand-in-hand with an international expert group of institutional investors.

https://www.mainfirst.com/en/asset-management/responsible-investment/pri/

- 3) The performance is calculated in EUR and according to the BVI method, taking into account all costs and fees with the exception of the entry charge.
- 4) Source: own calculations MainFirst.
- 5) Model calculation: With an investment of 1,000.00 EUR for a typical investment period of 5 years the result for the investor would be reduced as follows: On the first day of the investment by the subscription fee of 50.00 EUR (5.00%), as well as annually by the incurred deposit and management fees.
- 6) Past performance cannot be taken as a guarantee of future performance.
- 7) Sector Allocation GICS.
- 8) The "Ongoing costs" mentioned in this section do not include transaction costs. Detailed information on the costs and their impact on your investment can be found in the key Information document (PRIIPs-KID), the sales prospectus and the latest annual report.

DISCLAIMER

This is a marketing communication.

Please read the prospectus and the key information documents (PRIIPs-KIDs) before investing in the fund.

It is for information purposes only and provides the addressee with guidance on our products, concepts and ideas. It is not permitted to forward this information, either in whole or in part and regardless of the form, to third parties. The issued units of the fund may only be offered for sale in those jurisdictions in which such an offer or sale is permitted. Accordingly, the units may not be offered for sale or sold within the US, or either to or on account of US citizens or US persons resident in the United States. The detailed instructions in the current sales prospectus on the purchase of fund units apply and must be unreservedly complied with.

This does not form the basis for any purchase, sale, hedging, transfer or mortgaging of assets. None of the information contained herein constitutes an offer to buy or sell any financial instrument nor is it based on a consideration of the personal circumstances of the addressee. It is also not the result of an objective or independent analysis. No advisory relationship is established either by reading the document or by listening to it during a presentation. All contents are for information purposes only and cannot replace professional and individual investment advice. For detailed information about opportunities and risks, as well as information relating to the investor profile and the investment policy of our products, please refer to the current sales prospectus. The statutory sales documents (sales prospectus and key information documents (PRIIPs-KIDs), supplemented by the semi-annual and annual reports), which provide detailed information on the purchase of units and the associated opportunities and risks, form the sole authoritative and legally binding basis for the purchase of units.

The aforementioned sales documents in German (as well as in unofficial translations in other languages) can be found at www.mainfirst.com and are available free of charge from the investment company Ethenea Independent Investors S.A. and the custodian bank, as well as from the respective national paying or information agents and from the representative in Switzerland. These are: Austria, Belgium, Germany, Liechtenstein, Luxembourg: DZ PRIVATBANK S.A., 4, rue Thomas Edison, L-1445 Strassen, Luxembourg; France: Société Générale Securities Services, Société anonyme, 29 boulevard Haussmann, 75009 Paris; Italy: Allfunds Bank Milan, Via Bocchetto, 6, 20123 Milano; SGSS S.p.A., Via Benigno Crespi 19A-MAC2, 20159 Milano; Portugal: BEST - Banco Eletronico de Servico Toal S.A., Praca Marques de Pombal, 3A,3, Lisbon; Spain: Société Générale Securities Services Sucursal en Espana, Plaza Pablo Ruiz Picasso, 1, 28020 Madrid; Switzerland: Representative: IPConcept (Schweiz) AG, Münsterhof 12, CH-8022 Zürich.

The investment company may terminate existing distribution agreements with third parties or withdraw distribution licences for strategic or statutory reasons, subject to compliance with any dead-lines. A summary of the investor rights in German and English, as well as in other languages in individual cases, can be downloaded free of charge in electronic form from the company's website at www.ethenea.com/summary-of-investor-rights. Explicit reference is made to the detailed risk descriptions in the sales prospectus.

Past performance should not be taken as an indication or guarantee of future performance. In principle, prices, values, and returns can both rise and fall, up to and including the total loss of the capital invested, and assumptions and information can change without prior notice. Positive performance in the past is therefore no guarantee of positive performance in the future. The composition of the portfolio may change at any time. No guarantee can be given that the targeted market forecasts will be achieved. The complete and detailed risk descriptions in the sales prospectus apply. Despite careful research, no guarantee can be given that the information is correct, complete or up to date. The content and information are subject to copyright protection. The most recent NAV is available on the investment company's website www.ethenea.com.

The information and opinions expressed in this document represent the assessment of MainFirst or third parties belonging to the group of companies at the time of publication and may change at any time without prior notice. Future expectations may differ considerably from actual results.

The tax situation and impact of an investment decision must always be assessed on an individual basis. Investors should seek professional advice, particularly with regard to legal and tax aspects, before making an individual investment decision.

MainFirst or its affiliated distribution partners may receive remuneration from the distribution of the product. The regulations on remuneration and costs pursuant to the current sales prospectus apply.

Copyright © 2024 MainFirst Group (consisting of companies belonging to MainFirst Holding AG, herin "MainFirst"). All rights reserved.