**FACTSHEET** 

29/02/2024

#### **EQUITY**

# Key Information (Source: Amundi)

Net Asset Value (NAV): 206.11 (GBP) Assets Under Management (AUM):

Replication type: Synthetical

100% SG GLOBAL QUALITY INCOME INDEX

Date of the first NAV: 27/11/2012 First NAV: 100.00 (GBP)

switching, redeeming and/or transferring shares."

# **Objective and Investment Policy**

The Lyxor SG Global Quality Income NTR UCITS ETF Acc is a UCITS compliant exchange traded fund that aims to track the benchmark index SG Global Quality Income NTR.

#### Risk Indicator (Source: Fund Admin)



The risk indicator assumes you keep the product for 5

The summary risk indicator is a guide to the level of risk of this product compared to other products. It shows how likely it is that the product will lose money because of movement in the markets or because we are not able to pay you.

It is important for potential investors to evaluate the risks described below and in the fund prospectus which can be found on www.amundietf.com

CAPITAL AT RISK: ETFs are tracking instruments: Their risk profile is similar to a

CAPITAL AT RISK: ETFs are tracking instruments: Their risk profile is similar to a direct investment in the Underlying Index. Investors' capital is fully at risk and investors may not get back the amount originally invested.

REPLICATION RISK: The fund objectives might not be reached due to unexpected events on the underlying markets which will impact the index calculation and the efficient fund replication.

COUNTERPARTY RISK: Investors are exposed to risks resulting from the use of an OTC Swap with MORGAN STANLEY BANK AG, SOCIETE GENERALE. In-line with UCITS guidelines, the exposure to the counterparty cannot exceed 10% of the total fund assets. Physically replicated ETFs may have counterparty risk. the total fund assets. Physically replicated ETFs may have counterparty risk

the total fund assets. Physically replicated ETFs may have counterparty risk resulting from the use of a Securities Lending Programme.

UNDERLYING RISK: The Underlying Index of a Amundi ETF may be complex and volatile. When investing in commodities, the Underlying Index is calculated with reference to commodity futures contracts exposing the investor to a liquidity risk linked to costs such as cost of carry and transportation. ETFs exposed to Emerging Markets carry a greater risk of potential loss than investment in Developed Markets as they are exposed to a wide range of unpredictable Emerging Market risks. Emerging Market risks.

CURRENCY RISK: ETFs may be exposed to currency risk if the ETF is denominated in a currency different to that of the Underlying Index they are tracking. This means that exchange rate fluctuations could have a negative or

positive effect on returns.

LIQUIDITY RISK: Liquidity is provided by registered market-makers on the respective stock exchange where the ETF is listed. On-exchange liquidity may be limited as a result of a suspension in the underlying market represented by the Underlying Index tracked by the ETF; a failure in the systems of one of the relevant stock exchanges, The market-maker systems; or an abnormal trading situation or event.

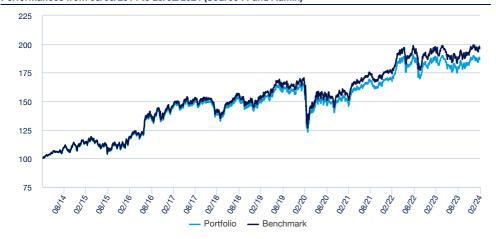
NAV and AUM as of: 29/02/2024 202.30 ( million GBP ) ISIN code: LU0855692520

Benchmark

(EUR - NET TOTAL RETURN)

# Returns (Source: Fund Admin) - Past performance does not predict future returns

# Performances from 03/03/2014 to 29/02/2024 (Source: Fund Admin)



« Technical net asset values may be calculated and published for any calendar day (excluding Saturdays and Sundays) that is neither a

business day nor a transaction day. These technical net asset values are merely indicative and will not be the basis for purchasing,

# Cumulative returns\* (Source: Fund Admin)

	YTD	1 month	3 months	1 year	3 years	5 years	10 years
Since	29/12/2023	31/01/2024	30/11/2023	28/02/2023	26/02/2021	28/02/2019	28/02/2014
Portfolio	-0.34%	-0.23%	2.29%	1.54%	28.23%	25.95%	85.74%
Benchmark	-0.25%	-0.19%	2.42%	2.12%	30.29%	29.38%	95.20%
Spread	-0.09%	-0.04%	-0.13%	-0.58%	-2.06%	-3.43%	-9.46%

### Calendar year performance\* (Source: Fund Admin)

	2023	2022	2021	2020	2019	2018	2017	2016	2015	2014
Portfolio	3.14%	7.66%	12.24%	-6.02%	12.47%	-4.65%	6.15%	24.35%	2.56%	9.56%
Benchmark	3.73%	8.22%	12.79%	-5.49%	13.08%	-4.12%	6.63%	24.90%	2.99%	10.01%
Spread	-0.59%	-0.56%	-0.55%	-0.52%	-0.60%	-0.53%	-0.48%	-0.54%	-0.44%	-0.45%

# Risk indicators (Source: Fund Admin) \*

	1 year	3 years
Portfolio volatility	9.13%	9.97%
Benchmark volatility	9.12%	9.95%
Ex-post Tracking Error	0.02%	0.02%
Sharpe ratio	-0.47	0.66

\* Volatility is a statistical indicator that measures an asset's variations around its average value. For example, market variations of +/- 1.5% per day correspond to a volatility of 25% per year.

The Tracking Error represents the annualised volatility of the performance differences between the ETF and the benchmark





<sup>\*</sup> Source: Amundi. The above cover complete periods of 12 months for each calendar year. Past performance is no predictor of current and future results and does not guarantee future yield. Any losses or gains do not take into consideration any costs, commissions and fees incurred by the investor in the issue and buyout of the shares (e.g. taxes, brokerage fees or other commissions deducted by the financial intermediary). If performance is calculated in a currency other than the euro, any losses or gains generated can thereby be affected by exchange rate fluctuations (both upward and downward). The discrepancy accounts for the performance difference between the portfolio and the index





## Index Data (Source : Amundi)

#### **Description of the Index**

The index is built on the principle that dividends have historically dominated equity returns in the long run. Starting with a universe of global developed market equities with a minimum market cap of US\$ 3bn, the equal-weighted index is designed to capture high quality companies (ex Financials), with a strong balance sheet, and a high and sustainable dividend yield.

#### Information (Source: Amundi)

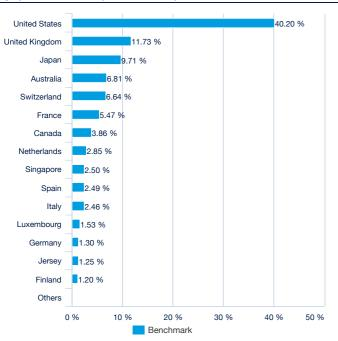
Asset class : **Equity** Exposure : **International** 

Holdings: 75

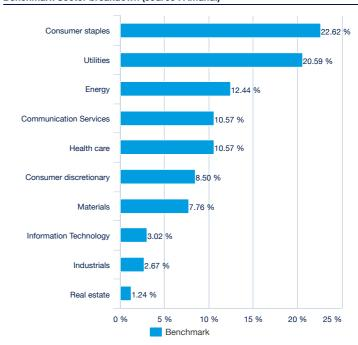
#### Top 10 benchmark holdings (source : Amundi)

	% of assets (Index)
NITERRA CO LTD	1.59%
WESFARMERS LTD	1.54%
TENARIS SA	1.53%
INTL BUSINESS MACHINES CORP	1.53%
MICHELIN (CGDE)	1.50%
CANON INC	1.49%
ABBVIE INC	1.49%
ANTERO MIDSTREAM CORP	1.49%
KONINKLIJKE KPN NV	1.44%
HOLCIM LTD	1.44%
Total	15.04%

#### Geographical breakdown (Source: Amundi)



### Benchmark Sector breakdown (source : Amundi)









# Listing data (source : Amundi)

Place	Hours	CCY	Mnemo	<b>Bloomberg Ticker</b>	Bloomberg iNAV	Reuters RIC	Reuters iNAV
London Stock Exchange	9:00 - 17:30	USD	SGQI	SGQD LN	SGQDIV	SGQD.L	SGQDIV
London Stock Exchange	9:00 - 17:30	GBP	SGQI	SGQL LN	SGQLIV	SGQL.L	SGQLIV

#### Principal characteristics (Source: Amundi)

Fund structure	SICAV under Luxembourg law
UCITS compliant	UCITS
Management Company	Amundi Luxembourg SA
Administrator	SOCIETE GENERALE LUXEMBOURG
Custodian	SOCIETE GENERALE LUXEMBOURG
Independent auditor	PRICEWATERHOUSECOOPERS LUXEMBOURG
Share-class inception date	27/11/2012
Share-class reference currency	GBP
Classification	Not applicable
Type of shares	Accumulation
ISIN code	LU0855692520
Minimum investment to the secondary market	1 Share(s)
Frequency of NAV calculation	Daily
Ongoing charges	0.45% ( realized ) - 26/09/2022
Entry charge (maximum)	5.00%
Exit charge (maximum)	5.00%
Fiscal year end	September

# **Index Providers**

The Sub-Fund does not benefit in any manner whatsoever from the sponsorship, support or promotion and is not sold by Amundi AM (the "Sponsor"). The Sponsor makes no warranty, whether express or implied, relating to (i) the merchantability or fitness for a particular purpose of the Index, and (ii) the results of the use of the Index or any data included therein. The Sponsor shall have no liability for any losses, damages, costs or expenses (including loss of profits) arising, directly or indirectly, from the use of the Index or any data included therein. The levels of the Index do not represent a valuation or a price for any product referencing such Index. The Sponsor gives no assurance regarding any modification or change in any methodology used in calculating the Index and is under no obligation to continue the calculation, publication and dissemination of the Index. The Sub-Fund is not in any way sponsored, endorsed or promoted by Solactive A.G. Solactive AG does not make any warranty or representation whatsoever express or implied, either as to the results to be obtained as to the use of the Index or the figure as which the Index stands at any particular day or otherwise. The Index is the sole and exclusive property of the Sponsor.







#### Important information

This document is of a commercial nature and not of a regulatory nature.

It is each investor's responsibility to ascertain that it is authorised to subscribe, or invest into this product.

Prior to investing in the product, investors should seek independent financial, tax, accounting and legal advice.

Amundi Global Equity Quality Income is an investment company with Variable Capital (SICAV) incorporated under Luxembourg Law, listed on the official list of Undertakings for Collective Investment, authorised under Part I of the Luxembourg Law of 17th December 2010 (the "2010 Law") on Undertakings for Collective Investment in accordance with provisions of the Directive 2009/65/EC (the "2009 Directive") and subject to the supervision of the Commission de Surveillance du Secteur Financier (CSSF). The product is a sub-fund of Amundi Global Equity Quality Income and has been approved by the CSSF and has been notified to the AMF to be marketed in France. Amundi Asset Management ("Amundi AM") recommend that investors read carefully the "risk factors" section of the product's prospectus and the "Risk and reward" section

Amundi Asset Management ("Amundi AM") recommend that investors read carefully the "risk factors" section of the product's prospectus and the "Risk and reward" section of the Key Investor Information Document (KIID). The prospectus in English and the KIID in French are available free of charge on <a href="https://www.amundietf.com">wwww.amundietf.com</a> or upon request to info@amundietf.com

The attention of investors is drawn to the fact that, the prospectus is only available in English.

Units of a specific UCITS ETF managed by an asset manager and purchased on the secondary market cannot usually be sold directly back to the asset manager itself. Investors must buy and sell units on a secondary market with the assistance of an intermediary (e.g. a stockbroker) and may incur fees for doing so. In addition, investors may pay more than the current net asset value when buying units and may receive less than the current net asset value when selling them.

Updated composition of the product's investment portfolio is available on <a href="www.amundietf.com">www.amundietf.com</a>. In addition, the indicative net asset value is published on the Reuters and Bloomberg pages of the product, and might also be mentioned on the websites of the stock exchanges where the product is listed.

There is no guarantee that the fund's objective will be met. The fund may not always be able to replicate exactly the performance of the index (or indices).

This product includes a risk of capital loss. The redemption value of this product may be less than the amount initially invested. In a worst case scenario, investors could sustain the loss of their entire investment.

The index referred to herein (the "Index") is not sponsored, approved or sold by Amundi Asset Management ("Amundi AM"). Amundi AM shall not assume any responsibility in this respect. The accuracy, completeness or relevance of the information which has been drawn from external sources is not guaranteed although it is drawn from sources reasonably believed to be reliable. Subject to any applicable law, Amundi AM shall not assume any liability in this respect. The market information displayed in this document is based on data at a given moment and may change from time to time.

THIS DOCUMENT DOES NOT CONSTITUTE AN OFFER FOR SALE OF SECURITIES IN THE UNITED STATES OF AMERICA. THE PRODUCT HEREIN DESCRIBED WILL NOT BEREGISTERED UNDER THE U.S. SECURITIES ACT OF 1933, AS AMENDED (THE "U.S. SECURITIES ACT") AND MAY NOT BE OFFERED OR SOLD IN THE UNITED STATES OF AMERICAWITHOUT BEING REGISTERED OR BEING EXEMPTED FROM REGISTRATION UNDER THE U.S. SECURITIES ACT.

This factsheet is issued by Amundi Asset Management, société anonyme à directoire et conseil de surveillance having its registered office at 91-93, boulevard Pasteur, 75015Paris (France), 419 223 375 RCS Nanterre, authorized and regulated by the Autorité des marchés financiers (AMF). Amundi AM is represented in the UK by Amundi Asset Management UK LLP, which isauthorized and regulated by Financial Conduct Authority in the UK.

