This is a marketing communication. For Professional Clients only and, in Switzerland, for Qualified Investors only. In the Middle East, provided solely for use by the intended recipient. BNY Mellon Investments Switzerland GmbH is a financial services provider in Switzerland and is required to categorise clients, excluding financial intermediaries, in accordance with the Financial Services Act (FinSA). For the purposes of this communication, we have categorised you as a professional client. Professional clients are entitled to provide notification in writing if they wish to be re-categorised.



BNY Mellon Long-Term Global Equity Fund

INVESTMENT MANAGER

WALTER SCOTT Walter Scott & Partners Limited: A classical, fundamental and long-term

global equity investment management firm based in Edinburgh, Scotland.

GENERAL INFORMATION

€ 1,600.51 Total net assets (million) Active Share (%) 86.4 Performance Benchmark MSCI World NR Lipper Global - Equity Global Lipper sector Fund type ICVC Fund domicile Ireland Fund manager Team approach Base currency EUR EUR, GBP, USD, SGD, JPY Currencies available Fund launch 04 Apr 2008 SFDR Categorisation Article 8

EURO C (ACC.) SHARE CLASS DETAILS

18 Apr 2008 Inception date Min. initial investment € 5.000.000 Max. initial charge 5.00% Annual mgmt charge 1.00% ISIN IE00B29M2K49 Registered for sale in:AT, BE, CH, CO, DE, DK, ES, FI, FR,

GB, GG, IE, IL, IT, JE, LU, NL, NO, PE, PT, SE, SG, UY Costs incurred when purchasing, holding, converting or selling any investment, will impact returns. Costs may increase or decrease as a result of currency and exchange rate fluctuations. For more details please read the KID document

DEALING

09:00 to 17:00 each business day Valuation point: 12:00 Dublin time

FUND RATINGS



Source & Copyright: Morningstar ratings © 2024 Morningstar. All Rights Reserved. Ratings are collected on the first business day of the month.

INVESTMENT OBJECTIVE

To achieve long-term capital appreciation through investing primarily (meaning at least three quarters of the Fund's total appreciation) and the primarily of the fund of thassets) in a portfolio of equity and equity related securities of companies located throughout the world.

PERFORMANCE BENCHMARK

The Fund will measure its performance against the MSCI World NR Index (the "Benchmark").

The Fund is actively managed, which means the Investment Manager has absolute discretion to invest outside the Benchmark subject to the investment objective and policies disclosed in the Prospectus. While the Fund's holdings may include constituents of the Benchmark, the selection of investments and their weightings in the portfolio are not influenced by the Benchmark. The investment strategy does not restrict the extent to which the Investment Manager may deviate from the Benchmark

PERFORMANCE DISCLOSURE

Past performance is not a guide to future performance. The value of investments can fall. Investors may not get back the amount invested. Income from investments may vary and is not guaranteed. Please refer to the prospectus and the KID/ KIID before making any investment decisions. Documents are available in English and an official language of the jurisdictions in which the Fund is registered for public sale. Go to www.bnymeilonim.com. For a full list of risks applicable to this fund, please refer to the Prospectus or other offering documents.

5 YEAR CUMULATIVE PERFORMANCE (%)



PERFORMANCE SUMMARY (%)

	` '										
							Annualised				
	1M	3M	Υ	TD (TD	1YR	!	2	2YR	3YR	į	5YR
Euro C (Acc.)	1.89	9.67	9	.67	18.8	6	8	3.77	10.26	5 1	1.10
Euro A (Acc.)	1.81	9.41	9	9.41		9		7.70	9.17	1	0.00
Euro S (Acc.)	1.93	9.80	9	.80	19.9	2	ć	9.30	10.80) 1	1.61
Euro W (Acc.)	1.91	9.74	9	.74	19.16	ŝ	ć	9.05	10.54	1	1.38
Performance Benchmark	3.42	11.37	1	1.37	25.8	6	ć	9.46	11.70	1	2.93
Sector	2.98	8.72	8	3.72	17.79	9	Ę	5.02	5.98	8	3.94
USD C (Acc.)	1.70	7.17	7	7.17 18.22		-	7.41	7.24	1	0.24	
USD A (Acc.)	1.63	6.90	6	.90	17.0	1	6	3.33	6.16	(9.14
USD W (Acc.)	1.72	7.21	7	.21	18.4	8	-	7.66	7.49	1	0.51
Performance Benchmark	3.21	8.88	8	.88	25.1	1	-	7.84	8.60	1	2.06
Sector	2.77	6.29	6	.29	17.09	9	3	3.47	3.04	8	3.11
SGD B (Acc.)	2.02	9.51	9	.51	19.3	2	6	3.44	6.59	Ç	9.27
Performance Benchmark	3.60	11.40	1	1.40	27.00)	-	7.44	8.46	1	1.56
Sector	3.16	8.74	8	3.74	18.8	8	3	3.23	3.08		7.71
No. of funds in sector	1,570	1,546	1,	1,546 1,		В	1	,319	1,156	;	865
Quartile Euro C (Acc.)	-	-		-	2			1	1		2
	2014	2015	2016	2017	2018	20	19	2020	2021	2022	2023
Fund	16.12	10.76	8.27	8.64	2.37	31	.83	7.26	26.61	-14.56	18.28
Performance Benchmark	19.50	10.42	10.73	7.51	-4.11	30	.02	6.33	31.07	-12.78	19.60

	2014	2015	2010	2017	2010	2019	2020	2021	2022	2023
Fund	16.12	10.76	8.27	8.64	2.37	31.83	7.26	26.61	-14.56	18.28
Performance Benchmark	19.50	10.42	10.73	7.51	-4.11	30.02	6.33	31.07	-12.78	19.60
Sector	14.52	9.13	6.54	8.69	-7.37	26.35	8.03	23.20	-15.42	13.89

ANNUAL PERFORMANCE TO LAST QUARTER END (%)

From	Mar 2019	Mar 2020	Mar 2021	Mar 2022	Mar 2023
То	Mar 2020	Mar 2021	Mar 2022	Mar 2023	Mar 2024
Fund	-5.60	33.82	13.30	-0.43	18.86

Source: Lipper as at 31 March 2024. Fund performance Euro C (Acc.) calculated as total return, based on net asset value, including charges, but excluding initial charge, income reinvested gross of tax, expressed in share class currency. The impact of the initial charge, which may be up to 5%, can be material on the performance of your investment. Performance figures including the initial charge are available upon request. Returns may increase or decrease as a result of currency fluctuations

BNY Mellon Investment Management EMEA Limited - Client Services

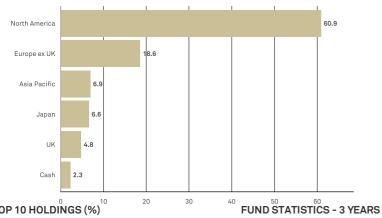
Tel: +44 20 7163 2367 Fax: +44 20 7163 2039

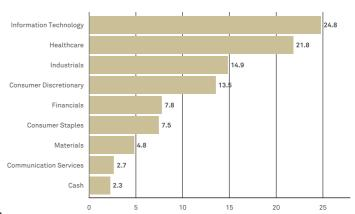
Email:internationalsales@bnymellon.com

Web: www.bnymellonim.com

GEOGRAPHICAL ALLOCATION (%)

INDUSTRIAL ALLOCATION (%)






				10		
TOP '	10	HOL	DIN.	GS	(%)	

Source: BNY Mellon Investment Management EMEA Limited

	Fund
Novo Nordisk	4.2
Microsoft Corporation	3.7
Taiwan Semiconductor - ADR	2.9
Linde	2.9
Keyence	2.8
Mastercard	2.8
Alphabet	2.7
Amphenol	2.5
Edwards Lifesciences	2.3
ASML	2.2

Jensen Alpha	-0.10
Beta	0.99
Correlation	0.95
Annualised Information Ratio	-0.28
Annualised Sharpe Ratio	0.58
Annualised Tracking Error	4.56
R²	0.90
Annualised Standard Deviation	14.43
Maximum Drawdown	-17.51
VaR Normal 95%	-6.04

RISK AND REWARD PROFILE - EURO C (ACC.)



The summary risk indicator is a guide to the level of risk of this product compared to other products. It shows how likely it is that the product will lose money because of movements in the markets or because we are not able to pay you.

We have classified this product as 4 out of 7, which is a medium risk class. This rates the potential losses from future performance at a medium level, and poor market conditions could impact the capacity of BNY Mellon Fund Management (Luxembourg) S.A. to pay you.

SHARE CLASS TABLE

	ISIN	Sedol	WKN	AMC		ISIN	Sedol	WKN	AMC
Euro A (Acc.)	IE00B29M2H10	B29M2H1	A0NG0W	2.00%	USD A (Acc.)	IE00B29M2J34	B29M2J3	A0NG0X	2.00%
Euro S (Acc.)	IE00B43TC947	B43TC94	A12E5A	0.50%	USD W (Acc.)	IE00B90D9370	B90D937	A1T9PV	0.75%
Euro W (Acc.)	IE00B90PV268	B90PV26	A1W05B	0.75%	SGD B (Acc.)	IE00BYX1GS74	BYX1GS7	A2N9ZT	1.50%
USD C (Acc.)	IE00B29M2L55	B29M2L5	A0NG0Z	1.00%					

Ongoing costs are taken from the latest EMT file, ongoing charge is taken from the latest KID/KIID.

IMPORTANT INFORMATION

For Professional Clients and, in Switzerland, for Qualified Investors only. Investment Managers are appointed by BNY Mellon Investment Management EMEA Limited (BNYMIM EMEA), BNY Mellon Fund Managers Limited (BNYMFM), BNY Mellon Fund Management (Luxembourg) S.A. (BNY MFML) or affiliated fund operating companies to undertake portfolio management activities in relation to contracts for products and services entered into by clients with BNYMIM EMEA, BNY MFML or the BNY Mellon funds. Portfolio holdings are subject to change, for information only and are not investment recommendations. Calls may be recorded. For more information visit our Privacy Policy www.bnymellonim.com. BNY Mellon is the corporate brand of The Bank of New York Mellon Corporation and its subsidiaries.

The fund is a sub-fund of BNY Mellon Global Funds, plc, an open-ended investment company with variable capital (ICVC), with segregated liability between sub-funds. Incorporated with limited liability under the laws of Ireland and authorised by the Central Bank of Ireland as a UCITS Fund. The Management Company is BNY Mellon Fund Management (Luxembourg) S.A. (BNY MFML), regulated by the Commission de Surveillance du Secteur Financier (CSSF). Registered address: 2-4 Rue Eugène Ruppert L-2453 Luxembourg. Information on investor rights including the complaints handling policy and investor redress mechanisms is available at www.bnymellonim.com. The Manager may terminate the arrangements made for the marketing of one or more sub-funds of BNYMGF in one or more EU Member States and shareholders will receive prior notification in this event. In Austria, the current Prospectus and the Key Investor Information Document are available free of charge from Raiffeisen Zentralbank Österreich Aktiengesellschaft, Am Stadtpark 9, A-1030 Vienna. In Belgium, the KIID, Prospectus, articles of association and latest annual report are freely available upon request to from the paying agent: JP Morgan Chase Bank, 1 Boulevard du Roi Albert II, B-1210 Bruxelles, Belgium. The Prospectus, KIIDs, articles of association, annual and half-yearly financial reports are available in French. In France, the KIID, Prospectus, articles and latest annual report are freely available upon request to the centralising agent: BNP Paribas Securities Services, 3 rue d'Antin, 75002 Paris, tél: 00 33 1 42 98 10 00. In Germany, the prospectus is available from BNY Mellon Fund Management (Luxembourg) S.A. (BNY MFML), German branch, MesseTurm Friedrich-Ebert-Anlage 49, 60308 Frankfurt am Main, Germany. In Spain, BNY Mellon Global Funds is registered with the CNMV, Registration No. 267. In Switzerland, the Company is established as an open-ended umbrella type investment company under Irish law and the Sub-funds are authorised by FINMA for distribution to non-qualified investors in or from Switzerland. The Swiss representative is Carnegie Fund Services S.A., 11, rue du Général-Dufour, 1204 Geneva. The Swiss paying agent is Banque Cantonale de Genève, 17, quai de l'Ile, 1204 Geneva. Investors in Switzerland can obtain the documents of the Company, such as the Prospectus, the KIIDs, the Memorandum and Articles of Association, the semi-annual and annual reports, each in their latest version as approved by FINMA, in German, and further information free of charge from the Swiss representative. Issued in the **UK** by BNY Mellon Investment Management EMEA Limited, BNY Mellon Centre, 160 Queen Victoria Street, London EC4V 4LA. Registered in England No. 1118580. Authorised and regulated by the Financial Conduct Authority. Issued in **Europe** (ex-Switzerland) by BNY Mellon Fund Management (Luxembourg) S.A. (BNY MFML), a public limited company (société anonyme) incorporated and existing under Luxembourg law under registration number B28166 and having its registered address at 2-4 Rue Eugène Ruppert L-2453 Luxembourg. BNY MFML is regulated by the Commission de Surveillance du Secteur Financier (CSSF). Issued in Switzerland by BNY Mellon Investments Switzerland GmbH, Bärengasse 29, CH-8001 Zürich, Switzerland. In the Middle East the Bank of New York Mellon, DIFC Branch (the "Authorised Firm") is communicating these materials on behalf of The Bank of New York Mellon, Investment Management EMEA Limited ("BNYMIM EMEA"). BNYMIM EMEA is a wholly owned subsidiary of The Bank of New York Mellon Corporation. This material is intended for Professional Clients only and no other person should act upon it. The Authorised Firm is regulated by the Dubai Financial Services Authority and is located at Dubai International Financial Centre, Gate Precinct Building 5 North, Level 6, Room 601, P.O. Box 506723, Dubai, UAE. MIS0036-300624