

UBAM - GLOBAL HIGH YIELD SOLUTION

Monthly Institutional Factsheet | 30.11.2022

Marketing communication for Professional Investors in Switzerland or Professional Investors as defined by the relevant laws, Fund classification under the Sustainable Financial Disclosure Regulation (SFDR): Article 8

PERFORMANCE & KEY METRICS

PERFORMANCE		
	Fund	
November 2022	4.66%	
YTD	-3.69%	
1Y	-1.81%	
3Y	2.45%	
5Y	14.48%	
10Y	67.19%	
Since inception*	94.11%	
2021	4.06%	
2020	0.82%	
2019	12.79%	
*Inception date : 03.12.2010)	



ISIN : LU0569863243 (IC - Share USD)

• 1 YEAR-ROLLING VOLATILITY

- Fund 20.0% 15.0% 10.0% 5.0% 0.0% Mayio 241,09 404 0 Jan 20 JU1-20 Septo Janill Mar.20 May-20 404.20 Janil Mar.21 341-27 Septi Mar.22 34122 404.22 May-21 May22 Sepil \$ 0 0 0 Mar Ser 404 175

KEY METRICS

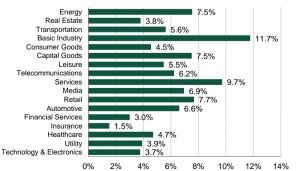
	Fund	
Modified duration, in years	1.9	Average rating (bond portfolio)
Yield, in %*	10.5	Average rating (CDS index)
High yield exposure, in %	111.7	Time to maturity (bond portfolio), in years
US HY exposure, in %	72.5	Time to maturity (CDS index), in years
Euro HY exposure, in %	39.2	Number of holdings (bond portfolio)
Credit spread, in bps	455	Top 10 holdings (bond portfolio), %
Size, in M USD	3,705.3	Number of HY constituents (CDS index)
Volatility (260 days), in %	10.4	Average coupon, in %
*Spread + 12-month expected roll-down + Int	terest rate yield.	

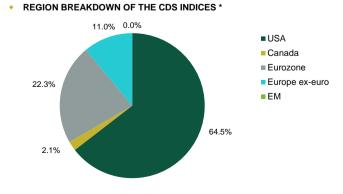
Source: Bloomberg, UBP; data as at 30.11.2022

The CDS exposure neutral point: 100% high yield spread exposure with 67% US high yield CDS Index and 33% European high yield CDS Index.

PORTFOLIO BREAKDOWN







Source: UBP; data as at 30.11.2022

*The CDS exposure neutral point: 100% high yield spread exposure with 67% US high yield CDS Index and 33% European high yield CDS Index.

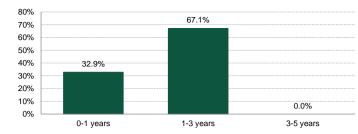
Source: UBP; data as at 30.11.2022

Fund AAA BB-1.4 5.6 34 44.4 175 6.2

Source: UBP; data as at 30.11.2022

NAV : 194.11 USD

MATURITY BREAKDOWN OF THE BOND PORTFOLIO



Source: UBP; data as at 30.11.2022

TOP 10 HOLDINGS OF THE BOND PORTFOLIO*

Name	Weight	Coupon	Currency	Maturity
UNITED STATES TREASURY	6.4%	1.50%	USD	30/11/2024
UNITED STATES TREASURY	5.1%	1.00%	USD	15/12/2024
UNITED STATES TREASURY	4.7%	0.13%	USD	15/10/2023
UNITED STATES TREASURY	4.4%	0.63%	USD	15/10/2024
UNITED STATES TREASURY	4.2%	1.13%	USD	15/01/2025
UNITED STATES TREASURY	4.1%	0.25%	USD	15/06/2023
UNITED STATES TREASURY	4.1%	0.13%	USD	15/08/2023
UNITED STATES TREASURY	3.9%	0.13%	USD	15/07/2023
UNITED STATES TREASURY	3.8%	0.38%	USD	15/04/2024
UNITED STATES TREASURY	3.8%	0.25%	USD	15/06/2024

Total

44.4%

*Only bonds, not including High Yield CDS indices

Source: UBP; data as at 30.11.2022

PERFORMANCE CONTRIBUTION*

Period	Total return before fees	Credit: carry	Credit: spread	Total credit**	Interest rate	Active management
MTD	470	52	295	346	49	75
YTD	-321	497	-600	-102	-246	27

Source: UBP; data as at 30.11.2022

*in bps

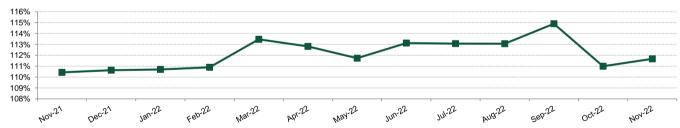
** Total credit= credit: carry+ credit: spread

Past performance is not a guide to current or future results. See the disclaimer at the end of this document.

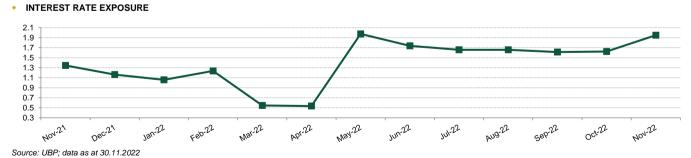
HISTORICAL ANALYSIS

PORTFOLIO DATA							
	Nov-22	Oct-22	Sep-22	Aug-22	Jul-22	Jun-22	May-22
Yield	10.5%	11.7%	12.7%	10.9%	9.5%	10.9%	8.7%
Modified Duration	1.9	1.6	1.6	1.7	1.7	1.7	2.0

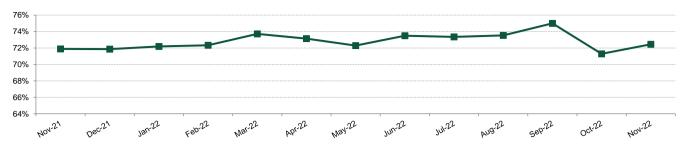
CREDIT EXPOSURE



Source: UBP; data as at 30.11.2022

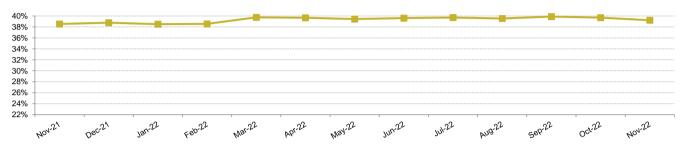


US HIGH YIELD EXPOSURE



Source: UBP; data as at 30.11.2022

EUROPE HIGH YIELD EXPOSURE



Source: UBP; data as at 30.11.2022

ESG SECTION

	Fund	
ESG Quality Score	6.2	
Environmental	6.1	
Social	7.8	
Governance	5.9	
ESG Rating	Α	

Source: @2022 MSCI ESG Research LLC – Reproduced by permission; data as at 30.11.2022 ESG Quality Score /10

	Fund	
Weight Average Carbon Intensity*	2.6	
Weighted Average Carbon Intensity Coverage	12.0%	
Weight Average GHG Intensity**	271.0	
Weighted Average GHG Intensity Coverage	85.0%	

Source: @2022 MSCI ESG Research LLC – Reproduced by permission; data as at 30.11.2022 *(tons CO2e/\$M Sales) - Corporate issuers **(tons CO2e/\$M GDP) - Sovereign issuers

Source: @2022 MSCI ESG Research LLC – Reproduced by permission; data as at 30.11.2022

Although UBP SA's information providers, including without limitation, MSCI ESG Research LLC and its affiliates (the "ESG Parties"), obtain information from sources they consider reliable, none of the ESG Parties warrants or guarantees the originality, accuracy and/or completeness of any data herein. None of the ESG Parties makes any express or implied warranties of any kind, and the ESG Parties hereby expressly disclaim all warranties of merchantability and fitness for a particular purpose, with respect to any data herein. None of the ESG Parties herein. None of the ESG Parties herein all warranties of merchantability and fitness for a particular purpose, with respect to any data herein. None of the ESG Parties have any liability for any errors or omissions in connection with any data herein. Further, without limiting any of the foregoing, in no event shall any of the ESG Parties have any liability for any direct, indirect, special, punitive, consequential or any other damages (including lost profits) even if notified of the possibility of such damages.

APPENDIX

ESG Rating

The ESG Rating is derived from ESG Quality Score. The score is mapped to a seven-letter scale: best (AAA) to worst (CCC). The ESG Quality Score is mapped to a Letter Rating as follows: [8.6,10] -> AA; [7.1, 8.6] -> AA; [5.7, 7.1] -> A; [4.3, 5.7] -> BBB; [2.9, 4.3] -> BB; [1.4, 2.9] -> B, [0; 1.4] -> CCC.

ESG Quality Score

The ESG Quality Score represents either the ESG Ratings Final Industry-Adjusted Score or Government Adjusted ESG Score of the issuer. ESG Ratings indicate how well an issuer manages its most material ESG risks relative to sector peers. Government Ratings indicates overall environmental, social, and governance (ESG) performance of a region. While the three underlying scores (Environmental, Social, Governance) are absolute scores, the ESG Quality Score is relative to industry/regional peers and thus cannot be easily deducted from the three underlying scores. The net exposure of ESG rating positive trend, ESG rating negative trend and ESG tail risk (specifically holdings with CCC and B ESG Ratings) are applied as a multiplier to the weighted average score to calculate the ESG Quality Score.

Environmental Score

The ESG Environmental Score represents either the Intangible Value Assessment (IVA) Environmental Pillar Score or Government Rating Environmental Pillar Score of the issuer. The score indicates how well an issuer manages its environmental issues. Score ranges from 0-10. The Environmental Pillar Score represents the weighted average of all Key Issues that fall under the Environment Pillar.

Social Score

The ESG Social Score represents either the Intangible Value Assessment (IVA) Social Pillar Score or Government Rating Social Pillar Score of the issuer. The score indicates how well an issuer manages its social issues. Score ranges from 0-10. The Social Pillar Score represents the weighted average of all Key Issues that fall under the Social Pillar.

Governance Score

The ESG Governance Score represents either the Intangible Value Assessment (IVA) Governance Pillar Score or Government Rating Governance Pillar Score of the issuer. The score indicates how well an issuer manages its governance issues. Score ranges from 0-10. The Governance Pillar Score represents the weighted average of all Key Issues that fall under the Governance Pillar.

GENERAL INFORMATION

Name	UBAM - Global High Yield Solution	Applicable Management fee ¹	AC USD: 0.40% IC USD: 0.25% UC USD: 0.25%
Legal form	Sub-fund of UBAM, Luxembourg Domiciled SICAV, UCITS	Registered Countries ²	AT, CH, DE, DK, ES, FI, FR, IT, LU, NL, NO, SE, UK, AE, CL, KR, SG,
Base Currency	USD	ISIN	AC USD: LU0569862351 IC USD: LU0569863243 UC USD: LU0862302089
Currency Hedged Share Classes	AUD, CHF, CNH, EUR, GBP, HKD, ILS, NOK, SEK, SGD	Bloomberg Ticker	AC USD: UBGACUS LX IC USD: UBGICUS LX
Cut-off time	13:00 (LU time)	Investment Manager	Union Bancaire Privée, UBP SA
Inception date	03/12/2010	Depositary Bank	BNP Paribas S.A. Luxembourg Branch
Minimum Investment	None	Administrator	CACEIS Bank, Luxembourg Branch
Liquidity	Daily		

1 Main share classes mentioned. Other share classes are available. I: Institutional share class. U: RDR compliant share class. C: Capitalisation share class

² We remind you that depending on the country, certain share classes may or may not be registered. Please inform yourself about them before any subscription.

Subscriptions to shares of the Fund can only be made on the basis of the current Key Investor Information Document (KIID), the full prospectus of the Fund, accompanied by the latest available audited annual report and the latest semi-annual report, if published thereafter and available from the fund's headquarters, the general distributor (Union Bancaire Privée, UBP SA, Geneva), or from the local representative for their country

DISCLAIMER

DISCLAMES

Is narketing document and is interacted for informational and/or marketing purposes only. It interacted to used only by the present(b) to when it was delivered. It may not be reproduced (in whele or in part) or delivered, given, sent or in or how the original capital is any denor present who the produced to market any better to any other present who the produced to an original on parcing Previous different by the relevant less of a sub-resent or how the sub-resent and the original capital is any denor or endor whele or in part, any privacian or where such distribution, publication, or use, in whole the produced to a sub-resent or how the produced to a sub-resent or how the produced to an original on previous who are not Relevant Persons. It is no interacted or distribution, publication, or use, in whole may capital capital is any denor or endor by denormal to the sub-resent or how the produced to a sub-resent or how the produced to the previous the interaction or use in the original capital is any denormal market and the original capital is any denormal market. The value of investors and the index of the previous in the original capital is any denormal market and the original capital is any denormal market and the original capital is any of the previous denormal market and the original capital is any denormal market and the original capital is any denormal market and the original capital is and t

This content is being made available in the following countries:

Switzerland: UBP is authorised and regulated in Switzerland by the Swiss Financial Market Supervisory Authority (FINMA). The head office is Union Bancaire Privée, UBP SA, 96-98 rue du Rhône, P.O. Box 1320, 1211 Geneva 1, Switzerland. ubp@ubp.com | www.ubp.com

United Kingdom: UBP is authorised in the United Kingdom by the Prudential Regulation Authority (PRA) and is subject to regulation by the Financial Conduct Authority (FCA) and limited regulation by the PRA.

ce: Sales and distribution are carried out by Union Bancaire Gestion Institutionnelle (France) SAS, a management company licensed by the French Autorité des Marchés Financiers, - licence n° AMF GP98041; 116, av. des Champs Elysées I 75008 Paris, ce T +33 1 75 77 80 80 Fax +33 1 44 50 16 19 www.ubpamfrance.com

Luxembourg: through UBP Asset Management (Europe) S.A., a Management Company authorised under Chapter 15 of the Law of 17 December 2010 relating toundertakings for collective investment (the "2010 Law") and an Alternative Investment Fund Manager authorised under the Law of 12 July 2013 (the "AIFM Law"), which manages undertakings for collective investment subject to Part I of the 2010 law and other types of funds which qualify as alternative investment funds. 287-289, route d'Arton P.O Box 79 1150 Luxembourg 1+ 532 228 007-11 F +352 28 007-11 F +352 F +350 F

Hong Kong: UBP Asset Management Asia Limited (CE No.: AOB278) is licensed with the Securities and Futures Commission to carry on Type 1 – Dealing in Securities, Type 4 – Advising on Securities and Type 9 – Asset Management regulated activities. The document is intended only for Institutional or Corporate Professional Investor and not for public distribution. The contents of this document have not been reviewed by the Securities and Futures Commission in Hong Kong. Investment involves risks, Par performance is not indicative of future performance. Investors should refer to the fund prospectus for further details, including the product features and risk factors. The document is intended only for **Institutional Professional Investor** and not for public distribution. The contents of this document and any attachments/links contained in this document are for general information on only and are not advice. The information does not take into account your specific investment objectives, financial situation and investment needs and is not designed as a substitute for professional advice. You should seek independent professional advice regarding the suitability of an investment product, taking into account your specific investment objectives, financial situation and investment needs before making an investment. The contents of this document and any attachments/links contained in this document have been prepared in good fait. UBP Asset Management Asia Limited (UBP AM Asia) and all of its affiliates accept no investment needs are not encounts or unsestment profused as a substitute (UBP AM Asia) and all of its affiliates accept no investment area or omissions. Please note that the information may also have become outdated since its publication. UBP AM Asia makes no representation that such information is accurate, reliable or complete. In particular, any information sourced from third parties is not necessarily endorsed by **UBP AM Asia**, and **UBP AM Asia** has not checked the accuracy or completeness of such third-party infor . Past

Singapore: This document is intended only for accredited investors and institutional investors as defined under the Securities and Futues Act (Cap. 289 of Singapore) ("SFA"). Persons other than accredited investors or institutional investors (as defined in the Singapore: This document is intended only for accredited investors and institutional investors and institutional investors and institutional investors and entitle becurities and induce the becurities and becuriti

Any subscriptions not based on the funds' latest prospectuses, KIIDs, annual or semi-annual reports or other relevant legal documents (the "Funds' Legal Documents") shall not be acceptable. The Funds' Legal Documents may be obtained free of charge from Union Bancaire Privée, UBP SA, 96-98 rue du Rhône, P.O. Box 1320, 1211 Geneva 1, Switzerland (UBP), from UBP Asset Management (Europe) S.A., 287–289 route d'Arlon, 1150 Luxembourg, Grand Duchy of Luxembourg, and from Union Bancaire Gestior Institutionnelle (France) SAS, 116 avenue des Champs-Elysées, 75008 Paris, France. The English version of the prospectus of the Fund as well as a summary of investor rights associated with an investment in the Fund are available on <u>www.ubp.com</u>. The fund's management company may decide to terminate or cause to terminiate for acuse to terminate for acuse to terminate the arrangements marketing of its collective investment undertakings in accordance with Article 93a of Directive 2009/65/EC. The Swiss representative and paying ager of the foreign funds mentioned herein is UBP. The Funds' Legal Documents may be obtained free of charge from UBP, as indicated above.