

## Summary of fund objective

The Fund aims to generate a rising level of income, together with long-term capital growth, investing primarily in global equities. In pursuing this objective, the Investment Adviser may include investments that they consider appropriate which include transferable securities, money market instruments, warrants, undertakings for collective investment, deposits and other permitted investments. For the full objectives and investment policy please consult the current prospectus.

## **Key facts**







Managed fund since

February 2023

Share class launch 21 August 2013

Original fund launch 07 November 1989

Legal status

Luxembourg SICAV with UCITS status

Share class currency USD

Share class type Accumulation

Fund size USD 564.16 mn

Reference Benchmark MSCI World Index (Net Total Return)


Bloomberg code IGEIAZU LX

ISIN code LU0955863419

Settlement date Trade Date + 3 Days

Morningstar Rating™ \*\*\*

Risk Indicator 1



## Invesco Global Equity Income Fund

**Z-Acc Shares** 

31 March 2024

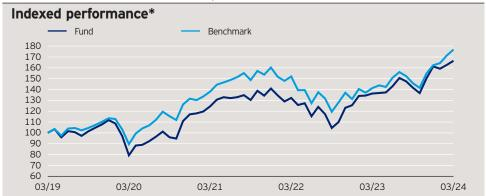
This marketing communication is for Professional investors in Continental European countries as defined in the important information section, Jersey, Guernsey and Dubai. Investors should read the legal documents prior to investing. This document may also be used by financial intermediaries in the United States as defined in the important information section.

#### Investment risks

For complete information on risks, refer to the legal documents. The value of investments and any income will fluctuate (this may partly be the result of exchange rate fluctuations) and investors may not get back the full amount invested.

The fund seeks to deliver a combination of rising income as well as capital growth. It is invested in what the fund manager believes to be strongly cash generative businesses, paying above average dividend yields, with sustainable business models. Driven by stock selection, the fund manager seeks to minimise risks arising from global macroeconomic themes, and instead seeks to identify well-managed companies with strong business franchises and lower than average financial leverage.

Past performance does not predict future returns. The performance period shown here starts on the last day of the first indicated month and ends on the last day of the last indicated month.



Cumulative performance*						
in %	YTD	YTQ	1 month	1 year	3 years	5 years
Fund	3.24	3.24	2.37	22.14	33.80	66.49
Benchmark	8.88	8.88	3.21	25.11	28.10	76.81
Quartile ranking	4	4	4	1	1	1
Absolute ranking	103/117	103/117	94/118	9/109	14/90	13/79

MStar Category: EAA Fund Global Equity Income

Calendar year performance*						
in %	2019	2020	2021	2022	2023	
Fund	24.10	4.74	20.35	-10.95	28.51	
Benchmark	27.67	15.90	21.82	-18.14	23.79	

Standardised rolling 12 month performance\* 03.14 03.15 03.16 03.17 03.18 03.19 03.20 03.22 03.21 03.23 in % 03.18 03.15 03.16 03.17 03.19 03.20 03.21 03.22 03.23 03.24 10.18 Fund -3.29 -20.65 56.82 0.62 -4.8414.78 6.26 3.09 22.14

Benchmark 6.03 -3.45 14.77 13.59 4.01 -10.39 54.03 10.12 -7.02 25.11 The performance data shown does not take account of the commissions and costs incurred on the issue and redemption of units. Returns may increase or decrease as a result of currency fluctuations. The investment concerns the acquisition of units in an actively managed fund and not in a given underlying asset.

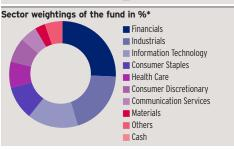
# Invesco Global Equity Income Fund

Z-Acc Shares

31 March 2024

Holdings and active weights*	(total holding:				
Top 10 holdings	%	Top 10 overweight	+	Top 10 underweight	-
3i	6.8	3i	6.7	Apple	3.9
Microsoft	4.4	Union Pacific	3.9	Nvidia	3.4
UnitedHealth	4.2	Texas Instruments	3.7	Amazon	2.6
Union Pacific	4.1	Azelis	3.5	Meta Platforms 'A'	1.7
Texas Instruments	3.9	UnitedHealth	3.5	Alphabet 'A'	1.4
Azelis	3.5	Progressive	3.2	Alphabet 'C'	1.2
Progressive	3.4	Verallia	3.1	Eli Lilly	1.0
Broadcom	3.4	Rolls-Royce	2.9	JPMorgan Chase	0.9
Verallia	3.1	Intercontinental Exchange	2.8	Berkshire Hathaway 'B'	0.8
Rolls-Royce	3.0	Tractor Supply	2.8	Tesla	0.8





NAV and fees	
Current NAV USD 22.01	
<b>12 month price high</b> USD 22.02 (13/03/2024)	
<b>12 month price low</b> USD 17.90 (30/10/2023)	
Minimum investment <sup>2</sup> USD 1,500	
Entry charge Up to 5.00%	
Annual management fee 0.7%	
Ongoing charges <sup>3</sup>	

0.98%

Geographical weightings*			Sector weightings*				
in %	Fund	Bench mark	in %	Fund	Bench mark		
United States	48.4	71.5	Financials	25.6	15.4		
United Kingdom	20.1	2.8	Industrials	19.7	11.2		
France	5.8	2.9	Information Technology	15.4	23.7		
Italy	5.3	0.6	Consumer Staples	10.2	6.5		
Netherlands	3.7	1.6	Health Care	8.0	12.0		
Belgium	3.5	0.2	Consumer Discretionary	7.4	10.7		
Hong Kong	2.6	0.4	Communication Services	5.2	7.4		
Denmark	2.5	0.9	Materials	3.1	3.9		
Others	8.1	18.9	Others	5.3	9.2		
Cash	0.1	0.0	Cash	0.1	0.0		
Financial characte	ristics*						
Average weighted marke	t canitalisation			USD 24	9 65 hn		

gs of the f	und in %*	 Belgium	3.5	0.2	Consumer Discretionary	7.4	10.7
■ Financials	<del>-</del>	Hong Kong	2.6	0.4	Communication Services	5.2	7.4
	Industrials Information Technology	Denmark	2.5	0.9	Materials	3.1	3.9
	Consumer Staples	Others	8.1	18.9	Others	5.3	9.2
Health Care Consumer Discretionary Communication Services Materials Others Cash	Cash	0.1	0.0	Cash	0.1	0.0	
	Financial characteristics*						
		Average weighted mark	et capitalisation			USD 249	9.65 bn
fees		<ul> <li>Median market capitalis</li> </ul>	ation			USD 75	5.83 bn
'							
ice high		<del></del>					

## Invesco Global Equity Income Fund

Z-Acc Shares
31 March 2024

## **Important Information**

<sup>1</sup>The Risk Indicator is subject to change and is correct based on the data available at the time of publication.

<sup>2</sup>The minimum investment amounts are: USD 1,500 / EUR 1,000 / GBP 1,000 / CHF 1,500 / SEK 10,000. Please contact us or refer to the most up to date Prospectus for details of minimum investment amounts in other currencies.

<sup>3</sup>The Ongoing Charges figure includes the annual management fee and other administrative or operating costs. It is a percentage of the value of your investment per year. This is an estimate based on actual costs over the last year. It excludes portfolio transaction costs except in the case of an entry or exit charge paid by the Fund when buying or selling shares/units in another fund.

This marketing communication is exclusively for use by Professional investors in Continental Europe, Jersey, Guernsey and Dubai. This communication may also be used by financial intermediaries in the United States as defined below. It is not intended for and should not be distributed to the public. For the purpose of the distribution of this document, Continental Europe is defined as Austria, Belgium, Switzerland, Germany, Spain, Finland, France, Greece, Italy, Luxembourg, Netherlands, Norway, Sweden. By accepting this material, you consent to communicate with us in English, unless you inform us otherwise. Data as at 31 March 2024, unless otherwise stated.

This is marketing material and not financial advice. It is not intended as a recommendation to buy or sell any particular asset class, security or strategy. Regulatory requirements that require impartiality of investment/investment strategy recommendations are therefore not applicable nor are any prohibitions to trade before publication. Views and opinions are based on current market conditions and are subject to change. For information on our funds and the relevant risks, refer to the Key Information Documents/Key Investor Information Documents (local languages) and Prospectus (English, French, German, Spanish, Italian), and the financial reports, available from www.invesco.eu. A summary of investor rights is available in English from www.invescomanagementcompany.lu. The management company may terminate marketing arrangements. Not all share classes of this fund may be available for public sale in all jurisdictions and not all share classes are the same nor do they necessarily suit every investor.

© 2024 Morningstar. All rights reserved. The information contained herein: (1) is proprietary to Morningstar and/or its content providers; (2) may not be copied or distributed; and (3) is not warranted to be accurate, complete or timely. Neither Morningstar nor its content providers are responsible for any damages or losses arising from any use of this information.

Issued by Invesco Management S.A., President Building, 37A Avenue JF Kennedy, L-1855 Luxembourg, regulated by the Commission de Surveillance du Secteur Financier, Luxembourg. **Jersey:** Consent under the Control of Borrowing (Jersey) Order 1958 (the "COBO Order") has not been obtained for the circulation of this document. The offer that is the subject of this document may only be made in Jersey where it is valid in the United Kingdom. **In Guernsey the fund can only be promoted to Professional Clients. Switzerland:** Issued in Switzerland by Invesco Asset Management (Schweiz) AG, who act as representative for the funds distributed in Switzerland. Paying agent in Switzerland: BNP PARIBAS, Paris, Zurich Branch, Selnaustrasse 16 8002 Zürich. The Prospectus, Key Information Document, and financial reports may be obtained free of charge from the Representative. The funds are domiciled in Luxembourg. **Dubai:** Issued for Professional Clients only by Invesco Asset Management Limited, Index Tower Level 6 - Unit 616, P.O. Box 506599, Al Mustaqbal Street, DIFC, Dubai, United Arab Emirates. Regulated by the Dubai Financial Services Authority. **Additional information for financial intermediaries in the United States:** This document is intended for distribution to US financial intermediaries for informational purposes and in relation to their activities with offshore clients only. The Funds are not registered under any US securities law, and may not be offered or sold directly or indirectly in the US, its territories or possessions, nor to any US persons, citizens or residents. The Fund must not be marketed on US soil. Issued in the US by Invesco Distributors, Inc., 11 Greenway Plaza, Suite 1000, Houston, Texas 77046, USA. Invesco Distributors, Inc. is the appointed US sub-distributor of the Invesco Funds SICAV. All entities are indirect, wholly owned subsidiaries of Invesco Ltd.

## Invesco Global Equity Income Fund

**Z-Acc Shares** 

31 March 2024

## SFDR (Sustainable Finance Disclosure Regulation)

The Fund complies with Article 8 with respect to the EU's Sustainable Finance Disclosure Regulation\*. As such, the fund promotes, among other characteristics, environmental or social characteristics or a combination of those characteristics. In addition, the companies in which the fund invests follow good governance practices. \*Regulation (EU) 2019/2088 on sustainability - related disclosures in the financial services sector.

#### **Exclusion Framework**

The Fund embeds an exclusionary framework to specific activities based on UN Global Compact, severe governmental sanctions, revenue thresholds for certain activities linked to environmental and/or social criteria, as well as ensuring that companies follow good governance practices. The list of activities and their thresholds are listed below. For further details on the exclusion framework and characteristics applied by the fund please refer to the website of the manager https://www.invescomanagementcompany.lu:

UN Global Compact	- Non-Compliant
Country sanctions	- Sanctioned investments are prohibited*
Controversial weapons	- 0% of revenue including companies involved in the manufacture of nuclear warheads or whole nuclear missiles outside of the Non-Proliferation Treaty (NPT)
Coal	- Thermal Coal extraction: >=5% of revenue - Thermal Coal Power Generation: >=10% of revenue
Unconventional oil & gas	- >= 5% of revenue on each of the following: Artic oil & gas exploration; Oil sands extraction; Shale energy extraction;
Tobacco	- Tobacco Products production: >=5% of revenue - Tobacco related products and services: >=5% of revenue
Others	- Recreational cannabis: >=5% of revenue
Good governance	<ul> <li>Ensure that companies follow good governance practices in the areas of sound management structures, employee relations, remuneration and tax compliance</li> </ul>

\*At Invesco we continuously monitor any applicable sanctions, including those imposed by the UN/US/EU and UK. These sanctions may preclude investments in the securities of various governments/regimes/entities and as such will be included in our compliance guidelines and workflows (designed to ensure compliance with such sanctions). The wording of international sanctions is something that we pay particular attention to as there are occasions where sanctions can exist in limited form, for example allowing investments in the secondary market. In addition to sanctions targeting entire countries, there are other thematic regimes, which may focus for example on human rights, cyber attacks, terrorist financing and corruption, which may apply to both individuals and/or entities/corporations.

Any investment decision should take into account all the characteristics of the fund as described in the legal documents. For sustainability related aspects, please refer to: https://www.invescomanagementcompany.lu/lux-manco/literature.

## Invesco's Commitment to ESG

Invesco has an investment-led ESG approach. We provide a comprehensive range of ESG-focused capabilities that enable clients to express their values through investing. We also integrate financially material ESG considerations across our investment platform, taking into account critical factors that help us deliver strong outcomes to clients.