# **iMGP Funds**

### iM Global Partner

# iMGP US Core Plus

Manageu by

Dolan McEniry Capital Management, LLC


Share class: R USD ISIN: LU0970691159

For qualified and retail investors

# Investment objective

The objective of this Sub-fund is to provide its investors with an appreciation of their investment mainly through a portfolio consisting of bonds of U.S. or other issuers and denominated in USD. At least two thirds of the Sub-fund's assets, after deduction of cash, are invested at all times in bonds denominated in USD. The Sub-Fund promotes environmental and social characteristics according to article 8 of the Regulation (EU) 2019/2088 but does not have sustainable investment as its objective. The Sub-Manager believes that Environmental, Social and Governance (ESG) consideration allows for long-term value creation, allowing to foster a positive change. The Management Company has adopted for this purpose an ESG policy which may be consulted on www.imgp.com.

# Risk/Return profile

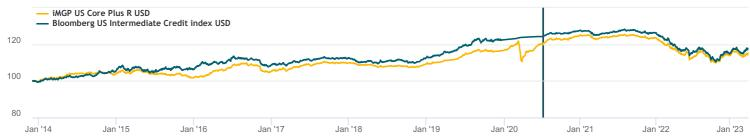


## Fund facts

Fund manager	Dalan McCnin, Canital Management, LLC
Fund manager	Dolan McEniry Capital Management, LLC
Dividend policy	Accumulating
Last NAV	USD 173.03
Fund size	USD 75.7 mn
Fund type	Bonds
Investment zone	US
Recommended invest. horizon	At least 3 years
Share class currency	USD
Inception date	2013.12.04
Index	Bloomberg US Intermediate Credit index USD
Legal structure	Luxembourg SICAV - UCITS
Registration	DE, ES, LU, GB, CH, AT
New strategy implementation date	2020.06.30
Classification SFDR	Article 8

# Performance & risk measures

Data as of 2023.03.31



JPM GBI US ALL MAT TR from inception date to 01.10.2016; Bloomberg Barclays US Aggregate Bond Index from 01.10.2016 to 04.12.2019; ICE BofA ML US 3M Treasury Bill + 2% from 04.12.2019 to 30.06.2020, Bloomberg Barclays US Intermediate Credit Index since 30.06.2020

Monthly returns	Year	Jan	Feb	Mar	Apr	May	Jun	Jul	Aug	Sep	Oct	Nov	Dec
2023	1.4%	1.9%	-1.8%	1.3%	-	-	-	-	-		-	-	-
2022	-7.9%	-2.0%	-0.7%	-1.8%	-2.5%	0.9%	-2.9%	3.1%	-1.9%	-2.9%	0.5%	2.2%	0.1%
2021	-1.2%	-0.2%	-0.9%	-0.5%	0.7%	0.3%	0.3%	0.4%	0.0%	-0.4%	-0.6%	-0.5%	0.3%
2020	7.1%	2.1%	0.9%	-5.7%	2.9%	1.8%	1.1%	2.3%	0.0%	-0.2%	-0.1%	1.4%	0.8%
2019	6.7%	0.9%	-0.1%	0.9%	0.3%	0.7%	1.7%	0.9%	1.4%	-0.4%	0.3%	-0.5%	0.4%
2018	-0.4%	-0.3%	-0.7%	0.2%	-0.5%	-0.3%	-0.1%	0.1%	0.1%	-0.1%	-0.5%	0.3%	1.3%

Cumulative performance	Fund	Index	Calendar year performance	Fund	Index	Annualized risk measures	Fund	Index
1M	1.3%	2.1%	YTD	1.4%	2.5%	Volatility	3.9%	3.7%
3M	1.4%	2.5%	2022	-7.9%	-9.1%	Sharpe ratio	-0.1	-0.8
6M	4.3%	5.1%	2021	-1.2%	-1.0%	Information ratio	1.1	-
1Y	-2.2%	-1.9%	2020	7.1%	4.3%	Duration	3.5	-
3Y	1.8%	-4.9%	2019	6.7%	8.7%	Yield to maturity	6.2%	-
5Y	5.9%	6.0%	2018	-0.4%	0.0%			
Since inception	15.4%	17.7%						

Annualized performance	Fund	Index
3Y	0.6%	-1.7%
5Y	1.1%	1.2%
Since inception	1.5%	1.8%

Source: iM Global Partner Asset Management. Past performance does not guarantee or predict future performance. Annualized risk measures based on 3-year weekly returns if more than 3-year history or 1-year if less than 3-year history.

iM Global Partner Asset Management is a Management Company regulated by the Commission de Surveillance du Secteur Financier (CSSF) (500000630 / A00000767) / www.imgp.com

iMGP US Core Plus | March 2023

### iMGP Funds

# iMGP US Core Plus

Share class: R USD

For qualified and retail investors

### iM Global Partner

### **Manager Comment**

### Highlights

- -During the month, U.S. Treasury rates decreased, and the curve flattened but remained inverted. Spreads of both US corporate investment grade bonds and US corporate high yield bonds widened
- -Within the broader market, U.S. Treasuries outperformed both corporate investment grade bonds and corporate high yield bonds
- -The fund posted positive performance for the month of March

Cumulative performance	Fund	Index
1M	1.3%	2.1%
YTD	1.4%	2.5%

#### Market Review

During the month, positive returns were seen in many equity and fixed income markets. Continued uncertainty over inflation, economic growth, geopolitical concerns, and a series of high-profile bank failures led to heightened volatility.

During the month, Treasury rates decreased, and the curve flattened as the 10-year U.S. Treasury yield decreased from 3.93% to 3.47%, the 5-year yield decreased from 4.19% to 3.58% and the 2-year yield decreased from 4.82% to 4.03%.

Per Bloomberg data, spreads of corporate investment grade bonds widened 14 basis points during the month to an average option adjusted spread ("OAS") of +138 basis points. The OAS of the Bloomberg Corporate High Yield Index widened 43 basis points to +455 basis points at month end.

#### **Fund Review**

Declining Treasury rates led to positive performance for the fund for the month of March. Within the fund, the corporate investment grade sector was the top performing sector followed by the corporate high yield sector.

Higher U.S. Treasury rates and wider spreads compared to a year ago have led to significantly higher yields on the fund. As of 03/31/2023, the fund had a yield to worst of 6.19% and a yield to maturity of 6.19%.

Dolan McEniry believes that the fund is positioned to provide reasonable absolute and relative returns going forward. Dolan McEniry's core competence is credit analysis, and we focus on a company's ability to generate generous amounts of free cash flow over time in relation to its indebtedness. Investment safety and risk mitigation are of primary importance as we continue to search for

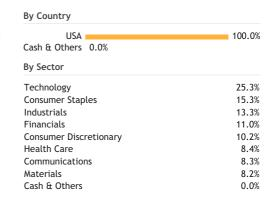
QVC, the subsidiary company of Qurate Retail, was the biggest detractor in March. Qurate Retail Inc. is an e-commerce company which engages in video and digital commerce via television networks, websites, social media, mobile applications, and print catalogs. Qurate has historically been a steady generator of significant free cash flow. However, after a series of incidents, the company has struggled with operational headwinds. Despite the recent weakness and challenges, Dolan McEniry believes the credit remains sound and the bonds are deeply undervalued. QVC, the guarantor of bonds owned in Dolan McEniry accounts, has a free cash flow coverage of interest ratio of 4.2 times.

### Outlook

The iMGP US Core Plus Fund enjoys an attractive yield (to worst) premium versus the benchmark. As of 03/31/2023, the fund had a +123 basis point yield to worst premium and similar duration, which we believe will allow the portfolio to continue to perform well versus the benchmark over time. Dolan McEniry will continue to follow their disciplined approach as value investors by deploying cash and investing in bonds with wide spreads and solid credit fundamentals.

### Portfolio Breakdown

Asset allocation		By Currency	
Corporate Cash & Others 0.0%	100.0%	USD	100.0%
By Maturity		By Rating	
Less than 1 year	1.7%	A	2.5%
Between 1 and 3 years	25.0%	BBB	73.9%
Between 3 and 5 years	50.6%	BB	13.4%
Between 5 and 7 years	19.9%	В	10.2%
Between 7 and 10 years	2.8%		



Source: iM Global Partner Asset Management

iM Global Partner Asset Management is a Management Company regulated by the Commission de Surveillance du Secteur Financier (CSSF) (S00000630 / A00000767) / www.imgp.com

iMGP US Core Plus | March 2023

## **iMGP Funds**

# iMGP US Core Plus

Share class: R USD

For qualified and retail investors

### iM Global Partner

# Dealing information

Liquidity	Daily
Cut-off time	TD 12:00 Luxembourg
Minimum initial investment	-
Settlement	TD+2
ISIN	LU0970691159
CH Security Nr	22307966
Bloomberg	OYUSDBR LX

### Fees

Subscription fee	Max 0.00%
Redemption fee	Max 1.00%
Management fee	Max 0.60%
Performance fee	_

### Administrative information

Central Administration	CACEIS Bank, Luxembourg Branch
Transfert Agent	CACEIS Bank, Luxembourg Branch
Custodian Bank	CACEIS Bank, Luxembourg Branch

Auditor	PwC Luxembourg
Management company	iM Global Partner Asset Management S A

# Important information

This marketing document has been issued by the investment fund, iMGP (hereinafter referred to as "iMGP"). It is not intended for distribution to or use by individuals or legal entities that are citizens of or reside in a state, country, or jurisdiction in which applicable laws and regulations prohibit its distribution, publication, issue, or use. Users are solely responsible for verifying that they are legally authorised to consult the information herein. Only the most recent version of the prospectus, the key information document ("KID") (key investor information document ("KID") in the UK), and the annual and half-yearly reports of iMGP (hereinafter referred to as iMGP's "legal documentation") should be considered as a basis for investment decisions. These documents are available in English on the website, www.imgp.com/iMGP, or from the iMGP offices at 5, Allée Scheffer, L-2520 Luxembourg. For Switzerland, the prospectus, the key information document, the annual and semi-annual reports, as well as the statutes can be obtained without charges from CACEIS (Switzerland) SA- 35 Route de Signy - CH-1260 Nyon, representative for Switzerland and CACEIS Bank, Paris, succursale de Nyon / Suisse, paying agent for Switzerland. For other countries, the list of representatives is available on www.imgp.com.

The information or data contained in the present document does not in any way constitute an offer or a recommendation or advice to buy or sell shares in the Fund's units. Furthermore, any reference to a specific security in this document should not be construed as a recommendation or investment advice. They are intended solely to inform the investor as to past performance, and do not reflect the opinion of iMGP or any related companies as to future returns. The information, opinions and assessments contained in the present document shall apply at the time of publication and may be revoked or changed without prior notice. iMGP has not taken any measures to adapt to each individual investor who remains responsible for his own independent decisions. Moreover, investors are advised to consult their legal, financial or tax advisors before taking any investment decisions. Tax treatment depends entirely on the financial situation of each investor and may be subject to change. It is recommended that investors obtain the appropriate expert advice before taking any investment decisions. This marketing document is in no way intended to replace the legal documentation and/or any information that investors obtain from their financial advisors.

The value of the units referred to may fluctuate and investors may not recoup all or part of their original investment. Investors should consult the iMGP's prospectus for further details on the risks involved. Past performance does not predict future returns. It is calculated in the unit currency and, where investments are made in a different currency, may also be affected by fluctuations in exchange rates. The performance data given does not include commissions or any fees linked to the subscription to and/or repurchase of shares. Returns are calculated net of fees in the reference currencies of specific sub - funds. They reflect the current fees, include management commissions and possibly also performance commissions deducted from the sub-funds. All returns are calculated from NAV to NAV with dividends reinvested. Unless otherwise stated, the performance of sub-funds is shown on a total return basis, including dividends or any other relevant distributions. All returns shown are gross of any tax deductions that could be applicable to an investor. It is possible that companies linked to iMGP and their executives, directors or personnel hold or have held stakes or positions in the securities listed in this document, or that they have traded or acted as market maker for these securities. Moreover, these entities or individuals may also have past or present ties with the executives of the companies issuing the abovementioned shares; furnish or have furnished financial or other services; or are or have been a director of the companies in question. Please note that any reference to an index is made for information purposes only. The performance of the Fund may differ from the performance of the index. None of the index provider data may be reproduced or redisseminated in any form and may not be used as a basis for or a component of any financial instruments or products or indices. The risk indicator of the Fund is deemed to reflect the level of risk of the Fund. It can vary from 1 to 7. Level 1 on the scale does no

iMGP US Core Plus | March 2023