GAM Star Fund p.l.c. GAM Star Continental European Equity Institutional EUR Acc

Marketing Material - Data as of 31.03.2024

NAV per share EUR 35.6727

Fund description

Investment objective and overview

The investment objective of the Fund is to achieve capital appreciation. The Fund seeks to achieve this objective by investing primarily in equity (e.g. shares) and equity related securities (e.g. warrants) listed on Recognised Markets within the EU and issued by companies with principal offices Europe other than the United Kingdom. The Fund may invest up to 33% of net assets in other assets as set out in the investment policy and in assets listed on or dealt in other Recognised Markets.

Opportunities

The Fund invests in a broadly diversified equity universe and seeks opportunities for returns wherever they exist

The objective is to identify the potential investments that, in the Investment manager's opinion, are attractive and could generate positive opportunities for investors. A highly qualified and experienced management team actively manages the Fund on the basis of a fundamental valuation approach

Risk factors

Capital at Risk: all financial investments involve an element of risk. Therefore, the value of the investment and the income from it will vary and the initial investment amount cannot be guaranteed.

Currency Risk - Non Base Currency Share Class: non-base currency share classes may or may not be hedged to the base currency of the Fund. Changes in exchange rates will have an impact on the value of shares in the Fund which are not denominated in the base currency. Where hedging

strategies are employed, they may not be fully effective. Equity: investments in equities (directly or indirectly via derivatives) may be subject to significant fluctuations in value

List Not Exhaustive: This list of risk factors is not exhaustive. Please refer to the relevant Fund's Prospectus

Fund perfor

Fund performance											
Performance in %		Cumulative							Annualised		
	YTD	1M	3M	1Y	3Y	5Y	Since launch	3Y	5Y	Since launch	
Fund	9.62	4.64	9.62	21.57	30.01	83.36	256.73	9.16	12.88	11.04	
Benchmark	8.27	3.74	8.27	15.78	28.57	59.27	187.67	8.75	9.75	9.09	
Rolling performance											
Mar - Mar (%)		2019 - 2	020	2020 - 2	021	2021 - 2	022	2022 - 2023	2	023 - 2024	
Fund		-7	7.68	53	2.77	3	3.74	3.08		21.57	
Benchmark		-1(0.68	3	8.69	6	6.30	4.47		15.78	
Performance - % Grov	wth				Fu	nd statisti	cs*				
^{300%} ך					Sta	tistic			Fund I	Benchmark	
250% -						upliced star	idard deviation	on (%)	15.69	14.45	
200% -				M ~	√ Bet			511 (70)	1.05	n.a.	
150% -			<i>.</i>	$\sim \mathcal{V}_{\sim}$. /	relation			0.97	n.a.	
100% -						Sharpe ratio**			0.97	0.49	
50% -	onaipe raise										
³⁰ / ⁰]					IId	ching ellor (/0/		4.05	n.a.	

Calendar year performance in %

Dec 14

Dec 16

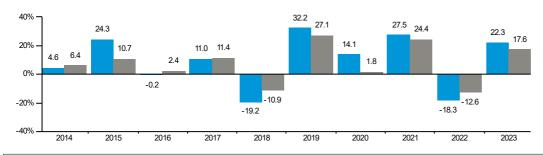
Dec 18

Dec 20

0%

Dec 12

-50%



Dec 22

Key to charts and tables:

Fund: GAM Star Continental European Equity Institutional EUR Acc Benchmark: MSCI Europe ex UK in EUR Net Total Return Benchmark 2: Average EUR 1 Month Deposit Rate Return

Past performance is not an indicator of future performance and current or future trends. The performance values refer to the net asset value and are calculated without the commission and costs incurred on issue, redemption or swapping (e.g. transaction and custody costs of the investor). The fund does not include the security of capital which is characteristic of a deposit with a bank or building society. The indications are based on figures denominated in EUR. If this currency is different from the currency of the country in which the investor is resident, the return may increase or decrease as a result of currency fluctuations. Indices cannot be purchased directly

* Computed over 3 years

Deposit Rate

**Risk free rate is Average EUR 1 Month

Before subscribing, please read the prospectus and the KIID which are available at www.gam.com or from your distributor.

Benchmark: Until 01.11.2016 MSCI Europe ex UK Index

The Fund inception date shown is that of GAM Exempt Trust - Mainland Europe.

Investments

Risk profile



Fund facts

Fund management company: GAM Fund Management Limited Investment management company: GAM International Management Limited Fund managed by: Niall Gallagher, Christopher Sellers, Chris Legg Legal structure: PLC (IE) Domicile: Ireland Benchmark: MSCI Europe ex UK in EUR Net Total Return Benchmark 2: Average EUR 1 Month Deposit Rate Return IA Sector: Europe Excluding UK Inception date of the fund: 13.08.1998 Inception date of the class: 09.02.2012 Total fund assets: EUR 815.41 m Base currency of the class: EUR Currency hedging: not hedged against base currency Min investment of the class: EUR 20,000,000 Dealing day: Daily Subscriptions (Cut off): Daily (12:00 GMT) Redemptions (Cut off): Daily (12:00 GMT) Investment manager and sponsor fees: 0.75% Please see the current fund prospectus for further details on fees and charges Ongoing charge: 0.98%, 31.12.2023 ISIN: IE00B3CTFW21 Bloomberg: GAMCIEA ID SEDOL: B3CTFW2 Valoren: 14984225 WKN: A1.IT2.I Data sources: RIMES

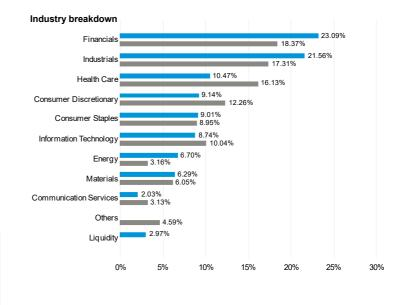
Contact details

GAM Fund Management Limited Dockline. Mayor Street, IFSC, Dublin, Ireland Freephone: 0800 919 927 (UK only) Tel: +353 (0) 1 6093927 Fax: +353 (0) 1 6117941

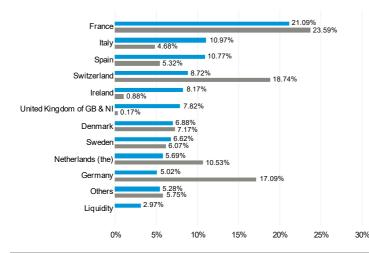
For updates on this fund see www.gam.com. Access may be subject to certain restrictions.

Asset allocation

Top 10 holdings							
Name	% of Fund						
Novo Nordisk A/S	6.88						
LVMH Moet Hennessy Louis Vuitton SE	5.07						
UniCredit SpA	4.38						
Industria de Diseno Textil SA	4.07						
CaixaBank SA	3.94						
TotalEnergies SE	3.49						
Linde PLC	3.49						
Atlas Copco AB	3.46						
Prysmian SpA	3.38						
Cie de Saint-Gobain SA	3.30						
Total	41.46						



Geographic breakdown



Key to charts and tables:

Fund: GAM Star Continental European Equity Institutional EUR Acc Benchmark: MSCI Europe ex UK in EUR Net Total Return

Allocations and holdings are subject to change. Geographic breakdown is classified using country of domicile. Past performance is not an indicator of future performance and current or future trends.

Glossary

Ongoing charge: the ongoing charge is a measure of the annual expenses incurred by a fund and is expressed as a percentage. It allows an accurate comparison of the costs of funds from different companies to be made.

companies to be indue. **Risk rating:** The summary risk indicator is a combination of a market risk measure and credit risk measure. The market risk measure is based on an annualized volatility measure , calculated over the last 5 years of history if available. Where 5 years' performance history is not available the data is supplemented by proxy fund, benchmark data or a simulated historical series as appropriate. This profile is determined using historical data, as such may not be a reliable indication for the future risk profile. The credit risk measure is assessing credit and concentration risk within the portfolio. The indicators are not guaranteed and may shift over time. The lowest category does not mean 'risk free'.

Important legal information

Sources: GAM, unless otherwise stated, (Where applicable and, unless otherwise noted, performance is shown net of fees, on a NAV to NAV basis) GAM has not independently verified the information form other sources and GAM gives no assurance, expressed or implied, as to whether such information is accurate, true or complete. This document is not intended for distribution to or use by persons or entering the solely with the intermediary. Nothing contained herein constitutes investment, legal, tax or other advice, nor is it to be solely relided on in making an investment or other decision. This document qualifies as marketing material. The views expressed herein are those of the manager at the time and are subject to change. The price of shares may go down as well as up and the price will depend on financial markets outside GAM's control. As a result an investor may not get back the amount invested. Past performance is not indicative of future performance and reference to a security is not a recommendation to buy or sell as after company dation to subject to change. The price of shares may go down as well as up documents, as well as after consulting an independent finance and tax specials. The legal document prospectus, the collective investment agreement (contractual funds), the well as after consulting an independent finance and tax specials. The legal document (KID, BIB or similar) and the current annual and sess of the current fund prospectus. Shares of the fund have not been registrated under the US Securities Act of 1333, as amended (the "Securites Act) and the funds) well as after consulting an independent finance well marketing must be carried out for them. Subscriptions will only be received and shares or units is a durits by the central Bank of the carrent fund prospectus. Shares of the fund haves on the carrent durits or sole the securities Act and the Company Act or 1940. As as amended (the "Securities Act) and the funds of GAM Stare or units is advise) the carrent durits presentation and thave provides

GAM Investments

Exchange AB, Linnégatan 9-11, SE-114 47 Stockholm or on the internet at www.gam.com. UK: As far as UCITS domiciled in Ireland described herein are recognised schemes under section 264 of the Financial Services and Markets Act 2000: Copies of the legal documents can be obtained in English, free of charge, from the Facilities Agent GAM Sterling Management Limited, 8 Finsbury Circus, London EC2M 7GB (authorised and regulated by the FCA) or on the internet at www.gam.com. Investments in the funds are not protected by the Financial Services Compensation Scheme. ITALY: This document is destined exclusively for internal use by intermediaries appointed by GAM and/or institutional or qualified investors and shall not be passed on to third parties. Particularly, this document shall not be used as advertising material for public distribution or any other kind of public offering of the funds, their sub-funds or share categories. The Prospectus, the Key Investor Information Document - KIID, the annual, the semi-annual reports as well as the subscription form and the Italian distribution partners'list of each subfund are not included in the above mentioned restriction. The English version of the prospectus and the Italian version of the KIDC can be obtained, free of charge, on the internet at www.gam.com. ASIA PACIFIC: In other countries in Asia Pacific, this material should only be distributed in accordance with the applicable laws in the relevant jurisdiction. HONG KONG: In Hong Kong, this material is restricted to professional investors (as defined in the Securities and Futures Ordinance (Cap 571)) only. JAPAN: In Japan, the funds in the elevant public/publicy pursuant to the Einancial Instruments and Exchange Law (the FIEL). Therefore, none of the Shares of the funds mentioned herein may be solicited in Japan or to residents in Japan about the funds mentioned herein. SINGAPORE: In Singapore, this material is limited to institutional investors (as defined in the Securities and Futures Act (Cap.289)) ('SFA') only and does