## AZ ISLAMIC GLOBAL SUKUK



LU0947790142 (Shariah-Compliant) SHARE CLASS: AAZ FUND (ACC)

Unless otherwise stated, all data as of the end of March 2024

#### **FUND OVERVIEW**

The Fund aims to maximize profit income and capital appreciation by investing in Fund Category Shariah-compliant fixed- or floating rate securities of government, government-related Fund Sub-Category issuers, supranational entities and corporate issuers, including non-investment grade Fund Launch Date securities, with no restrictions in terms of rating, geographic or sector exposure. The Share Class Launch Date Fund's base currency is USD. The currency exposure is not hedged.

#### **KEY FACTS**

Islamic Sukuk 2013 2013 USD Fund Base Currency Share Class Currency FUR Management Style Active Domicile Luxembourg Fund Type **UCITS** LU0947790142 ISIN Bloomberg Ticker AZSUKAA LX Equity Investor Type Retail **NAV Frequency** Daily EUR 92 mln AUM

### **GROWTH OF HYPOTHETICAL 1,000**



Performances are displayed in the reference currency of the unit class, and is calculated on the basis of the Net Asset Value (NAV). The NAV is net of all fees, excluding only the commissions and costs incurred on the issue and redemption of units, or any taxes that may be levied. Past performance is not an indicator of current or future results.

### **PORTFOLIO MANAGERS & ADVISORS**

Giorgio Medda (Dubai) Charles Feghali (Dubai) Faisal Ali (Abu Dhabi) Abdullah Kunt (Istanbul)

**TOP FIVE HOLDINGS** 

Maybank Asset Management (Singapore)

SAUDI ELEC SUKUK 5.684% 24-11/04/2053

DP WORLD SALAA 20-31/12/2060 FRN

ARAB NATIONAL BK 20-28/10/2030 FRN

EMG SUKUK LTD 4.564% 14-18/06/2024

DAE SUKUK DIFC 3.75% 20-15/02/2026

KSA SUKUK LTD 4.511% 23-22/05/2033

SNB SUKUK LTD 5.129% 24-27/02/2029

ESIC SUKUK 3.939% 19-30/07/2024

RIYAD BANK 20-25/02/2030 FRN

### MAJID AL FUTTAIM 5% 23-01/06/2033

**ESG OVERVIEW**Overall ESG Rating

# P,

3.6%

3.5%

3.3%

3.0%

2.9%

2.5%

2.5%

2.1%

2.1%

2.0%

### HISTORICAL PERFORMANCE

2019	2020	2021	2022	2023	YTD		
8.63%	-6.29%	7.44%	-0.94%	0.35%	2.81%		

The figures shown relate to past performance. Past performance is not a reliable indicator of current or future results and should not be the sole factor of consideration when selecting a product or strategy.

# FEES AND CHARGES Max Entry Fees

Max Entry Fees	2.00%
Management Fees	1.20%
Max Exit Fees	0%
Performance Fees	Yes

### ROLLING PERIOD PERFORMANCE

1M	3M	6M	1Y	3Y	5Y
0.76%	2.81%	1.73%	3.83%	5.64%	7.81%

Share Class performance is calculated on the Net Asset Value (NAV) basis, with income reinvested, net of fees.

### SYNTHETIC RISK & REWARD INDICATOR

Synthetic risk and reward indicator based on the volatility of the share class of the previous 5 years.

For more details, please refer to the Key Investor Information Document (KID).

### **KEY RISKS**

**Interest Rate Risk:** Risks that the value of fixed-income securities will vary inversely to interest rate fluctuations.

**Credit Risk:** Risks associated with issuers of debt securities, even those with a very high rating, may not be able to make payments to investors, or the fear associated with this risk may result in a decrease in the value of their debt securities.

**Emerging Market Risk:** Risks associated with investing in emerging markets. Due to their political instability, the volatility of the exchange rate of their currencies, and the limited number of investment opportunities, the risk of these markets is greater than in countries considered as developed.

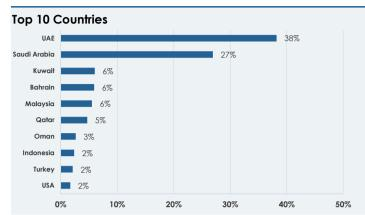
For full disclosures on all key risks, please refer to the Key Investor Information Document (KID).

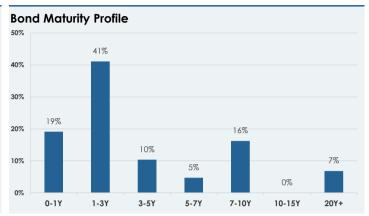
## **AZ ISLAMIC GLOBAL SUKUK**

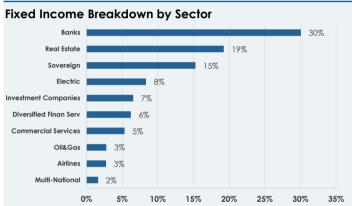


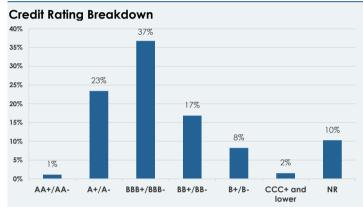
LU0947790142 (Shariah-Compliant) SHARE CLASS: AAZ FUND (ACC)

Unless otherwise stated, all data as of the end of March 2024









### AVAILABLE CHARE CLACCEC

AVAILABLE	VAILABLE SHAKE CLASSES									
ISIN	Class	Curr	Share	Max Entry Fees	Ongoing Charges	Max Exit Fees	Min Inv	Launch Date	Inv Type	Hedged
LU0947789565	DIS	EUR	AAZ FUND (DIS)	2.00%	2.69%	0%	1,500	16/09/2013	Retail	No
LU0947789649	DIS	EUR	BAZ FUND (DIS)	0%	2.69%	2.50%	1,500	16/09/2013	Retail	No
LU0947790142	ACC	EUR	AAZ FUND (ACC)	2.00%	2.69%	0%	1,500	30/09/2013	Retail	No
LU0947790225	ACC	EUR	BAZ FUND (ACC)	0%	2.69%	2.50%	1,500	30/09/2013	Retail	No
LU1232071495	ACC	USD	AAZ FUND USD (ACC)	2.00%	2.05%	0%	1,500	28/07/2016	Retail	No
LU1232071578	DIS	USD	AAZ FUND USD (DIS)	2.00%	2.05%	0%	1,500	28/07/2016	Retail	No

This fund does not promote environmental and/or social characteristics within the meaning of Article 8(1) or 9(1) of the SFDR Regulation. The ESG rating of the fund is reported for informative purposes only. Legend: 4 green leaves = AAA; 3 green leaves = AA; 2 green leaves = AA; 1 green leave = BBB; 1 grey leave = BB, B, CCC or rating not available.

The value of investment interests can fall as well as rise. Any capital invested may be at risk and you may not get back some or all of your original capital. The value of investments and any income is not guaranteed and can go down as well as up and may be affected by exchange rate fluctuations. This means that an investor may not get back the amount invested.

The source of sectoral classification used in Breakdown by Sector chart is the Bloomberg Industry Classification Systems (BICS).

Notices

This is a marketing document intended for informational and/or marketing purposes only, and is only intended for persons residing in jurisdictions where the relevant funds are authorised for distribution or where no such authorisation is required. This document is confidential and is only intended for use by the person(s) to whom it was delivered. This document is confidential and is only intended for use by the person(s) to whom it was delivered. This document may not be reproduced (in whole or in part) nor may it be delivered, provided, sent, or in any other way made accessible to any other person without the prior written approval of Azimut Investments S.A. used to dissue. This document does not constitute an offer nor a solicitation to purchase, subscribe to, or sell any currency, funds, products or financial instruments, to make any investments or to participate in any particular trading strategy in any jurisdiction where such an offer or solicitation would not be outhorised, or to any person to whom it would be unlowful to make such an offer or invitation. Azimut Investments S.A. assumes no responsibility for the correctness of the data information and prior and administration and opinions contained in this document, and therefore may not be held liable for any orinaccuracies or possible errors. The data and informationical in this document and Azimut Investments S.A. has token every reasonable measure to ensure that this information meets the requirements of reliability, correctness, and administration or provided without any guarantee of any kind. Azimut Investments S.A. has token every reasonable measure to ensure that this information meets the requirements of reliability, correctness, and relevance, the updates and/or corrections applied. This document may refer to the past performance of investments. Past performance is not an indicator of current or future results. The value of your investment can decrease or increase. Any capital investment of the data investment of the indication in the