Marketing Material - Data as of 31.03.2024

NAV per share EUR 52.35

Fund description

Investment objective and overview

The fund invests in an actively managed and broadly diversified portfolio of emerging market bonds. Investments are mainly in debt instruments of sovereign, quasi-sovereign and corporate issuers, which may be denominated in local or hard currency of the issuer. The individual segments and investment types are selected and weighted by exploiting opportunities as they arise, which means that the investment focus can vary depending on the market assessment at the time. The fund is suitable for long-term oriented investors aiming to benefit from an exposure across emerging market bonds and currencies.

Opportunities

The Fund invests broadly across various bond categories, currencies and countries, in accordance with its flexible investment strategy The Fund invests in a broadly diversified bond universe and seeks various opportunities for returns The Fund gives investors easy access to emerging markets corporate bonds, which may offer attractive potential returns in various countries and

sectors The objective is to identify the potential investments that, in the Investment manager's opinion, are attractive and could generate positive opportunities for investors. A highly qualified and experienced management team actively manages the Fund.

Risk factors

Capital at Risk: all financial investments involve an element of risk. Therefore, the value of the investment and the income from it will vary and the initial investment amount cannot be guaranteed.

Counterparty / Derivatives Risk: if a counterparty to a financial derivative contract were to default, the value of the contract, the cost to replace it and any cash or securities held by the counterparty to facilitate it, may be lost.

Credit Risk / Debt Securities: bonds may be subject to significant fluctuations in value. Bonds are subject to credit risk and interest rate risk. Credit Risk / Non-Investment Grade: non-investment grade securities, which will generally pay higher yields than more highly rated securities, will be subject to greater market and credit risk, affecting the performance of the Fund. Currency Risk: the value of investments in assets that are denominated in currencies other than the base currency will be affected by changes in

the relevant exchange rates which may cause a decline.

Interest Rate Risk: a rise or fall in interest rates causes fluctuations in the value of fixed income securities, which may result in a decline or an increase in the value of such investments.

Market Risk / Emerging Markets: emerging markets will generally be subject to greater political, market, counterparty and operational risks. Special Country Risk / China: changes in China's political, social or economic policies may significantly affect the value of the Fund's investments. China's tax law is also applied under policies that may change without notice and with retrospective effect. List Not Exhaustive: This list of risk factors is not exhaustive. Please refer to the relevant Fund's Prospectus

Fund performance

Performance - % Growth

Dec 14

60%

40% 20%

0% -20%

Performance in %			с	umulative					Annualise	d
	YTD	1M	3M	1Y	3Y	5Y	Since launch	3Y	5Y	Since launch
Fund	0.12	1.71	0.12	9.30	-1.01	6.99	40.57	-0.34	1.36	3.43
Benchmark	0.75	0.82	0.75	6.16	-9.56	-7.41	-2.68	-3.30	-1.53	-0.27
Rolling performance										
Mar - Mar (%)		2019 - 2	020	2020 - 2	021	2021 - 2	022	2022 - 2023	20	023 - 2024

Mar - Mar (%)	2019 - 2020	2020 - 2021	2021 - 2022	2022 - 2023	2023 - 2024
Fund	-10.49	20.74	-1.79	-7.78	9.30
Benchmark	-9.37	12.96	-9.80	-5.54	6.16
		F	Fund statistics*		

Statistic

otatistic	i unu	Dencimark
Annualised standard deviation (%)	11.14	7.99
Beta	1.26	n.a.
Correlation	0.90	n.a.
Sharpe ratio**	-0.15	-0.59
Tracking error (%)	5.26	n.a.
* Computed over 3 years		
**Risk free rate is Average EUR 1 Month Deposit Rate		

Fund Benchmark

Portfolio statistics

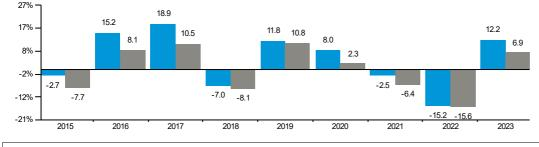
Statistic	Fund
Average maturity in years	9.89
Modified duration	4.72
Yield to maturity (%)	5.73

Calendar year performance in %

Dec 16

Dec 18

Dec 20



Dec 22

Key to charts and tables:

Fund: GAM Emerging Markets Opportunities Bond Ca EUR Hdg Inc Benchmark: 50% JPM GBI-EM Global Div / 50% EMBI Global Div in EUR

Past performance is not an indicator of future performance and current or future trends. The performance values refer to the net asset value and are calculated without the commission and costs incurred on issue, redemption or swapping (e.g. transaction and custody costs of the investor). The fund does not include the security of capital which is characteristic of a deposit with a bank or building society. The indications are based on figures denominated in EUR. If this currency is different from the currency of the country in which the investor is resident, the return may increase or decrease as a result of currency fluctuations. Indices cannot be purchased directly

Before subscribing, please read the prospectus and the KIID which are available at www.gam.com or from your distributor.

Modified duration/Yield to maturity exclude defaulted bonds

For Professional and Institutional investors only

Investments

Risk profile



Fund facts

Fund management company: GAM (Luxembourg) S A Investment management company: GAM International Management Limited Fund managed by: Paul McNamara Legal structure: SICAV (LU) - Partie I Domicile: Luxembourg Benchmark: 50% JPM GBI-EM Global Div / 50% EMBI Global Div in EUR IA Sector: Global Emerging Markets Bond - Blended Inception date of the fund: 28.02.2014 Inception date of the class: 28.02.2014 Total fund assets: EUR 9.01 m Base currency of the class: EUR Currency hedging: hedged against base currency Min investment of the class: EUR 500,000 Dealing day: Daily Subscriptions (Cut off): Daily (15:00 CET) Redemptions (Cut off): Daily (15:00 CET) Management fee: 0.60% Please see the current fund prospectus for further details on fees and charg Ongoing charge: 0.85%, 31.12.2023 ISIN: LU1001759833 Bloomberg: EMOPCAE LX Valoren: 23027739 WKN: A1W94B Data sources: RIMES, Bloomberg

Contact details

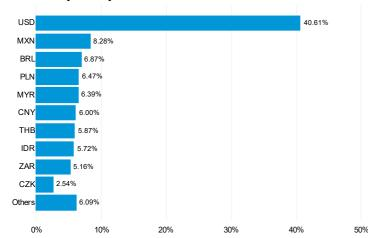
GAM (Luxembourg) S.A Grand-Rue 25 1661 Luxembourg Tel: +352 26 48 44 01

For updates on this fund see www.gam.com. Access may be subject to certain restrictions.

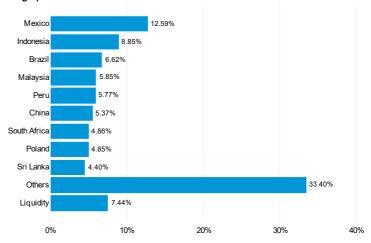
Asset allocation

Top 10 holdings	
Name	% of Fund
Brazil Notas do Tesouro Nacional Serie F 10% 01/01/2027	6.62
China Government Bond 3.27% 19/11/2030	5.35
Colombian TES 7.75% 18/09/2030	4.15
Malaysia Government Bond 3.885% 15/08/2029	4.13
Mexican Bonos 8.5% 31/05/2029	4.00
KazMunayGas National Co JSC 6.375% 24/10/2048	3.94
Republic of Poland Government Bond 3.75% 25/05/2027	3.77
Ghana Government International Bond 8.95% 26/03/2051	3.66
Venezuela Government International Bond 0% 31/12/2199	3.13
Peruvian Government International Bond 3.6% 15/01/2072	3.03
Total	41.78

Breakdown by currency



Geographic breakdown



Allocations and holdings are subject to change. Geographic breakdown is classified using country of domicile. Past performance is not an indicator of future performance and current or future trends

vn by currency: Derivative financial instruments are taken into account with their exposure in the fund breakdowns. The sum of the breakdowns may deviate from 100% if the fund is invested in these instruments. The base currency of this sub fund is defined in the prospectus.

Glossary

Average maturity in years: Average maturity calculates the average maturity period for all the bonds in a portfolio. Modified duration: a risk indicator that measures the effect of price fluctuations on a bond issue or a portfolio of bond issues.

Ongoing charge: the ongoing charge is a measure of the annual expenses incurred by a fund and is expressed as a percentage. It allows an accurate comparison of the costs of funds from different companies to be made.

Risk rating: The summary risk indicator is a combination of a market risk measure and credit risk measure. The market risk measure is based on an annualized volatility measure , calculated over the last 5 years of history if available. Where 5 years' performance history is not available the data is supplemented by proxy fund, benchmark data or a simulated historical series as appropriate. This profile is determined using historical data, as such may not be a reliable indication for the future risk profile. The credit risk measure is assessing credit and concentration risk within the portfolio. The indicators are not guaranteed and may shift over time. The lowest category does not mean 'risk free'. Yield to maturity (%): the yield to maturity is the average yield generated by an investment each year if it is held until expiry.

Important legal information

Source: GAM, unless otherwise stated. (Where applicable and, unless otherwise noted, performance is shown net of fees, on a NAV to NAV basis). GAM has not independently verified the information from other sources and GAM gives no assurance, expressed or implied, as to whether such information is accurate, true or complete. This material is confidential and intended solely for the use of the person, persons or entities with nationality of or respectively with their residence, domicile or registered office in a State or Country in which such distribution, publication, making available or use is not contrary to la or other regulations, and may not be reproduced, copied or given, in whole or in part, to any other person. It is aimed at sophisticated, professional, eligible, institutional and/or qualified investors/ intermediaries appointed by GAM who have the knowledge and financial sophistication to understand and bear the risks associated with the investments described. Nothing contained herein constitutes investment, legal, tax or other advice, nor is it to be solely relied on in making an investment or other decision. This document qualifies as marketing material. The views expressed herein are those of the manager at the time and are subject to change. The price of shares may go down as well as up and the price will depend on fluctuations in financial markets outside GAM's control. As a result an investment of the value of the time and are subject to change. The price of shares may go down as well as up and the price will depend on fluctuations in financial markets outside GAM's control. As a result an investment grant of get back the amount invested. Past performance is not indicative of future performance and reference to a security is not a recommendation to buy or sell that security. Allocations and holdings are subject to change. This document is a mere advertisement and not an invitation to invest in any GAM product or strategy. Investments should only be made after a thorough reading of the current prospectus, the collective investment agreement (contractual funds), the articles of association/investment regulations/company agreement (corporate funds), the Key Investor Information Document (KIID, BIB or similar) and the current annual and semi-annual reports (the legal documents), as well as after consulting an independent finance and tax specialist. The legal documents can be obtained in hard copy and free of charge from the addresses indicated below. Some of the sub-funds may not be registered for sale in all jurisdictions. Therefore, no active marketing must be carried out for them. Subscriptions will only be received and shares or units issued on the basis of the current fund prospectus. Shares of the fund have not been registered under the US Securities Act of 1933, as amended (the "Securities Act") and the fund is not registered under the US Investment Company Act of 1940, as amended (the "Company Act"). Accordingly, such shares may not be offered, sold or distributed in the United States or to US persons unless an exemption from registration under the Securities Act and the Company Act is available. In addition, certain GAM products are closed to all US investors. This material/presentation mentions one or several sub-funds of GAM Funds domiciled in Luxembourg, registered office at 25, Grand-Rue, L-1661 Luxembourg, each an umbrella investment company with variable capital and segregated liability between the sub-funds, incorporated under the laws of Luxembourg and authorised by the CSSF as a UCITS Fund in accordance with the Directive 2009/65/EC. Management Company is GAM (Luxembourg) S.A., 25, Grand-Rue, L-1661 Luxembourg. AUSTRIA: The legal documents in English and the KID in German can be obtained free of charge, from the Paying Agent in Austria, Erste Bank der oesterreichischen Sparkassen AG, Graben 21, A-1010 Vienna or on the internet at www.gam.com. BULGARIA: The English version of the prospectus and the Bulgarian version of the KIID can be obtained, free of charge, on the internet at www.gam.com. CHILE: The fund is registered with the CCR for pension fund purposes only. The Fund can otherwise not be the subject of a public offer in Chile. CYPRUS: The English version of the prospectus and the KIID can be obtained, free of charge, on the internet at www.gam.com or from the representative in Cyprus: Cyprus Development Bank Public Company Ltd, 50 Arch. Makarios III Ave., 1508 Nicosia, Cyprus. DENMARK: This document is destined exclusively for professional or institutional investors in Denmark and shall not be passed on to third parties. Particularly, this document shall not be used as advertising material for distribution to retail investors or any other kind of public offering of the funds, their sub-funds or share categories. The English version of the prospectus, the articles of association and the most recent published annual- and semi-annual report, as well as the Danish version of the KIID, can be obtained free of charge on the internet at www.gam.com. ESTONIA: The English version of the prospectus and the Estonian version of the KIID can be obtained free of charge from the distributor: Swedbank, AS, Liivalaia 8, EE-15040 Tallinn or at www.gam.com. FINLAND: The English version of the prospectus and the Finnish version of the KIID can be obtained, free of charge, on the internet at www.gam.com. FRANCE: The prospectus, the annual report and the most recent half-yearly report in English and the KIID in French can be obtained free of charge from the centralising agent in France, CACEIS Bank, 1-3, place Valhubert - 75013 Paris or on the internet at www.gam.com. GERMANY: The legal documents in English and the KIID in German can be obtained free of charge, from the information agent GAM (Luxembourg) S.A. - Zweigniederlassung Deutschland, Bockenheimer Landstr. 51-53 60325 Frankfurt am Main or on the internet at www.gam.com. Paying Agent is DekaBank Deutsche Girozentrale, Hahnstrasse 55, D-60528 Frankfurt am Main. ICELAND: The English version of the prospectus and the Icelandic version of the KIID can be obtained, free of charge, on the internet at www.gam.com. IRELAND: The legal documents can be obtained in IncluAND: The English Version of the prospectus and the localanic version of the KIID can be obtained in English, free of charge, from GAM Fund Management Limited, Dockline, Mayor Street, IFSC, Dublin, on the internet at www.gam.com. ITALY: This document is destined exclusively for internal use by intermediaries appointed by GAM and/or institutional or qualified investors and shall not be passed on to third parties. Particularly, this document shall not be used as advertising material for public distribution or any other kind of public offering of the funds, their sub-funds or share categories. The Prospectus, the Key Investor Information Document - KIID, the annual, the semi-annual reports as well as the subscription form and the Italian distribution partners/list of each subfund are not included in the above mentioned restriction. The English version of the prospectus and the Italian version of the KIID can be obtained, free of head of the internet at wow.gam.com. ITALY: charge, on the internet at www.gam.com. LATVIA: The English version of the prospectus and the Latvian version of the KIID can be obtained free of charge from the authorized representative: Swedbank AS,

GAM Investments

Balasta dambis 1a, LV-1048 Riga or at www.gam.com LIECHTENSTEIN: The legal documents in English and the KIID in German, can be obtained fee of charge from the paying agent Liechtenstein LGT Bank AG, Herrengasse 12, FL-9490 Vaduz or on the internet at www.gam.com. LITHUANIA: The English version of the prospectus and the Lithuanian version of the KIID can be obtained free of charge from the authorized representative: Swedbank AB, Konstitucijos pr. 20A, LT - 0305 Vilnius or at www.gam.com. INCHEMBOURG: The legal documents in English is can be obtained free of charge, from GAM (Luxerhourg) SA or on the internet at www.gam.com. NETHERLANDS: The English version of the KIID can be obtained, free of charge, on the internet at www.gam.com. PORTUGAL: The English version of the KIID can be obtained, free of charge, on the internet at www.gam.com. PORTUGAL: The English version of the KIID can be obtained, free of charge, on the internet at www.gam.com. SWENE: The English version of the KIID can be obtained free of charge, from the Paying Agent. J 2 Capital Inversiones A V., S A., Montalish 9, 28014 Madrid or on the internet at www.gam.com. SWEDEN: The English version of the FIDD. The Segal documents can be obtained in German, free of charge, from the Swedish version of the KIID can be obtained free of charge, from the Paying Agent. INEX: Mutual Flunds Exchange AB, Linnégatan 9-11, SE-114 47 Stockholm or on the internet at www.gam.com. Paying Agent is State Street Bank International GmbH, Munich, Zurich Branch, Beethovenstrasse 19, CH-8027 Zurich UNITED KINGPOM: As far as UCITS described herein are recognised schemes under section 264 of the Financial Services and Markets Act 2000: Copies of the legal documents can be obtained in the fauds services Compensation Scheme. HONG KONG: In Hong Kong, Ihis material is restricted to professional instrutents at www.gam.com. Investment Tursts and Investment Ompanies and shall ob the disclosed publicky pursuant to the Financial Instruments and Exchange Law (the FIEL). Therefogic Acuran