

This factsheet is as at 28 March 2024 unless otherwise specified.

Xtrackers MSCI World Quality UCITS ETF 1C

a sub fund of Xtrackers (IE) Plc

- Direct investment in Global Equities
- Provides diversified exposure to large and mid-cap equities from developed countries that exhibit high quality characteristics compared to their peers

Fund information	
ISIN	IE00BL25JL35
Share class currency	USD
Fund Currency	USD
Fund launch date	11 September 2014
Domicile	Ireland
Portfolio Methodology	Direct Replication
Sub-Portfolio Manager	DWS Investments UK Ltd
Investment Manager	DWS Investment GmbH
Custodian	State Street Custodial Services (Ireland) Limited
All-in fee ¹	0.25% p.a.
Income treatment	Capitalising
NAV per Share	USD 66.41
Total Fund Assets	USD 1.47 Billion
Total Shares Outstanding	22.20 Million
Annual security lending return ²	0.0159%
¹ Please see additional information / glossary.	

Reference Index key features

The MSCI World Sector Neutral Quality Index (USD) (TRN) aims to reflect the performance of the following market:

- Large and mid-cap companies from global developed markets with high Quality
- Weighted dependant on Quality characteristics such as Return-on-equity, leverage and earning variability
- Reviewed on a semi annual basis

Additional information on the index, selection and weighting methodology is available

Key Risks

- -The value of your investment may go down as well as up and past performance does not predict future returns. Investor capital may be at risk up to a total loss.
- The Fund is exposed to the currency markets which may be highly volatile. Large price swings can occur in such markets within very short periods and may result in your investment suffering a loss.
- The value of an investment in shares will depend on a number of factors including, but not limited to, market and economic conditions, sector, geographical region and political events.
- The Fund follows a rules-based strategy which will deviate from the overall market or parent index. Your investment is likely to be less diversified and there is no guarantee that the index's 'rules-based' strategy will be achieved.

Listing and trading information						
Exchange	Bloomberg Ticker	Reuters RIC	Trading Currency			
Xetra	XDEQ GY	XDEQ.DE	EUR			
SIX Swiss Exchange	XDEQ SW	XDEQ.S	USD			
London Stock Exchange	XDEQ LN	XDEQ.L	GBp			
Italian Stock Exchange	XDEQ IM	XDEQ.MI	EUR			

Cumulative performance figures							
	1 Month	3 Months	6 Months	1 Year	3 Years	Annualised Volatility	
Share Class	2.90%	10.24%	24.03%	29.06%	32.52%	15.37%	
Index	2.90%	10.26%	24.08%	29.13%	32.74%	15.17%	
Tracking Difference	-0.00%	-0.02%	-0.05%	-0.07%	-0.22%	-	
Tracking Error	0.02%	0.02%	0.03%	0.03%	0.05%	-	

Calendar year performance figures							
	2019	2020	2021	2022	2023	YTD	
Share Class	31.47%	14.94%	23.32%	-19.19%	25.80%	10.24%	
Index	31.51%	14.98%	23.42%	-19.16%	25.83%	10.26%	
Tracking Difference	-0.04%	-0.05%	-0.10%	-0.03%	-0.03%	-0.02%	
Tracking Error	0.04%	0.05%	0.03%	0.07%	0.03%	0.02%	



Source: DWS Index Provider

*Restructuring event(s): 03 November 2016 to date Index: MSCI World Sector Neutral Quality Index (USD) (TRN) | Performance shown: ETF NAV (USD) vs index

11 September 2014 to 03 November 2016 Index: DB Equity Quality Factor Index | Performance shown: ETF NAV (USD) vs index (USD).

Index performance, Tracking Error and Tracking Difference calculations were reset on 03 November 2016.

Rolling performance figures										
	3/15 - 3/16	3/16 - 3/17	3/17 - 3/18	3/18 - 3/19	3/19 - 3/20	3/20 - 3/21	3/21 - 3/22	3/22 - 3/23	3/23 - 3/24	Since launch
Share Class	-1.17%	13.66%	14.77%	7.01%	-7.59%	47.91%	10.17%	-6.80%	29.06%	10.10%
Index	-	-	14.81%	7.03%	-7.56%	47.96%	10.26%	-6.77%	29.13%	-
Tracking Difference	-	-	-0.04%	-0.02%	-0.03%	-0.06%	-0.09%	-0.03%	-0.07%	-
Tracking Error	-	-	0.04%	0.04%	0.03%	0.05%	0.07%	0.03%	0.03%	-

Past performance does not predict future returns.

² Based on annual revenue from securities lending divided by average fund AuM over the past year or since the fund started securities lending (if less than one year ago)



This factsheet is as at 28 March 2024 unless otherwise specified.

Top 10 ETF constituents		
Issuer	ISIN	Weight
NVIDIA ORD	US67066G1040	5.99%
MICROSOFT-T ORD	US5949181045	3.72%
META PLATFORMS ORD A	US30303M1027	3.53%
VISA INCORPORATION ORD	US92826C8394	3.24%
LILLY ORD	US5324571083	3.02%
APPLE ORD	US0378331005	2.99%
NOVO-NORDISK ORD	DK0062498333	2.59%
MASTERCARD ORD	US57636Q1040	2.29%
ASML HOLDING ORD	NL0010273215	2.00%
BROADCOM LIMITED ORD	US11135F1012	1.94%

ETF Fundamentals	
ETF PE Ratio (Forward)	23.58
ETF PE Ratio (Trailing)	26.37
Number of Securities in the Fund	297

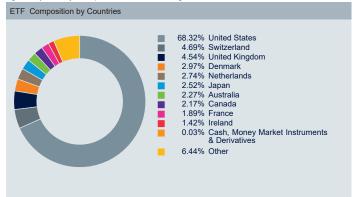
Source: DWS, 28 March 2024

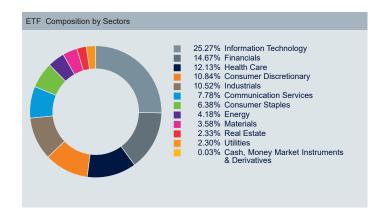
Index information	
Index Name	MSCI World Sector Neutral Quality Index (USD) (TRN)
Index Provider	MSCI INC.
Bloomberg Symbol	M1WONQ
Index Type	Total Return Net
Index Base Currency	USD
Number of Index constituents	296
Index Rebalance Frequency	Semi-annually

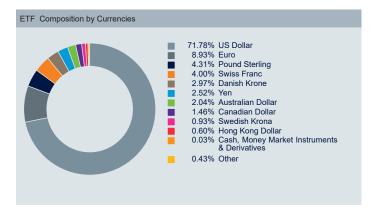
Source: Index Provider

MSCI World Quality UCITS ETF

Source: DWS Figures may not always add up to 100.00% due to rounding







Further information on Xtrackers

DWS CH AG **Xtrackers** Prime Tower - Hardstrasse 201 CH-8021 Zürich

Hotline: +41 (44) 227 3747 Webseite: www.etf.dws.com/en-ch/ E-Mail: Xtrackers.Switzerland@dws.com

Additional Information

A Glossary of Terms is available at Xtrackers.com.

ETF performance is shown on NAV basis, net of fees and index replication costs. Index performance is calculated on a total return basis. On restructuring event dates, index values are re-based to match the index level of the previous index. Volatility is calculated since launch of the share class.

Disclaimer

The information included in this document is intended to be advertising of the aforementioned financial services / financial products, according to Art. 68 of the Financial Services Act (FinSA). This document has been prepared without consideration of the investment needs, objectives or financial circumstances of any investor. Before making an investment decision, investors need to consider, with or without the assistance of an investment adviser, whether the investments and strategies described or provided by DWS are appropriate in light of their particular investment needs, objectives and financial circumstances in this document has been prepared from sources believed to be reliable and current. However, accuracy or completeness of the sources cannot be guaranteed. DWS does not give tax or legal advice. Investors should seek advice from their own tax experts and lawyers, when considering investments and strategies suggested by DWS. Investments with DWS are not guaranteed. DWS of the saffiliates.

Investments are subject to various risks, including market fluctuations, regulatory change, counterparty risk, possible delays in repayment and loss of income and principal invested. The value of the investments are subject to various risks, including market fluctuations, regulatory change, counterparty risk, possible delays in repayment and loss of income and principal invested. The value of the investment are possible even over short periods of time. This document is and any one of the contrary to law or regulation or which would subject DWS to any registration or licensing requirement within such jurisdiction, including the United States, where such distribution, publication, availability or use would be contrary to law or regulation or which would subject DWS to any registration or licensing requirement within such jurisdiction incurrently met within such jurisdiction. Persons into whose possession this document may come are required to inform themselves of, and to observe, such restrictions.

The pre

Any investment decision in relation to a fund should be based solely on the latest version of the prospectus, the audited annual and, if more recent, un-audited semi-annual reports and the Key Information Document (KID Any investment decision in relation to a fund should be abset solerly on the latest version of the prospectus, in the adulted annual and, in Indicated we demind in a finite retent, in in-adulted seminal reports and the key limiting or bearing the program of Basisinformations blatt ("BIB"), all of which are available in English upon request to DWS Investment S.A., 2, Boulevard Korrad Adenauer, L-1115 Luxembourg or on www.Xtrackers.com. Investors can also request these documents from the registered office of the Swiss Representative at DWS CH AG, Hardstrasses 201, CH-8005 Zurich or on https://ett.dws.com/en-ch/ in English and https://ett.dws.com/de-ch/ in German. In respect of the united office of the Perpesentative of the place of performance is the registered office of the Representative or at the registered office of the Representati

Index Disclaimer

The funds or securities referred to herein are not sponsored, endorsed, or promoted by MSCI, and MSCI bears no liability with respect to any such funds or securities or any index on which such funds or securities are based. The Prospectus of Xtrackers MSCI World Quality UCITS ETF contains a more detailed description of the limited relationship MSCI has with Xtrackers and any related funds.