

This factsheet is as at 31 January 2023 unless otherwise specified.

Xtrackers FTSE Developed Europe ex UK Real Estate UCITS ETF 1C

a sub fund of Xtrackers (IE) Plc

- Direct investment in Listed European ex UK Real Estate
- Provides diversified exposure to European Real Estate holding and development companies, as well as REITs excluding UK
- Sector Specific Exposure

Reference Index key features

The FTSE EPRA/NAREIT Developed Europe Ex UK Capped Net Index aims to reflect the performance of the following market:

- Listed real estate companies and REITS listed in Developed Europe, ex UK
- The largest and most liquid companies
- Weighted by free-float adjusted market capitalisation
- Quarterly index review

Additional information on the index, selection and weighting methodology is available at www.ftse.com

Fund information	
ISIN	IE00BP8FKB21
Share class currency	EUR
Fund Currency	EUR
Fund launch date	27 August 2014
Domicile	Ireland
Portfolio Methodology	Direct Replication
Sub-Portfolio Manager	DWS Investments UK Ltd
Investment Manager	DWS Investment GmbH
Custodian	State Street Custodial Services (Ireland) Limited
All-in fee ¹	0.33% p.a.
Income treatment	Capitalising
NAV per Share	EUR 49.30
Total Fund Assets	EUR 18.49 Million
Total Shares Outstanding	375,000.00
Reporting Fund	Yes
Annual security lending return ²	0.0594%
1 Diagon and additional information / Classon	

Key Risks

- -The value of your investment may go down as well as up and past performance does not predict future returns. Investor capital may be at risk up to a total loss.
- The performance of the Fund is linked to shares of companies principally engaged in the property sector which involves special risks including: the cyclical nature of property values, changes in the general economic climate, local conditions and market rental rates, attractiveness and location of the relevant properties, the financial circumstances of the tenants and changes in operational costs including (without limit) the costs of maintenance and insurance.
- The value of an investment in shares will depend on a number of factors including, but not limited to, market and economic conditions, sector, geographical region and political events.
- The Fund is exposed to market movements in a single country or region which may be adversely affected by political or economic developments, government action or natural events that do not affect a fund investing in broader markets.
- The Fund has a focus on a single or narrow range of industry, sector or types of companies and performance may not reflect a rise in broader markets.

Listing and trading information					
Exchange	Bloomberg Ticker	Reuters RIC	Trading Currency		
Xetra	XREA GY	XREA.DE	EUR		

Cumulative performance figures						
	1 Month	3 Months	6 Months	1 Year	3 Years	Annualised Volatility
Share Class	8.96%	11.89%	-11.18%	-27.14%	-28.61%	19.59%
Index	8.98%	11.84%	-11.21%	-27.43%	-29.33%	19.20%
Tracking Difference	-0.02%	0.05%	0.03%	0.29%	0.72%	-
Tracking Error	0.05%	0.13%	0.16%	0.21%	0.23%	-

Calendar year performance figures						
	2018	2019	2020	2021	2022	YTD
Share Class	-4.74%	27.16%	-7.65%	13.05%	-35.46%	8.96%
Index	-5.10%	26.69%	-8.10%	12.88%	-35.69%	8.98%
Tracking Difference	0.36%	0.46%	0.44%	0.17%	0.23%	-0.02%
Tracking Error	0.21%	0.23%	0.30%	0.15%	0.21%	0.05%

listorical l	Performance
EUR	Points
70	7,075
62	6,264
54	5,452 4,640
46	M 4,640
38	3,828
30	— NAV (left hand scale) — Index Level (right hand scale)
Date	Jan15 Jan16 Jan17 Jan18 Jan19 Jan20 Jan21 Jan22 Jan23

Source: DWS Index Provider

Rolling performance figures									
	1/15 - 1/16	1/16 - 1/17	1/17 - 1/18	1/18 - 1/19	1/19 - 1/20	1/20 - 1/21	1/21 - 1/22	1/22 - 1/23	Since launch
Share Class	0.47%	5.75%	17.86%	5.57%	18.60%	-13.01%	12.64%	-27.14%	3.35%
Index	0.26%	5.43%	17.41%	5.17%	18.17%	-13.44%	12.49%	-27.43%	3.04%
Tracking Difference	0.21%	0.32%	0.45%	0.39%	0.43%	0.42%	0.15%	0.29%	0.39%
Tracking Error	0.27%	0.22%	0.33%	0.22%	0.23%	0.30%	0.16%	0.21%	0.24%

Past performance does not predict future returns.

Please see additional information / Glossary.

Based on annual revenue from securities lending divided by average fund AuM over the past year or since the fund started securities lending (if less than one year ago)



This factsheet is as at 31 January 2023 unless otherwise specified.

Top 10 ETF constituents				
Issuer	ISIN	Weight		
Vonovia SE	DE000A1ML7J1	10.49%		
SWISS PRIME SITE ORD	CH0008038389	5.20%		
UNIBAIL-RODAMCO-WESTFIELD ORD	FR0013326246	5.11%		
GECINA REIT	FR0010040865	4.71%		
LEG IMMOBILIEN AGD	DE000LEG1110	4.46%		
PSP SWISS PROPERTY ORD	CH0018294154	4.33%		
WDP-SICAFI REIT	BE0974349814	3.81%		
KLEPIERRE REIT	FR0000121964	3.66%		
SAGAX B ORD SHS	SE0005127818	3.29%		
CASTELLUM ORD	SE0000379190	2.71%		

ETF Fundamentals	
ETF PE Ratio (Forward)	12.09
ETF PE Ratio (Trailing)	4.97
Number of Securities in the Fund	68

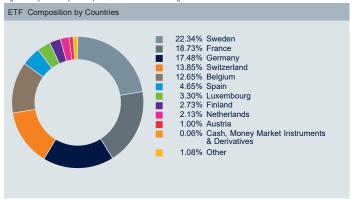
Source: DWS

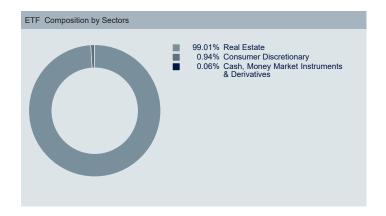
Index information	
Index Name	FTSE EPRA/NAREIT Developed Europe Ex UK Capped Net Index
Bloomberg Symbol	NR0UKE
Index Type	Total Return Net
Index Base Currency	EUR
Index Rebalance Frequency	Quarterly

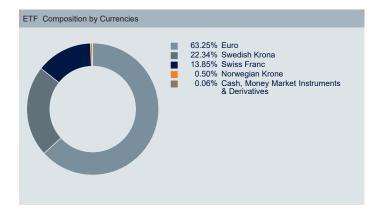
Source: Index Provider

FTSE Developed Europe ex UK Real Estate UCITS ETF

Source: DWS Figures may not always add up to 100.00% due to rounding







Further information on Xtrackers

DWS Investments UK Limited Winchester House 1 Great Winchester Street London EC2N 2DB United Kingdom Hotline: +44 (0)20 7547 1747 Website: www.Xtrackers.com E-Mail: Xtrackers@dws.com

Additional Information

A Glossary of Terms is available at Xtrackers.com.

ETF performance is shown on NAV basis, net of fees and index replication costs. Index performance is calculated on a total return basis. Volatility is calculated since launch of the share class.

Disclaimer

This document is intended for information purposes only and does not create any legally binding obligations on the part of DWS Group GmbH & Co. KGaA and/or its affiliates (DWS). This document has been prepared without consideration of the investment needs, objectives or financial circumstances of any investor. Without limitation, this document does not constitute an offer, an invitation to offer or a recommendation to enter into any transaction. Before making an investment decision, investors need to consider, with or without the assistance of an investment adviser, whether the investments and strategies described or provided by DWS are appropriate in light of their particular investment needs, objectives and financial circumstances. Information in this document has been obtained or derived from sources believed to be reliable and current. However, accuracy or completeness of the sources cannot be guaranteed. This document is not directed to, or intended for distribution to or use by, any person or entity who is a citizen or resident of or located in any locality, state, country or other jurisdiction, including the United States, where such distribution, publication, availability or use would be contrary to law or regulation or which would subject DWS to any registration or licensing requirement within such jurisdiction not currently met within such jurisdiction. Persons into whose possession this document may come are required to inform themselves of, and to observe, such restrictions. Xtrackers (IE) plc is an undertaking for collective investment in transferable securities (UCITS) in accordance with the applicable laws and regulations and set up as open-ended investment company with variable capital and segregated liability amongst its respective compartments. Xtrackers (IE) plc is incorporated in Ireland with registered number 393802 and has its registered office at 78 Sir John Rogerson's Quay, Dublin 2, Ireland. DWS Investment S.A. acts as the management company of Xtrackers (IE) plc. Any investment decisio

© DWS Investments UK Limited, 2023. Authorised and regulated by the Financial Conduct Authority.

Index Disclaimer

All rights in the FTSE EPRA/NAREIT Developed Europe Ex UK Capped Net Index (the "Index") vest in FTSE International Limited ("FTSE"). "FTSE®" is a trade mark of the London Stock Exchange Group companies and is used by FTSE under licence. The Xtrackers FTSE Developed Europe ex UK Real Estate UCITS ETF (the "ETF") has been developed solely by Deutsche Bank Asset Management. The Index is calculated by FTSE or its agent. FTSE and its licensors are not connected to and do not sponsor, advise, recommend, endorse or promote the ETF and do not accept any liability whatsoever to any person arising out of (a) the use of, reliance on or any error in the Index or (b) investment in or operation of the ETF. FTSE makes no claim, prediction, warranty or representation either as to the results to be obtained from the ETF or the suitability of the Index for the purpose to which it is being put by Deutsche Bank Asset Management.