This is a marketing communication. Please refer to the prospectus of the Fund and to the KIID before making any final investment decisions.

Allianz Euro Credit SRI - AT - EUR

Corporate bond fund following a sustainable and responsible investment approach

Investment Objective

Performance Over 10 Years¹

160

140

120

100

80

02/12

The fund concentrates on investment-grade corporate bonds that are denominated in euros. In the selection process fund management follows a sustainable and responsible investment ("SRI") approach taking the following evaluation criteria into account: social policy, respect for human rights, corporate governance, environmental policy and ethics. Up to 10 % of fund assets may be invested in non-investment grade bonds provided that they are rated at least BB-(Standard & Poor's categorization) upon acquisition. The proportion of bonds from emerging market countries is limited to 10 %. Foreign currency exposure exceeding 10 % of fund assets needs to be hedged against euros. The fund's investment objective is to generate capital growth over the long term.

Annual Performance (%)¹

	Fund	Benchmark ²
02/29/2012 - 02/28/2013	10.58	8.42
02/28/2013 - 02/28/2014	5.46	4.31
02/28/2014 - 02/28/2015	8.83	7.94
02/28/2015 - 02/29/2016	-2.65	-1.01
02/29/2016 - 02/28/2017	5.52	4.29
02/28/2017 - 02/28/2018	1.85	1.47
02/28/2018 - 02/28/2019	-0.35	0.80
02/28/2019 - 02/29/2020	7.96	5.16
02/29/2020 - 02/28/2021	2.45	1.10
02/28/2021 - 02/28/2022	-6.36	-3.87

Performance History (%)¹

02/14

02/16

Fund (base value = 100) Benchmark (base value = 100)²

02/18

02/20

	YTD	1M	3M	6M	1Y	3Y	3Y p.a.	5Y	5Y p.a.	10Y	10Y p.a.	S. Inc.	S. Inc. p.a.	2017	2018	2019	2020	2021
Fund	-6.22	-4.50	-5.88	-7.96	-6.36	3.58	1.18	5.13	1.00	5.13	1.00	58.37	3.60	3.15	-3.68	9.83	4.51	-1.13
Benchmark ²	-3.80	-2.51	-3.91	-5.05	-3.87	2.20	0.73	4.53	0.89	4.53	0.89	61.63	3.77	2.41	-1.25	6.24	2.77	-0.97

160

140

120

100

80

02/22

Past performance does not predict future returns

Key Information

Bloomberg Ticker / Reuters TickerALESRAT LX / ALLIANZGI01Benchmark 2BLOOMBERG BARCLAYS Euro Aggregate Corporates Total Return (in EUR)EU SFDR Category 3Article 8Management companyAllianz Global Investors GmbHInvestment managerAllianz Global Investors GmbH, France branchCustodian bankState Street Bank International GmbH - Luxembourg branchLaunch date02/02/2015Net assets2,620.37 mn. EURShare class volume399.19 mn. EURFinancial year end9/30/Accumulation on 12/31/20170.253 EURRegistered for sale inAT, BE, CH, DE, ES, FR, GB, HR, IT, LI, LU, NL, PT	ISIN / German security no.	LU1145633407 / A12 FR7
International (in EUR)EU SFDR Category 3Article 8Management companyAllianz Global Investors GmbHInvestment managerAllianz Global Investors GmbH, France branchCustodian bankState Street Bank International GmbH - Luxembourg branchLaunch date02/02/2015Net assets2,620.37 mn. EURShare class volume399.19 mn. EURFinancial year end9/30/Accumulation on 12/31/20170.253 EUR	Bloomberg Ticker / Reuters Ticker	ALESRAT LX / ALLIANZGI01
Management companyAllianz Global Investors GmbHInvestment managerAllianz Global Investors GmbH, France branchCustodian bankState Street Bank International GmbH - Luxembourg branchLaunch date02/02/2015Net assets2,620.37 mn. EURShare class volume399.19 mn. EURFinancial year end9/30/Accumulation on 12/31/20170.253 EUR	Benchmark ²	
Investment managerAllianz Global Investors GmbH, France branchCustodian bankState Street Bank International GmbH - Luxembourg branchLaunch date02/02/2015Net assets2,620.37 mn. EURShare class volume399.19 mn. EURFinancial year end9/30/Accumulation on 12/31/20170.253 EUR	EU SFDR Category ³	Article 8
Custodian bankState Street Bank International GmbH - Luxembourg branchLaunch date02/02/2015Net assets2,620.37 mn. EURShare class volume399.19 mn. EURFinancial year end9/30/Accumulation on 12/31/20170.253 EUR	Management company	Allianz Global Investors GmbH
Launch date02/02/2015Net assets2,620.37 mn. EURShare class volume399.19 mn. EURFinancial year end9/30/Accumulation on 12/31/20170.253 EUR	Investment manager	Allianz Global Investors GmbH, France branch
Net assets2,620.37 mn. EURShare class volume399.19 mn. EURFinancial year end9/30/Accumulation on 12/31/20170.253 EUR	Custodian bank	State Street Bank International GmbH - Luxembourg branch
Share class volume 399.19 mn. EUR Financial year end 9/30/ Accumulation on 12/31/2017 0.253 EUR	Launch date	02/02/2015
Financial year end 9/30/ Accumulation on 12/31/2017 0.253 EUR	Net assets	2,620.37 mn. EUR
Accumulation on 12/31/2017 0.253 EUR	Share class volume	399.19 mn. EUR
	Financial year end	9/30/
Registered for sale in AT, BE, CH, DE, ES, FR, GB, HR, IT, LI, LU, NL, PT	Accumulation on 12/31/2017	0.253 EUR
	Registered for sale in	AT, BE, CH, DE, ES, FR, GB, HR, IT, LI, LU, NL, PT

Risk/ Return Ratios¹

	3 Years	5 Years
Alpha (%)	0.45	0.11
Beta	1.42	1.41
Coefficient of correlation	0.98	0.98
Information ratio	0.17	0.05
Sharpe ratio ⁴	0.21	0.23
Treynor ratio	1.15	1.00
Tracking error (%)	2.65	2.23
Volatility (%) ⁵	7.79	6.22



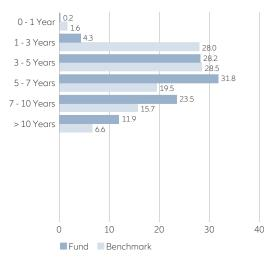
Allianz (II) **Global Investors**

Hervé Dejonghe

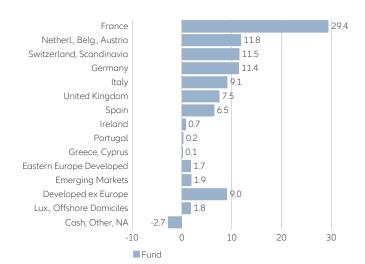
(since 01/13/2015)

Portfolio Structure ⁶

Duration Breakdown (%) (weighted by market value)



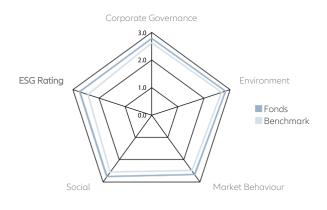
Country/Location Breakdown (%) (weighted by market value)



Fee Structure

Front-end load (%) ⁷	currently 2.00 (max. 5.00)
All-in fee in % p.a. ⁷	currently 1.09 (max. 2.00)
TER (%) ⁸	1.14

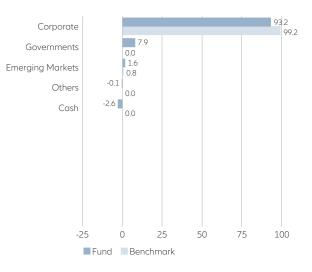
ESG Profile (calculated upon a rated ESG asset area) ¹⁰



Top 10 Holdings (%)

EIFFAGE SA FIX 1.625% 14.01.2027	0.88
AROUNDTOWN SA EMTN PERP FIX TO FLOAT 1.625% 15.07.2198	0.87
LA BANQUE POSTALE CONV FIX TO FLOAT 3.000% 20.05.2198	0.62
BNP PARIBAS EMTN FIX TO FLOAT 0.875% 31.08.2033	0.61
UNIBAIL-RODAMCO-WESTFLD PERP FIX TO FLOAT 2.125% 25.10.2198	0.56
ENI SPA NC6 PERP FIX TO FLOAT 2.000% 11.05.2198	0.53
MIZUHO FINANCIAL GROUP FIX TO FLOAT 0.470% 06.09.2029	0.52
BAYERISCHE LANDESBANK FIX TO FLOAT 1.375% 22.11.2032	0.51
SSE PLC . FIX TO FLOAT 3.625% 16.09.2077	0.51
BPCE SA FIX TO FLOAT 2.500% 30.11.2032	0.49
Total	6.10

Issuer/type of issue Breakdown (%) (weighted by market value)



Key Figures

Effective Duration (%)	5.07
Average nominal return (%)	1.54
Yield to worst (%) ⁹	2.43
Average rating	BBB+

ESG Selectivity Rate and Human Rights

Between 60% and 70% of the stocks of AllianzGI GmbH European equities universe are eligible to ESG plan and human rights.

ESG Ratings

Fonds	Corporate Governance	2.78
	Environment	2.82
	Market Behaviour	2.66
	Social	2.76
	ESG Rating	2.74
Benchmark	Corporate Governance	2.61
	Environment	2.67
	Market Behaviour	2.49
	Social	2.56
	ESG Rating	2.43

Opportunities

- + Interest income from bonds, capital gains opportunities on declining market yields
- Focus on issuers with good credit quality
- + Sustainable and responsible investment approach
- Possible extra returns through single security analysis and active management

Risks

- Interest rates vary, bonds suffer price declines on rising market yields
- Limited return potential of investment-grade corporate bonds
- SRI approach narrows the range of available issuers
- Success of single security analysis and active management not auaranteed

FOR FUND DISTRIBUTORS AND PROFESSIONAL INVESTORS ONLY

- 1) Calculated at the net asset value, excl. front-end load, distributions reinvested. Calculation according to method as defined by BVI, the German Fund Companies Association. Any front-end loads reduce the capital employed and the performance. All performance data since 04/03/2009 of Allianz Euro Credit SRI - AT - EUR prior to the launch date, 02/02/2015 refer to another investment fund. This does not imply that Allianz Euro Credit SRI - AT - EUR will experience a similar performance in the future. All share classes/investment funds mentioned above are based on the same investment objectives and strategies as well as risk profiles and fee structures. Past performance is
- Benchmark history: until 30/06/2019 Bloomberg Barclays Capital Euro-Aggregate Corporate Index, until 31/12/2010 B_A75: Allianz Euro Credit ISR SFDR: EU Sustainable Finance Disclosure Regulation. Information accurate at time of publishing.
- 4) The Sharpe ratio states the relationship between the return generated by the fund and the investment risk. The fund's excess return versus the risk-free market rate is compared to volatility. Negative values are not meaningful.
- Volatility measures the fluctuation range of the fund's performance over a specified period of time.
- This is for guidance only and not indicative of future allocation.
- If the acquisition of Fund units is subject to a sales charge, up to 100% of such sales charge may be collected by the distributor; the exact amount shall be mentioned by the distributor as part of the investment advisory process. This also applies to any payment by the Management Company of an ongoing distribution fee from the all-in fee to the distributor. The all-in fee includes the expenses previously called management, administration and distribution fees. 7)
- TER generally: Total cost (except transaction costs) charged to the fund during the last financial year. TER for funds-of-funds: The costs incurred by the fund itself (except transaction costs). Since the fund held other investment units ("target funds") in the reporting period, further costs, charges and fees may have been incurred at the level of the target fund.
- 9) Represents the lowest potential yield that an investor could theoretically receive on the bond up to maturity if bought at the current price (excluding the default case of the issuer). The yield to worst is determined by making worst-case scenario assumptions, calculating the returns that would be received if worst-case scenario provisions, including prepayment, call or sinking fund, are used by the issuer (excluding the default case). It is assumed that the bonds are held until maturity and interest income is reinvested on the same conditions. Calculation is before currency hedging. The yield to worst is a portfolio characteristic; in particular, it does not reflect the actual fund income. The expenses charged to the fund are not taken into account. As a result, the yield to worst is not suitable as an indicator of the future performance of a bond fund. Forecasts are not a reliable indicator of future results.
- 10) Notation scale from 0 to 4. At least 100% of portfolio assets must comply with our human rights standards (an ex ante filter is applied) and at least 95% of portfolio asset must have an ESG rating of 2 or more (the ESG rating being calculated on the basis of a weighted average of the other four criteria weightings varying according to the sector of the issuer).

Disclaimer

Investing involves risk. The value of an investment and the income from it may fall as well as rise and investors might not get back the full amount invested. Investing in fixed income instruments may expose investors to various risks, including but not limited to creditworthiness, interest rate, liquidity and restricted flexibility risks. Changes to the economic environment and market conditions may affect these risks, resulting in an adverse effect to the value of the investment. During periods of rising nominal interest rates, the values of fixed income instruments (including positions with respect to short-term fixed income instruments) are generally expected to decline. Conversely, during periods of declining interest rates, the values of these instruments are generally expected to rise. Liquidity risk may possibly delay or prevent account withdrawals or redemptions. Allianz Euro Credit SRI is a sub-fund of Allianz Global Investors Fund SICAV, an open-ended investment company with variable share capital organised under the laws of Luxembourg. Past performance does not predict future returns. If the currency in which the past performance is displayed differs from the currency of the country in which the investor resides, then the investor should be aware that due to the exchange rate fluctuations the performance shown may be higher or lower if converted into the investor's local currency. This is for information only and not to be construed as a solicitation or an invitation to make an offer, to conclude a contract, or to buy or sell any securities. The products or securities described herein may not be available for sale in all jurisdictions or to certain categories of investors. This is for distribution only as permitted by applicable law and in particular not available to residents and/or nationals of the USA. The investment opportunities described herein do not take into account the specific investment objectives, financial situation, knowledge, experience or specific needs of any particular person and are not guaranteed. The Management Company may decide to

undertakings in accordance with applicable de-notification regulation. The views and opinions expressed herein, which are subject to change without notice, are those of the issuer companies at the time of publication. The data used is derived from various sources, and assumed to be correct and reliable at the time of publication. The conditions of any underlying offer or contract that may have been, or will be, made or concluded, shall prevail. For a free copy of the sales prospectus, incorporation documents, daily fund prices, key investor information, latest annual and semi-annual financial reports, contact the management company Allianz Global Investors GmbH in the fund's country of domicile, Luxembourg, or the issuer at the address indicated below or regulatory, allianzgi, cow. Austrian investors may also contact the Austrian information agent Allianz Investmentbank AG, Hietzinger Kai 101-105, A-1130 Vienna. Please read these documents, which are solely binding, carefully before investing. This is a marketing communication issued by Allianz Global Investors GmbH, www.allianzgi.com, an investment company with limited liability, incorporated in Germany, with its registered office at Bockenheimer Landstrasse 42-44, 60323 Frankfurt/M, registered with the local court Frankfurt/M under HRB 9340, authorised by Bundesanstalt für Finanzdienstleistungsaufsicht (www.bafin.de). Allianz Global Investors GmbH has established branches in the United Kingdom, France, Italy, Spain, Luxembourg, Sweden, Belgium and the Netherlands. Contact details and information on the local regulation are available here (www.allianzgi.com/Info). The Summary of Investor Rights is available in English, French, German, Italian and Spanish at https://regulatory.allianzgi.com/en/investors-rights. The duplication, publication, transmission of the contents, irrespective of the form, is not permitted; except for the case of explicit permission by Allianz Global Investors GmbH.

terminate the arrangements made for the marketing of its collective investment