

## Marketing communication for retail investors

# SABADELL ESPAÑA BOLSA FUTURO, F.I. - PREMIER

### INVESTMENT POLICY

The Fund invests mainly in shares listed on Spanish stock exchanges, including assets of Spanish issuers listed on other markets. Invests in small and mid-cap equity securities that exhibit a potentially higher long-term rate of future earnings growth, also incorporating investments in other large-cap securities with good prospects for future earnings growth. The selection of securities is made by taking into account not only economic and financial aspects but also extra-financial criteria of sustainable investment, environmental, social and good governance, also known as ESG, applying the ESG methodology developed by Amundi.

Further description of the investment policy can be found in the key investor information document (KIID), which is available at sabadellassetmanagement.com.

WARNING: This Fund can invest up to 25% in fixed income securities rated below investment grade, which represents a high credit risk.



FUND FACTS		
Category		SPANISH EQUITY
Recommended inve	estment term	7 years
Indice Reference	50% IBEX 35 Net Return, 25% IBEX Medium (IB	Caps Net Return and 25% EX Small Caps Net Return
Date of incorporation	on	13/12/2001
Asset base		148,136,577.38
Reference currency	•	EUR
CNMV registration	number	02572

CLASS FACTS	
Management fees	1.00%
Minimum investment	1,000,000 €
ISIN	ES0111092021
Date of creation	24/04/2015
Depositary fees	0.10%

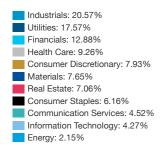
Performance and risk analysis are calculated using historical data since the entry of shareholders.

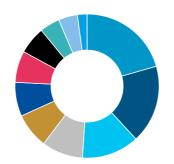
PORTFOLIO STRUCTURE AT REPORTING DATE (SUBJECT TO CHANGE)		PERFORMANCE
Number of holdings	36	Annualised retu
		2019
Top ten holdings		2020
AC.BANCO SANTANDER SA	6.22%	2021
AC.INTL CONSOLD AIRLINES-EUR	5.40%	2022
AC.BANCO COMERCIAL PORTUGUES	5.00%	2023
AC.GRIFOLS SA - B	4.78%	2023
AC.EDP-ENERGIAS DE PORTUGAL SA	4.71%	
AC.CELLNEX TELECOM SA	4.46%	Cumulative retu
AC.SACYR SA	4.40%	YTD
AC.GLOBAL DOMINION ACCESS SA	4.21%	
AC.MERLIN PROPERTIES SOCIMI	4.15%	1 Month
AC.GESTAMP AUTOMOCION SA	4.00%	3 Months
Reference to portfolio holdings should not be considered as a recommendation to	buy or sell any	6 Months

AC.GESTAMP AUTOMOCION SA	4.00%
Reference to portfolio holdings should not be considered as a recommendation to	buy or sell any
security and securities are subject to risk.	

# Portfolio structure at reporting date (Subject to change)

## Sector allocation





Annualised returns	
2019	-
2020	-
2021	-
2022	-
2023	23.51%
Cumulative returns YTD	-2.03%
1 Month	7.20%
0.14 ·	
3 Months	-2.03%
6 Months	-2.03% 7.14%

# Past performance is not a reliable indicator of future performance.

Return				
% Months with positive return				
Best monthly return				
Worst monthly return				
3iek				
Risk Fund volatility Guideline volatility				
Fund volatility				_
Guideline volatility				

The risk indicator represents the risk and return profile as presented in the KID. The lower risk level does not imply no risk. The risk indicator is not guaranteed and may change over time. Detailed information on the Fund's risks can be found in its prospectus.

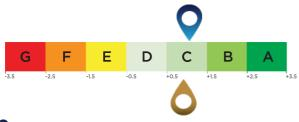


## Marketing communication for retail investors SABADELL ESPAÑA BOLSA FUTURO, F.I. - PREMIER

#### AVERAGE ESG RATING (source : Amundi)

Environmental, social and governance rating

ESG Investment Universe: 50% IBEX 35 NR Close + 25% IBEX SMALL CAP NR Close + 25% IBEX MEDIUM CAP NR Close



ESG Coverage (source : Amundi)

Percentage with an Amundi ESG rating 2 Percentage that can have an ESG rating 3 Portfolio **ESG Investment Universe** 97.72% 97.51% 98 15% 99 11%



Investment Portfolio Score: 1.04



ESG Investment Universe Score1: 0.89

#### **ESG Terminology**

#### **ESG** criteria

The criteria are extra-financial criteria used to assess the Environmental, Social and Governance practices of companies, states or local authorities:

- "E" for Environment (energy and gas consumption levels, water and waste management, etc.).
- "S" for Social/Society (respect for human rights, health and safety in the workplace, etc.).
- "G" for Governance (independence of board of directors, respect for shareholders' rights, etc.)

#### **ESG Rating**

The issuer's ESG rating: each issuer is assessed on the basis of ESG criteria and obtains a quantitative score, the scale of which is based on the sector average. The score is translated into a rating on a scale from A (highest rating) to G (lowest rating). The Amundi methodology provides for a comprehensive, standardised and systematic analysis of issuers across all investment regions and asset classes (equities, bonds, etc.)

ESG rating of the investment universe and the portfolio; the portfolio and the investment universe are given an ESG score and an ESG rating (from A to G). The ESG score corresponds to the weighted average of the issuers' scores, calculated according to their relative weighting in the investment universe or in the portfolio, excluding liquid assets and non-rated issuers

#### Amundi ESG Mainstreaming

In addition to complying with Amundi Responsible Investment Policy<sup>4</sup>, Amundi ESG Mainstreaming portfolios have an ESG performance objective that aims to achieve a portfolio ESG score above the ESG score of their ESG Investment universe.

- 1 The investment universe reference is defined by either the fund's reference indicator or an index representative of the ESG-related investable universe.
- <sup>2</sup> Percentage of securities with an Amundi ESG rating out of the total portfolio (measured in weight).
- 3 Percentage of securities for which an ESG rating methodology is applicable out of total portfolio (measured in weight).
- <sup>4</sup> The updated document is available at https://www.amundi.com/int/ESG.

## Sustainability Level (source : Morningstar)











The sustainability level is a rating produced by Morningstar that aims to independently measure the level of responsibility of a fund based on the values in the portfolio. The rating ranges from very low (1 Globe) to very high (5 Globes).

Source: Morningstar © Sustainability Score - based on the corporate ESG risk analysis offered by Sustainalytics and used in the calculation of Morningstar's sustainability rating. © 2024 Morningstar. All rights reserved. Information, data, analysis and opinions ("Information") contained herein (1) include information owned by Morningstar; (2) may not be copied or redistributed; (3) do not constitute investment advice; (4) are provided for information purposes only; (5) are not guaranteed to be complete, accurate or timely; and (6) may be extracted from fund data published at various dates. Morningstar is not responsible for any business decisions. damages or other losses related to the Information or its use. Verify all the Information before using it and do not make any investment decisions without the advice of a professional financial advisor. Past returns do not guarantee future results. The value and investment income can both fall and rise

This Fund promotes environmental or social characteristics (Article 8 of Regulation (EU) 2019/2088) but does not aim at sustainable investment. The decision of the investor to invest in the Fund should take into account all the characteristics or objectives of the Fund. There is no guarantee that ESG considerations will improve the Fund's investment strategy or performance. Information on sustainability aspects can be found in the Sustainability Annex of the Fund's prospectus, in the Global Responsible Investment Policy and in the Sustainable Finance Statement, available at sabadellassetmanagement.com.



# Marketing communication for retail investors SABADELL ESPAÑA BOLSA FUTURO, F.I. - PREMIER

#### Important Information

This is a commercial communication. Please refer to the prospectus and Key Information Document before making any final investment decision.

This material is intended for retail customers

This material contains information on Investment Funds constituted in Spain (the "Funds"), supervised and authorized for distribution by the National Securities Market Commission (CNMV). The management company of the Funds is Sabadell Asset Management, S.A., S.G.I.I.C., S.U. (hereinafter "Sabadell Asset Management"), registered with the CNMV under number 58 and with registered office at Paseo de la Castellana number 1, 28046 Madrid.

This material is for informational purposes only, does not constitute a recommendation, financial analysis or investment advice, nor does it constitute a request, invitation or offer to buy or sell Funds

This material has not been submitted to the approval of the CNMV and is intended exclusively for publication in Spanish jurisdiction and for persons who can receive it without violating the applicable legal or regulatory requirements. The information contained in this material may not be copied, reproduced, modified or distributed to third parties in any other country without the prior written authorization of Sabadell Asset Management.

Investing involves risks. An investor's decision to invest in the Funds should take into account all the characteristics or objectives of the Funds. Past returns are neither a guarantee nor an indicator for future results. The return on the investment and the value of the principal of an investment in the Funds or in another investment product may rise or fall and result in the loss of the amount initially invested. All investors should seek professional advice before making any investment decision, in order to determine the risks associated with the investment and its suitability. It is the responsibility of investors to read the existing legal documents, in particular the current prospectus of each Fund. Subscriptions to the Funds will only be accepted on the basis of current legal documents, i.e. their most recent prospectus and/or the Key Information Document which, together with the latest annual and half-yearly reports, can be obtained free of charge at Sabadell Asset Management's registered office. Information on the risks, costs and expenditure of the Funds can be obtained in the Key Information Document or in the prospectus. Profitability data does not take into account fees and costs associated with the issuance and redemption of Fund shares.

Information on sustainability issues can be found in the Amundi Responsible Investment Policy or the Amundi Sustainable Finance Statement available at: https://about.amundi.com/Metanav-Footer/Footer/Quick-Links/Legal-documentation and in the Sustainability Annex of the respective Fund prospectuses available at sabadellassetmanagement.com.

Shares/units may only be acquired on the basis of the latest prospectus, the Key Information Document and other documentation in force, which may be obtained free of charge from the registered office of Sabadell Asset Management, or on the website sabadellassetmanagement.com.

This information is not intended for distribution or offering of securities or services in the United States, territories under its jurisdiction, or to U.S. persons or entities. The Funds have not been registered in the United States.

This material is based on sources that Sabadell Asset Management considers reliable at the time of publication. Data, opinions and analyzes may be modified without prior notice. Sabadell Asset Management does not accept any responsibility, either direct or indirect, that may arise from the use of the information contained in this material. Sabadell Asset Management is not responsible for any decisions or investments made on the basis of the information contained in this material.