

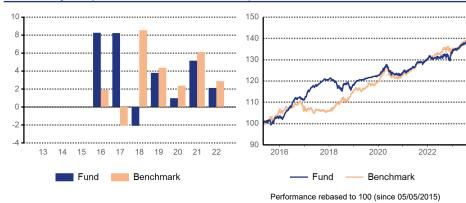
# Nordea 1 - Chinese Bond Fund (BP-CNH)

Any investment decision in the sub-funds should be made on the basis of the current prospectus and the Key Information Document (KID). Advertising Material

### Investment strategy

The fund mainly invests in Chinese bonds, including high yield bonds. Specifically, the fund invests at least two thirds of totalassets in debt securities that are issued by public authorities, or by companies that are domiciled in People's Republic of China, Hong Kong, Macau, Taiwan (Greater China) and Asia, or conduct the majority of their business in those countries. Companies may also be based in other foreign countries. These securities are investment grade or high yield. The fundmay invest directly in Chinese debt securities traded on the China Interbank Bond Market or Bond Connect. The fund may be exposed (through investments or cash) to other currencies than the base currency, including CNY

### Discrete year performance / Historical performance



# Risk Profile



# SFDR classification\*: Article 6

\*Product categorised based on the Sustainable Finance Disclosure Regulation (SFDR)

### **Fund details**

Manager	Manulife Investment Management (Hong Kong) Limited
AUM (Million CNH)	63.54
N° of holdings	20
Launch date	05/05/2015
Structure	SICAV
Fund Domicile	Luxembourg
Benchmark*	iBoxx Albi China Onshore Index
*Source: NIMS	

### Cumulative / Annualised performance (in %)

	Fund		Benchmark		
Performance	Cumulative	Annualised	Cumulative	Annualised	
Year To Date	3.75		4.11		
1 month	0.02		0.37		
3 months	-0.18		0.35		
1 year	4.40	4.40	2.57	2.57	
3 years	12.05	3.86	14.79	4.71	
5 years	18.04	3.37	24.44	4.47	
Since Launch	37.96	3.86	39.71	4.02	

### Monthly performance (in %)

	<b>J</b> 1 <sup>2</sup> -	-		<b>\</b>	/								
Year	Jan	Feb	Mar	Apr	May	Jun	Jul	Aug	Sep	Oct	Nov	Dec	Total
2023	1.41	-0.05	0.52	0.41	0.79	0.42	0.38	0.48	-0.67	0.02			3.75
2022	1.11	-0.55	-0.34	0.33	0.34	-0.21	0.31	0.32	0.01	0.16	-1.59	2.25	2.11
2021	0.44	0.24	0.51	0.31	0.97	-0.12	1.62	-0.06	0.26	-0.49	0.97	0.39	5.15
2020	0.37	1.24	0.95	1.45	-1.21	-1.14	-0.82	-0.53	0.20	-0.10	0.12	0.45	0.95
2019	1.12	0.47	0.48	0.00	0.04	0.36	0.26	0.20	0.13	0.32	0.11	0.25	3.80
Performar	nces are in	CNH											

The performance represented is historical; past performance is not a reliable indicator of future results and investors may not recover the full amount invested. The value of your investment can go up and down, and you could lose some or all of your invested money.

### **Key figures**

	Fund	Benchmark
Volatility in % *	2.30	2.24
Correlation *	0.84	
Information ratio *	-0.66	
Tracking error in % *	1.28	
Alpha in % *	-0.62	
Beta *	0.87	

Material changes

With effect from 14/12/2020, the official reference index of the fund is iBoxx Albi China Onshore Index. Prior to this date, the fund did not have an official reference index. The performance of the reference index before this date is provided for convenience purposes. This reference index is used for performance
comparison purposes. With effect as of 19/11/2018 the investment policy of the sub-fund was modified. The performance figures shown prior to that date were achieved under circumstances that no longer apply. With effect as of 14/12/2021 the sub-fund is renamed from Nordea 1 - Renminbi Bond Fund to Nordea 1 - Chinese Bond Fund.

\* Annualized 3 year data

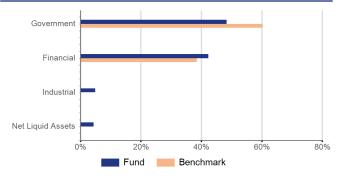
Share class details	
Last NAV	137.96
Minimum investment	0 EUR
Distribution policy	Accumulating
AUM (Million CNH)	0.62
Share class code	BP-CNH
Launch date	05/05/2015
ISIN	LU1221952010
Sedol	BXC4776
WKN	A14SV6
Bloomberg ticker	NREHBPC LX
Swing factor / threshold	Yes / Yes
Annual management fee	1.00%
Ongoing charges (2023)	1.35%

# Fact Sheet | Oct 2023

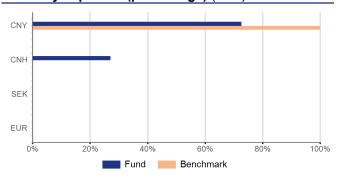
# **Top 15 holdings**

Security Name	Weight (in %)	Sector	Country	Instrument Type	Rating
Export-Import Bank of China/ 3.1% 13-02-2033	8.04	Government	China	Bond	A
China Development Bank 3.3% 03-03-2026	8.04	Financial	China	Bond	А
China Government Bond 2.69% 12-08-2026	7.95	Government	China	Bond	A
China Government Bond 3.13% 21-11-2029	6.50	Government	China	Bond	А
China Government Bond 2.88% 25-02-2033	6.43	Government	China	Bond	А
China Government Bond 3.53% 18-10-2051	5.13	Government	China	Bond	А
China State Railway Group Co 3.47% 29-10-2031	4.92	Industrial	China	Bond	NR
Central Huijin Investment Lt 3.71% 18-09-2027	4.89	Financial	China	Bond	NR
United Overseas Bank Ltd 4.5% 06-04-2032	4.85	Financial	Singapore	Bond	А
Agricultural Development Ban 3.1% 27-02-2033	4.82	Financial	China	Bond	А
Hong Kong Government Interna 3.3% 07-06-2033	4.80	Government	Hong Kong	Bond	AA
Standard Chartered Bank 4.18% 01-04-2025	4.78	Financial	United Kingdom	Bond	А
Agricultural Development Ban 2.83% 16-06-2033	4.72	Financial	China	Bond	А
China Government Bond 2.18% 15-08-2026	4.70	Government	China	Bond	А
Bank of China Ltd/Frankfurt 3.2% 18-10-2025	3.16	Financial	China	Bond	A

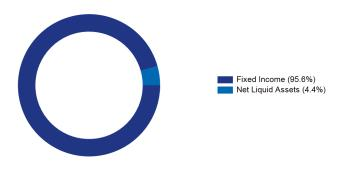
### Sector breakdown (in %)



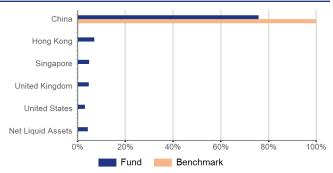
# Currency exposure (post-hedge) (in %)



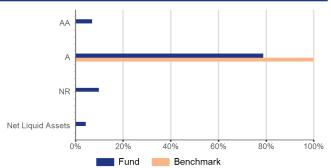
# Asset allocation



### Country breakdown (in %)



Rating breakdown (in %)



0.00

### **Bond characteristics**

Effective Duration	5.19
Spread Duration	5.19
Effective Yield in %	2.81
Average Coupon in %	3.26
Average Rating	A
Running Yield in %	3.05
Year To Maturity	6.58
Modified Duration To Worst	5.19
Year To First Call	6.57

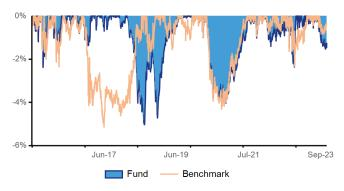
# Risk data

### Commitment

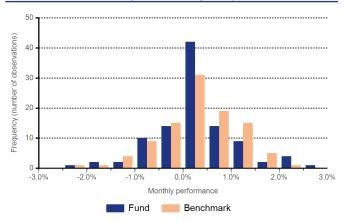
A figure of zero is indicative of an economic exposure equal to 100%

### Drawdown

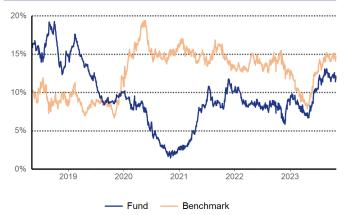
Fund maximum drawdown since inception: -5.02% Benchmark maximum drawdown: -5.77%



# **Return distribution (Since inception)**



# 3 years rolling performances



### **Risk & Reward Profile (RRP)**

The risk indicator assumes you keep the product for 5 years. The summary risk indicator is a guide to the level of risk of this product compared to other products. It shows how likely it is that the product will lose money because of movements in the markets or because we are not able to pay you. We have classified this Fund as 2 out of 7, which is a low risk class. This rates the potential losses from future performance at a low level, and poor market conditions are very unlikely to impact the Fund's capacity to pay you. Be aware of currency risk. In some circumstances you will receive payments in a different currency, so the final return you will get depend on the exchange rate between the two currencies. This risk is not considered in the indicator shown above. For more information on risks the fund is exposed to, please refer to the section "Risk Descriptions" of the prospectus. Other risks materially relevant to the PRIIP not included in the summary risk indicator:

Country risk — China: The legal rights of investors in China are uncertain, government intervention is common and unpredictable, and some of the major trading and custody systems are unproven.

Credit risk: A bond or money market security, whether from a public or private issuer, could lose value if the issuer's financial health deteriorates.

Derivatives risk: Small movements in the value of an underlying asset can create large changes in the value of a derivative, making derivatives highly volatile in general, and exposing the fund to potential losses significantly greater than the cost of the derivative. Emerging and frontier markets risk: Emerging and frontier markets are less established, and more volatile, than developed markets. They involve higher risks, particularly

Emerging and frontier markets risk: Emerging and frontier markets are less established, and more volatile, than developed markets. They involve higher risks, particularly market, credit, legal and currency risks, and are more likely to experience risks that, in developed markets, are associated with unusual market conditions, such as liquidity and counterparty risks.

Prepayment and extension risk: Any unexpected behaviour in interest rates could hurt the performance of callable debt securities (securities whose issuers have the right to pay off the security's principal before the maturity date).

Securities handling risk: Some countries may restrict securities ownership by outsiders or may have less regulated custody practices.

Sustainability risk : An environmental, social or governance event, or condition that, if it occurs, could cause a negative material impact on the value of the investment. Sustainability risk may significantly increase the volatility of the investment return of the fund.

**Taxation risk**: A country could change its tax laws or treaties in ways that affect the fund or shareholders.

This product does not include any protection from future market performance so you could lose some or all of your investment.

### **Glossary / Definition of Terms**

#### Alpha

The risk-adjusted excess return relative to the benchmark, resulting from portfolio active management. It reflects the portion of the excess return that is not explained by systemic risk.

#### Average Coupon

Defined as the average interest payment of portfolio's fixed income positions relative to their principal value.

### Average Rating

The average credit rating of all fixed income securities in the portfolio.

#### Beta

A measurement of the volatility of returns relative to the overall market beta equal to one. A security with beta higher (lower) than one has greater (lower) risk relative to the broad market.

#### Commitment

Represented by the sum of notional, or the sum of the commitments of individual derivatives after netting and hedging.

#### Correlation

The degree to which two variables move together. The metric assumes values between -1 and 1. A positive (negative) correlation means that variables move in the same (opposite) direction(s). If there is no relationship between each other, the correlation will be close to zero.

#### **Effective Duration**

The relative sensitivity to an absolute change in the interest rates. More specifically, it gives the percentage change in instrument value if all interest rates are increased by an absolute of 1%.

#### Effective Yield

The weighted average of yields of the fund's investments, taking derivatives and dividend yield on equity securities into account. Each instrument's yield is calculated in its currency denomination. It is not a return expectation, but a snapshot of the rate of return of the fund's investments at current prices, yields and FX levels.

#### Fund VaR

The probability-based estimate of the minimum loss over a period of time (horizon), given a certain confidence level, presented as percentage of the assets under management of the fund.

#### Information ratio

A measure of risk-adjusted return that is defined as the excess annual return of the portfolio over its benchmark (active return) relative to the variability of that excess return (tracking error). It is used to assess the added value of the active management.

#### Maximum Drawdown

The largest loss measured from peak to trough until a new peak is attained.

#### Modified Duration To Worst

A measure of sensitivity of price to changes in the value of a bond in reponse to a change in interest rates, taking into account all call features.

#### Ongoing charges

It is an estimate of the charges that excludes performance related fees and transaction costs including third party brokerage fees and bank charges on securities transactions.

#### **Running Yield**

Annualised rate of return calculated as the annual income (coupons) of an investment divided by its current market value.

#### Spread Duration

A measure of the sensitivity of the security price to changes in its credit spread. Credit spread is defined as the difference between the security yield and risk free benchmark yield.

#### Tracking error

The volatility of the fund's excess returns over its benchmark returns. It quantifies how closely a manager's return pattern follows that of the benchmark.

#### Volatility

A statistical measure of the distribution of returns for a specific time period with a certain confidence interval. It gives an insight on the amount of risk and uncertainty of a security or portfolio. Commonly, the higher the volitility, the riskier the security or portfolio.

#### Year To First Call

The number of years until the next call date, in bond with embedded options.

#### Year To Maturity

Amount of time, in years, until a bond reaches maturity and repays its principal.

Source (unless otherwise stated): Nordea Investment Funds S.A. Period under consideration (unless otherwise stated): 28/09/2023 - 31/10/2023. Performance calculated NAV to NAV (net of fees and Luxembourg taxes) in the currency of the respective share class, gross income and dividends reinvested, excluding initial and exit charges as per 31/10/2023. Initial and exit charges could affect the value of the performance. The performance represented is historical; past performance is not a reliable indicator of future results and investors may not recover the could affect the value of the performance. The performance represented is historical; past performance is not a reliable indicator of tuture results and investors may not recover the full amount invested. The value of your investment can go up and down, and you could lose some or all of your invested money. If the currency of the respective share class differs from the currency of the country where the investor resides the represented performance might vary due to currency fluctuations. The sub-funds mentioned are part of Nordea 1, SICAV, an open-ended Luxembourg-based investment company (Société d'Investissement à Capital Variable), validly formed and existing in accordance with the laws of Luxembourg and with European Council Directive 2009/65/EC of 13 July 2009. This document is advertising material and does not disclose all relevant information concerning the presented sub-funds. Any investment decision in the sub-funds should be made on the basis of the current prospectus and the Key Information Document (KID), which are available, along with the current annual and semi-annual reports, electronically in English and in the local language of the market where the mentioned SICAV is authorised for distribution, without charge upon request from Nordea Investment Funds S.A., 562, rue de Neudorf, P.O. Box 782, L-2017 Luxembourg, from the local representatives or information agents, or from our distributors as well as on www.nordea.lu. Investments in derivative and foreign exchange transactions may be subject to significant fluctuations which may affect the value of an investments in Emerging Markets involve a higher element of risk. The value of your investment can go up and down, and you could lose some or all of your invested money. Investments in equity and debt instruments issued by banks could bear the risk of being subject to the bail-in mechanism (meaning that equity and debt instruments could be written down in order to ensure that most unsecured creditors of an institution bear appropriate losses) as foreseen in EU Directive 2014/59/EU. For further details of investment risks associated with these sub-funds, please refer to the relevant Key Information Document (KID), available as described above. The investment promoted concerns the acquisition of units or shares in a sub-fund, not in any given underlying asset such as shares of a company, as these are only the underlying assets owned by the fund. Nordea Investment Funds S.A. has decided to bear the cost for research, i.e. such cost is covered by existing fee arrangements (Management-/Administration-Fee). Nordea Investment Funds S.A. only publishes product-related information and does not make any investment recommendations. A summary of investor rights is available in English through the following link: https://www.nordea.lu/documents/summary-of-investors-rights/SOIR\_eng\_INT.pdf/ investment recommendations. A summary of investor rights is available in English through the following link: https://www.nordea.lu/documents/summary-of-investors-rights/SOIR\_eng\_INT.pdf/. Nordea Investment Funds S.A. may decide to terminate the arrangements made for the marketing of its sub-funds in any respective EU-country of distribution in accordance with Article 93a of Directive 2009/65/EC. Published by Nordea Investment Funds S.A., 562, rue de Neudorf, P.O. Box 782, L-2017 Luxembourg, which is authorized by the Commission de Surveillance du Secteur Financier in Luxembourg. Further information can be obtained from your financial advisor. He/she can advise you independently of Nordea Investment Funds S.A. **Please note that all sub funds and share classes might not be available in your country of jurisdiction.** Additional information for investors in Switzerland: The Swiss Representative and Paying Agent is BNP Paribas, Paris, Zurich branch, Selnaustrasse 16, 8002 Zurich, Switzerland. Additional information for investors in Germany: The Nordea 1, SICAV is registered in Germany. A hard copy of the above-mentioned fund documentation is also available at Nordea Investment Funds S.A. Additional information for investors in the tractila: The Facility Agent in Austria is Erste Bank der collective Investment in Transferable Securities (UCITS) registered in the Netherlands: in the register kept by the AFM, and as such is allowed to offer its shares in the Netherlands. The AFM concisitor end by available in youry concenter of a laweting for any ster program. With the outbergrame of the outbergram for the Netherlands in the register kept by the AFM, and as such is allowed to offer its shares in the Netherlands. osterreichischen Sparkassen AG, Am Belvedere 1, 1100 Vienna, Austria. Additional information for investors in the Netherlands: Nordea 1, SICAV is a Luxembourg Undertaking for Collective Investment in Transferable Securities (UCITS) registered in the Netherlands in the register kept by the AFM, and as such is allowed to offer its shares in the Netherlands. The AFM distributed in France. Centralising Correspondent in France is CACEIS Bank, located at 80-91 rue Gabriel Peri, 92120 Montrouge, France. Investors *are advised* to conduct therougn research before making any Investment decision. Additional information for investors in Belgium: The Nordea 1, SICAV is registered in Belgium. Financial Service Agent responsibilities have been assumed by Nordea Investment Funds S.A.A hard copy of the above-mentioned fund documentation is available upon demand free of charge from the management company Nordee Investment Funds S.A. (Scie, rue de Neudori, L-2017 Luxembourg, Grand Duchy of Luxembourg) or on the website: www.nordea be. Additional information for investors in Spain. The Depositary of the SICAV's assets is, J.P. Morgan Bank Luxembourg S.A. In Spain, any investment must be made through the authorised distributors and on the basis of the information contained in the mandatory documentation that must be received from the SICAV's authorised distributors prior to any subscription. The Representative Agent is Alfunds Bank S.A.U., C/ de los Padres Dorminicos, 7, 28050 Madrid, Spain. A complete list of the authorised distributors prior to any subscription. The Representative Agent is Alfunds Bank S.A.U., C/ de los Padres Oranizos of Luxembourg gand authorized by the Commission de Surveillance du Secter Financier in Luxembourg. The Paying Agent in Portugal is BET - Banco Electrónico de Serviço Total, S.A., duly incorporated under the laws of Portugal and registered with the CMVM as a financial intermediary. Additional information for investors in Dati Services S.p.A., Banca Sella Holding S.p.A, Banca Monte dei Paschi di Sen document for the purposes of a potential investment in foreign securities on a one-on-one basis with potential investors with a pre-existing relationship with Nordea Investment Funds S.A. This document contains information addressed only to a specific individual and is not intended for distribution to, or use by, any other person. This document (i) is provided for informational purposes only, (ii) should not be construed in any manner as any solicitation or offer to buy or sell any securities or any related financial instruments, (iii) should not be construed in any manner as a public only, (III) should not be construed in any manner as any solicitation or offer to buy or sell any securities or any related financial instruments, (III) should not be construed in any manner as a public offer of any securities or any related financial instruments, and (iv) and will be addressed to a potential investor with restrict access of information. Neither Nordea Investment Funds S.A nor Nordea 1, SICAV have been, and will not be, registered with the Brazilian Securities Commission (Comissão de Valores Mobiliários - CVM). Nordea 1, SICAV must not be offering or distribution under Brazilian laws and regulations. Any public offering, placement or distribution, as defined under Brazilian laws and regulations. As securities in Brazil, is not legal without prior registration under Law No. 6385 of December 7, 1976, as amended. Documents relating to the offering of the Nordea 1, SICAV as well as information contained therein, must not be supplied to the general public in Brazil (as the offering of the Nordea 1, SICAV is not a public offering of securities in Brazil, is not as only examption there from. Additional information for investors in Canada: For further information please refer to the Canadian Information for investors in Canada: For further information please refer to the Canadian Information Statement, Canadian Marketing Legend and Notification to Canadian Clients. Additional information for Investors in Canada: For further information please refer to the Canadian Information for investors in Canada: For Augura 2000, Park 19, JacAV have been registered and Notification to Canadian Clients. Additional information for Investors in Canada: For further information Please refer to the Canadian Information for Investors in Canada: For further information please refer to the Canadian Information for Investors in Canada: For further information please refer to the Canadian Information for Investors in Canada. For further information please refer to the Canadian Information for Investors in Canada. For further applicability of these laws and regulations or any exemption there from. Additional information for investors in Chile: Some of the share classes within the Nordea 1, SICAV have been registered in the Registry of Foreign Securities of the Commission for the Financial Market, with Certificate No. 697 of that entity. Chile NAM SpA, Av. Vitacura 2670, Piso 15, Las Condes, Santago Chile, Chile. Please note that not all share classes are available in Chile. The above mentioned offering documents and the list of shares registered are available upon request to Nordea 1, Nordea 1, Nordea 1, Nordea 1, Nordea 1, SicAV have been shares: (i) the offer is made pursuant to the CMF Rule 335; (ii) the offer deals with securities that are not registered in the Securities Registry (Registro de Valores Extranjeros) kept by the CMF, which are, therefore, not subject to the supervision of the CMF; (iii) given that the securities are not registered, there is no obligation for the issuer to disclose in Chile public information about said securities; and (iv) the securities may not be publicly offered as long as they are not registered in the Corresponding Securities Registry. It conforms to the General Ruling no. 336, as amended, issued by the Comisión para el Mercado Financiero de CMF<sup>-</sup>) (Securities or in the Registry of Securities or in the Registry of Securities or in the Registry of Foreign Securities of the CMF, i.e. these sub-funds are not subject to the oversight of the CMF. As long as the sub-funds mentioned within this document are not registered in the Registry of Securities or in the Registry of securities are not and subject of the public in Ornavious S.A. is not obligated to provide public information in Chile regarding the sub-funds are not subject on the obstigation of Self Securities are not subject on the obstigation for the shares caresponding Securities of the CMF. Additional information for investors in Uruguay: The sale of the shares qualifies as a private placement pursuant to section 2 of Uruguayan law 18, 627 Nordea Investment Funds S.A. This document may not be reproduced or circulated without prior permission. Reference to companies or other investments mentioned within this document should not be construed as a recommendation to the investor to buy or sell the same but is included for the purpose of illustration. The level of tax benefits and liabilities will depend on individual circumstances and may be subject to change in the future