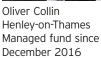


### Summary of fund objective

The Fund is actively managed. The objective of the Fund is to outperform the MSCI EMU Index-NR (EUR) in the long term. The Fund seeks to achieve its objective through an active allocation to Euro Zone equities. For the full objectives and investment policy please consult the current prospectus.

## **Key facts**







Steve Smith Henley-on-Thames Managed fund since December 2020

**Share class launch** 07 October 2015

Original fund launch <sup>1</sup> 06 December 1996

Legal status

Luxembourg SICAV with UCITS status

Share class currency FUR

LUK

**Share class type** Accumulation

Fund size

EUR 1.08 bn

Reference Benchmark MSCI EMU Index (Net Total Return)

MSCLEMO Index (Net Total Return

Bloomberg code INVZACE LX

IONI - 1

ISIN code

Settlement date

Trade Date + 3 Days

Morningstar Rating™

\*\*\*

# **Invesco Euro Equity Fund**

**Z-Acc Shares** 

28 February 2022

This marketing communication is for Professional investors in Continental European countries as defined in the important information section. Investors should read the legal documents prior to investing. This document may also be used by financial intermediaries in the United States as defined in the important information section.

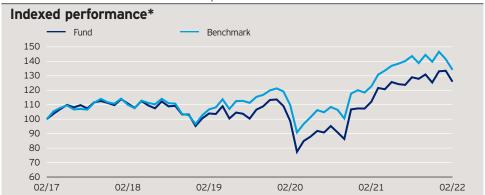
#### **Risk Warnings**

For complete information on risks, refer to the legal documents. The value of investments and any income will fluctuate (this may partly be the result of exchange rate fluctuations) and investors may not get back the full amount invested.

### **Fund Strategy**

At the core of the team's investment philosophy is a belief in valuation-driven, active management. The European equities team firmly believes that investors are best served by a focus on long-term investing, avoiding an over-emphasis on current trends and consensus. Companies operate in long-term cycles and so does the focus of the investment team's research. The team's approach is to take advantage of inefficiencies in the market and buy stocks at below what they believe to be their intrinsic value. The investment process is driven by fundamental stock-picking, combining both top-down and bottom-up analysis, and with a focus on valuation.

Past performance does not predict future returns. The performance period shown here starts on the last day of the first indicated month and ends on the last day of the last indicated month.



| Cumulative performance* |        |            |        |         |         |  |
|-------------------------|--------|------------|--------|---------|---------|--|
| in %                    | YTD    | 1 month    | 1 year | 3 years | 5 years |  |
| Fund                    | -5.43  | -5.68      | 12.32  | 21.11   | 25.87   |  |
| Benchmark               | -8.53  | -5.23      | 9.31   | 25.61   | 34.09   |  |
| Quartile ranking        | 1      | 3          | 1      | 3       | 3       |  |
| Absolute ranking        | 13/168 | 110/168    | 22/155 | 92/135  | 76/112  |  |
| MStar Category: EAA Fun |        | Cap Equity |        |         |         |  |

| Calendar year performance* |       |        |       |       |       |  |  |  |
|----------------------------|-------|--------|-------|-------|-------|--|--|--|
| in %                       | 2017  | 2018   | 2019  | 2020  | 2021  |  |  |  |
| Fund                       | 10.19 | -13.17 | 19.29 | -5.47 | 23.91 |  |  |  |
| Benchmark                  | 12.49 | -12.71 | 25.47 | -1.02 | 22.16 |  |  |  |

| Standardised rolling 12 month performance* |       |       |       |        |       |       |       |       |       |       |
|--|-------|-------|-------|--------|-------|-------|-------|-------|-------|-------|
|  | 02.12 | 02.13 | 02.14 | 02.15  | 02.16 | 02.17 | 02.18 | 02.19 | 02.20 | 02.21 |
| in %                                       | 02.13 | 02.14 | 02.15 | 02.16  | 02.17 | 02.18 | 02.19 | 02.20 | 02.21 | 02.22 |
| Fund                                       | 12.98 | 40.79 | 15.90 | -16.55 | 21.69 | 10.79 | -6.19 | -5.01 | 13.52 | 12.32 |
| Renchmark                                  | 10 99 | 23.70 | 17 30 | -13 43 | 16 77 | 9 90  | -2 87 | 2 78  | 11 81 | 9 31  |

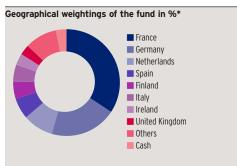
The performance data shown does not take account of the commissions and costs incurred on the issue and redemption of units. Returns may increase or decrease as a result of currency fluctuations. The investment concerns the acquisition of units in a fund and not in a given underlying asset.

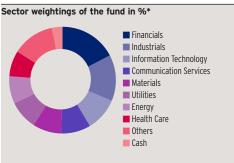
# **Invesco Euro Equity Fund**

# **Z-Acc Shares**

28 February 2022

| Holdings and active weights*   |     |                                |     | (total holdi                     | ngs: 52) |
|--------------------------------|-----|--------------------------------|-----|----------------------------------|----------|
| Top 10 holdings                | %   | Top 10 overweight              | +   | Top 10 underweight               | -        |
| Sanofi                         | 4.7 | AstraZeneca                    | 3.1 | ASML                             | 5.4      |
| Total                          | 4.0 | UPM-Kymmene                    | 2.5 | LVMH Moet Hennessy Louis Vuitton | 4.0      |
| SAP                            | 3.5 | Veolia Environnement           | 2.4 | Siemens                          | 2.1      |
| Deutsche Telekom               | 3.4 | Sanofi                         | 2.4 | LOreal                           | 1.9      |
| AstraZeneca                    | 3.1 | Muenchener Rueckversicherungs- | 2.3 | Allianz                          | 1.8      |
| Muenchener Rueckversicherungs- | 3.1 | Gesellschaft                   |     | Schneider Electric               | 1.6      |
| Gesellschaft                   |     | Carrefour                      | 2.3 | Air Liquide                      | 1.5      |
| UPM-Kymmene                    | 2.9 | CaixaBank                      | 2.3 | Airbus                           | 1.5      |
| Veolia Environnement           | 2.9 | Stellantis                     | 2.2 | Iberdrola                        | 1.3      |
| Carrefour                      | 2.6 | Deutsche Telekom               | 2.2 | BASF                             | 1.2      |
| CaixaBank                      | 2.6 | Repsol                         | 2.1 |                                  |          |





| NAV and fees                                      |  |
|---|--|
| Current NAV<br>EUR 13.77                          |  |
| <b>12 month price high</b> EUR 15.17 (17/01/2022) |  |
| <b>12 month price low</b> EUR 12.37 (01/03/2021)  |  |
| Minimum investment <sup>2</sup><br>EUR 1,000      |  |
| Entry charge<br>Up to 5.00%                       |  |
| Annual management fee 0.75%                       |  |
| Ongoing charges <sup>3</sup>                      |  |

| Geographical weigh      | tings*         |               | Sector weightings*     |       |               |
|-------------------------|----------------|---------------|------------------------|-------|---------------|
| in %                    | Fund           | Bench<br>mark | in %                   | Fund  | Bench<br>mark |
| France                  | 34.3           | 34.4          | Financials             | 17.3  | 15.1          |
| Germany                 | 20.2           | 26.1          | Industrials            | 14.0  | 15.3          |
| Netherlands             | 9.2            | 13.9          | Information Technology | 10.1  | 13.4          |
| Spain                   | 6.4            | 7.4           | Communication Services | 8.9   | 4.4           |
| Finland                 | 5.2            | 3.0           | Materials              | 8.8   | 7.1           |
| Italy                   | 5.2            | 6.3           | Utilities              | 8.7   | 6.5           |
| Ireland                 | 3.5            | 2.0           | Energy                 | 8.3   | 4.3           |
| United Kingdom          | 3.1            | 0.6           | Health Care            | 7.8   | 7.7           |
| Others                  | 9.7            | 6.2           | Others                 | 12.8  | 26.3          |
| Cash                    | 3.2            | 0.0           | Cash                   | 3.2   | 0.0           |
| Financial character     | istics*        |               |                        |       |               |
| Average weighted market | capitalisation |               |                        | EUR 4 | 2.31 bn       |

|       | ing charg | es ³ |  |  |
|-------|-----------|------|--|--|
| 0.939 | %         |      |  |  |
|       |           |      |  |  |
|       |           |      |  |  |
|       |           |      |  |  |
|       |           |      |  |  |

Median market capitalisation

EUR 18.12 bn

# Invesco Euro Equity Fund

Z-Acc Shares 28 February 2022

### **Important Information**

<sup>1</sup>The Original Fund Launch date shown herein is different from the fund launch date shown in the KIID. Prior to 2 October 2015, the fund was a French-domiciled SICAV launched on 6 December 1996, named Invesco Actions Euro. On 2 October 2015, the fund was merged into this Luxembourg-domiciled SICAV.

<sup>2</sup>The minimum investment amounts are: USD 1,500 / EUR 1,000 / GBP 1,000 / CHF 1,500 / SEK 10,000. Please contact us or refer to the most up to date Prospectus for details of minimum investment amounts in other currencies.

<sup>3</sup>The ongoing charges figure is based on annualised expenses for the period ending August 2021. This figure may vary from year to year. It excludes portfolio transaction costs except in the case of an entry or exit charge paid by the Fund when buying or selling shares/units in another fund.

This marketing communication is for discussion purposes only and is exclusively for use by Professional investors in Continental Europe. For the purpose of the distribution of this document, Continental Europe is defined as Austria, Belgium, Switzerland, Germany, Spain, Finland, France, Greece, Italy, Luxembourg, Netherlands, Norway, Portugal, Sweden. It is not intended for and should not be distributed to, or relied upon, by the public. This is marketing material and not intended as a recommendation to buy or sell any particular asset class, security or strategy. Regulatory requirements that require impartiality of investment/investment strategy recommendations are therefore not applicable nor are any prohibitions to trade before publication. By accepting this document, you consent to communicate with us in English, unless you inform us otherwise. Data as at 28 February 2022, unless otherwise stated.

Where individuals or the business have expressed opinions, they are based on current market conditions, they may differ from those of other investment professionals and are subject to change without notice. This marketing communication is not an invitation to subscribe for shares in the fund and is by way of information only, it should not be considered financial advice. Persons interested in acquiring the fund should inform themselves as to (i) the legal requirements in the countries of their nationality, residence, ordinary residence or domicile; (ii) any foreign exchange controls and (iii) any relevant tax consequences. This does not constitute an offer or solicitation by anyone in any jurisdiction in which such an offer is not authorised or to any person to whom it is unlawful to make such an offer or solicitation. As with all investments, there are associated risks. This document is by way of information only. Asset management services are provided by Invesco in accordance with appropriate local legislation and regulations. The fund is available only in jurisdictions where its promotion and sale is permitted. Not all share classes of this fund may be available for public sale in all jurisdictions and not all share classes are the same nor do they necessarily suit every investor. Fee structure and minimum investment levels may vary dependent on share class chosen. Please check the most recent version of the fund prospectus in relation to the criteria for the individual share classes and contact your local Invesco office for full details of the fund registration status in your jurisdiction. Forecasts are not reliable indicators of future performance. For more information on our funds and the relevant risks, please refer to the share class-specific Key Investor Information Documents (available in local language), the Annual or Interim Reports, the Prospectus, and constituent documents, available from www.invesco.eu. A summary of investor rights is available in English from www.invescomanagementcompany.lu. The

© 2022 Morningstar. All rights reserved. The information contained herein: (1) is proprietary to Morningstar and/or its content providers; (2) may not be copied or distributed; and (3) is not warranted to be accurate, complete or timely. Neither Morningstar nor its content providers are responsible for any damages or losses arising from any use of this information.

Additional information for Continental Europe: Issued by Invesco Management S.A., President Building, 37A Avenue JF Kennedy, L-1855 Luxembourg, regulated by the Commission de Surveillance du Secteur Financier, Luxembourg. Italy: The fund's share class is registered in Italy for Professional Investors only and not for public distribution. The marketing of the fund to Retail Clients is therefore currently forbidden. Switzerland: Issued in Switzerland by Invesco Asset Management (Schweiz) AG, Talacker 34, 8001 Zurich, Switzerland, who acts as representative for the funds distributed in Switzerland. Paying agent for the funds distributed in Switzerland: BNP PARIBAS SECURITIES SERVICES, Paris, succursale de Zurich, Selnaustrasse 16, CH-8002 Zürich.

Additional information for Financial Intermediaries in the United States: This document is intended for distribution to US financial intermediaries for informational purposes and in relation to their activities with offshore clients only. The Funds are not registered under any US securities law, and may not be offered or sold directly or indirectly in the US, its territories or possessions, nor to any US persons, citizens or residents. The Fund must not be marketed on US soil. This does not constitute a recommendation of any investment strategy or product for a particular investor. Investors should consult a financial professional before making any investment decisions. Issued in the US by Invesco Distributors, Inc., 11 Greenway Plaza, Suite 1000, Houston, Texas 77046, USA. Invesco Distributors, Inc. is the appointed US sub-distributor of the Invesco Funds, SICAV. All entities are indirect, wholly owned subsidiaries of Invesco Ltd.

# **Invesco Euro Equity Fund**

Z-Acc Shares

28 February 2022

### Invesco's Commitment to ESG Investing

At Invesco, we've been implementing ESG strategies for more than 30 years, with an approach that is both investor-led and investor-driven. We integrate ESG risk and opportunity factors directly into our investment decisions across asset classes. We believe that incorporating environmental, social and governance (ESG) practices into our investment activities can positively impact the value we provide clients – and help ensure a sustainable environment for future generations.

#### SFDR (Sustainable Finance Disclosure Regulation)

The Fund complies with Article 8 with respect to the EU's Sustainable Finance Disclosure Regulation\*. As such, the fund promotes, among other characteristics, environmental or social characteristics or a combination of those characteristics. In addition, the companies in which the fund invests follow good governance practices. \*Regulation (EU) 2019/2088 on sustainability - related disclosures in the financial services sector.

#### **Exclusion Framework**

The Fund embeds an exclusionary framework to specific activities based on UN Global Compact, severe governmental sanctions, revenue thresholds for certain activities linked to environmental and/or social criteria, as well as ensuring that companies follow good governance practices. The list of activities and their thresholds are listed below:

| UN Global Compact        | - Non-Compliant   |
|--------------------------|---|
| Country sanctions        | - Severe violations   |
| Controversial weapons    | - 0% of revenue including companies involved in the manufacture of nuclear warheads or whole nuclear missiles outside of the Non-Proliferation Treaty (NPT)                     |
| Coal                     | - Thermal Coal extraction: >=5% of revenue<br>- Thermal Coal Power Generation: >=10% of revenue   |
| Unconventional oil & gas | - >= 5% of revenue on each of the following: Artic oil & gas exploration; Oil sands extraction; Shale energy extraction;  |
| Tobacco                  | <ul> <li>Tobacco Products production: &gt;=5% of revenue</li> <li>Tobacco related products and services: &gt;=5% of revenue</li> </ul>  |
| Others                   | - Recreational cannabis: >=5% of revenue  |
| Good governance          | <ul> <li>Ensure that companies follow good governance practices in the areas of sound management<br/>structures, employee relations, remuneration and tax compliance</li> </ul> |

Any investment decision should take into account all the characteristics of the fund as described in the legal documents. For sustainability related aspects, please refer to: https://www.invescomanagementcompany.lu.

At Invesco we have looked to put in place minimum safeguards across multiple sub-funds of Invesco Funds (as listed above) to allow them to meet Article 8 requirements of the SFDR Regulation as of 2 November 2021. To be classified as a so-called Article 8 product, the sub-funds need to promote, among other things, environmental and/or social characteristics while also ensuring that investee companies follow good governance practices. In order to meet such requirements, it was determined that we would look to exclude certain activities based on certain thresholds, which may be updated from time to time. For further details please refer to the website of the management company at https://www.invescomanagementcompany.lu.

As noted above this is a proprietary framework developed by Invesco in line with Article 8 requirements of the Regulation (EU) 2019/2088 on sustainability. The framework is developed, maintained and monitored by Invesco. In order to assess companies against the noted criteria, Invesco uses a combination of Sustainalytics and ISS (Institutional Shareholder Services) to assess compliance, however, this can be supplemented with other service providers where appropriate. While there is a broad coverage across the various systems, there is no one system that has complete coverage of the entire investment universe. As a result, investment teams will be responsible for conducting an assessment of companies for which data is not available, under the appropriate supervision and oversight of our investment compliance and ESG teams.