

# Mirabaud - Global Short Duration AH cap. EUR

29 December 2023

# **Investment Overview**

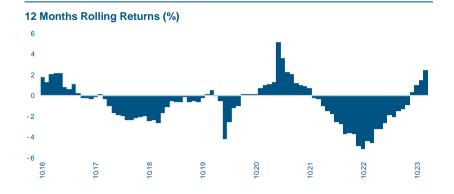
A global fixed income strategy that aims for a positive total return with lower volatility by dynamically managing short-duration bonds across the investment grade and high yield universe. We focus on hard maturity (not callable) bonds to limit default, extension risk and volatility. A top-down, macro view informs our allocation across the different geographies and sectors. With an emphasis on quality, our bottom-up analysis incorporates fundamental, technical and valuation (FTV) factors, along with ESG integration to help us identify strong sustainable opportunities.

# Approach to Sustainability

We encourage responsible and sustainable industry practices, and assess how material ESG issues can positively and negatively impact the overall credit profile. The integration of ESG and extra-financial considerations into our analysis is key to understanding risk and long-term opportunity. Our three-step process: 1. Exclusion – we apply an exclusion filter for controversial activities; 2. Positive screening – companies are reviewed according to their ESG-climate profile using a traffic light system that classifies the universe into green, orange and red investments; we exclude the worst performing 20%. Eligible companies are subject to Fundamental, Technical & Valuation analysis to define the portfolio 3. Engagement (post-investment), through active engagement we address ESG/climate issues and encourage best practices among orange issuers and across critical sectors for energy transition.







# Classification

SFDR1: Article 8

Summary Risk Indicator<sup>2</sup>: 2 Asset Class: Fixed Income

Region: Global

#### **Fund Facts**

Portfolio Manager(s)	Andrew Lake / Fatima Luis
NAV	97.13
Share Class Currency	EUR
Share Class Inception Date	28.10.2015
Registration	CH/ES/FR/UK/IE/IT/LU/ PT/NL
Quotation	Daily
Domicile	Luxembourg
ISIN	LU1308308110
Bloomberg	MIUSAHC LX
Valoren / WKN	30037639 / -
Lipper ID	-
Target Clients	All Investors
Subscription / Redemption	Daily / Daily
Subscription: Notice / Settlement	0 Business Day / 2 Business Days
Redemption: Notice / Settlement	0 Business Day / 2 Business Days
Mgmt. Fee	0.80%
Minimum Investment	1 share
Fund Size (in share class ccy)	69.29 million EUR
Fund Legal Type	SICAV
Legal Status	Open-ended
Dividends Distribution Policy	Capitalised
Benchmark	LIBOR 3M / ESTR 3M
TER 31.12.2022	1.07%

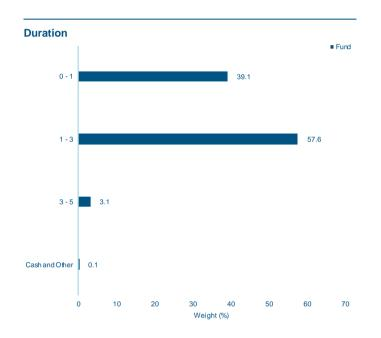
Statistics	Fund	Bench.
Last Month Return (%)	0.82	0.30
Last 3 Months Return (%)	1.89	0.93
YTD Return (%)	2.45	2.89
Return since inception (%)	-2.87	0.16
Annualized Return (since inception) (%)	-0.36	0.02
Information Ratio (since inception)*	-0.25	
Alpha (since inception) (%)*	-0.38	
Beta (since inception)*	0.82	
Correlation (since inception)*	0.05	
Effective Duration	1.26	
Yield to Maturity (%)	5.75	
Current Yield (%) *Based on daily data	4.27	

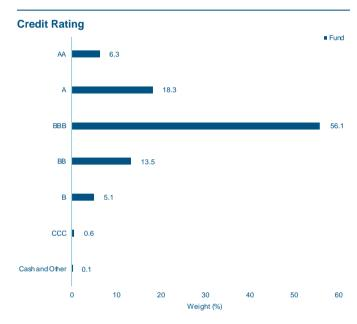
<sup>&</sup>lt;sup>1</sup> SFDR: Regulation (EU) 2019/2088 on sustainability-related disclosures in the financial services sector

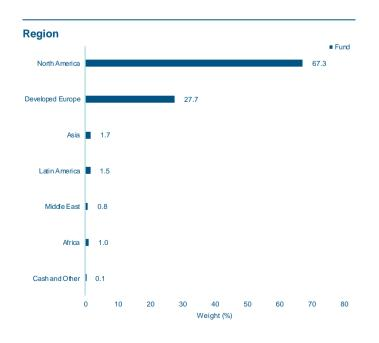
<sup>&</sup>lt;sup>2</sup> Scale runs from 1 to 7, with 1 being the lowest and 7 being the highest risk

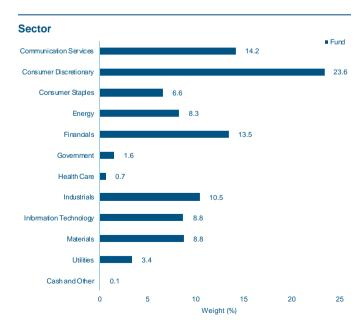
Monthly & Y	Monthly & Yearly Performances (%)												
	Jan	Feb	Mar	Apr	May	Jun	Jul	Aug	Sep	Oct	Nov	Dec	Year
Fund 2023	0.68	-0.58	0.39	0.16	-0.23	-0.30	0.35	0.18	-0.08	0.13	0.93	0.82	2.45
Benchmark	0.12	0.13	0.18	0.18	0.24	0.24	0.27	0.28	0.28	0.32	0.31	0.30	2.89
Fund 2022	-0.72	-0.59	-0.19	-0.69	-0.03	-0.84	0.12	-0.19	-1.35	-0.52	0.38	-0.08	-4.62
Benchmark	-0.04	-0.06	-0.05	-0.05	-0.05	-0.03	-0.03	-0.03	0.06	0.11	0.17	0.18	0.20
Fund 2021	0.02	-0.09	0.04	0.17	0.11	0.15	0.02	-0.03	-0.18	-0.24	-0.41	0.14	-0.30
Benchmark	-0.04	-0.04	-0.05	-0.04	-0.05	-0.05	-0.05	-0.05	-0.05	-0.04	-0.05	-0.05	-0.56
Fund 2020	-0.05	-0.34	-3.62	1.73	1.36	0.40	0.89	0.14	-0.08	-0.02	0.53	0.18	1.01
Benchmark	-0.04	-0.03	-0.04	-0.02	-0.02	-0.03	-0.04	-0.04	-0.04	-0.04	-0.05	-0.05	-0.43
Fund 2019	0.52	0.13	0.13	-0.02	-0.04	0.15	-0.12	0.05	-0.09	-0.08	-0.04	-0.08	0.51
Benchmark	-0.03	-0.03	-0.03	-0.03	-0.03	-0.03	-0.04	-0.04	-0.04	-0.04	-0.03	-0.04	-0.39
Fund 2018	-0.43	-0.44	-0.46	0.08	-0.13	-0.24	0.28	0.03	0.01	-0.51	-0.31	-0.57	-2.66
Benchmark	-0.03	-0.03	-0.03	-0.03	-0.03	-0.03	-0.03	-0.03	-0.03	-0.03	-0.03	-0.03	-0.36

# Portfolio Breakdowns









#### Top Holdings (total 131 holdings)

Name	Weight (%)
ISS GLOBAL A/S 0.875% 2026-06	2.0
CHARTER COMM OPT LLC/CAP 4.908% 2025-07	2.0
HEATHROW FUNDING LTD 7.125% 2024-02	1.9
IBM CORP 3.45% 2026-02	1.9
BOEING CO 1.433% 2024-02	1.9
ANHEUSER-BUSCH INBEV SA/ 9.75% 2024-07	1.8
AMAZON.COM INC 5.2% 2025-12	1.7
GENERAL MOTORS FINL CO 5.25% 2026-03	1.7
GOLDMAN SACHS GROUP INC 6.81133% 2026-05	1.6
VERISIGN INC 5.25% 2025-04	1.5

# **Fund Information**

Fund Inception Date: 21/10/2015

**Management Company** 

Mirabaud Asset Management (Europe) SA

**Custodian:** Pictet & Cie (Europe) SA **Auditor:** Ernst & Young Luxembourg

**Transfer Agent:** FundPartner Solutions (Europe) SA **Administrator:** FundPartner Solutions (Europe) SA

Representative (Switzerland)

Mirabaud Asset Management (Suisse) SA, 29, Boulevard Georges-

Favon, 1204 Geneva, Switzerland

Paying Agent (Switzerland)

Mirabaud & Cie SA, 29, Boulevard Georges-Favon, 1204 Geneva,

Switzerland

Email: marketing@mirabaud-am.com
Website: https://www.mirabaud-am.com/

Information per Share Class			
Name	NAV	Currency	ISIN
Mirabaud - Global Short Duration A cap. USD	113.23	USD	LU1308307815
Mirabaud - Global Short Duration A dist. USD	91.35	USD	LU1308308037
Mirabaud - Global Short Duration AH cap. CHF	92.34	CHF	LU1308308623
Mirabaud - Global Short Duration AH cap. EUR	97.13	EUR	LU1308308110
Mirabaud - Global Short Duration AH dist. EUR	92.17	EUR	LU1308308201
Mirabaud - Global Short Duration D dist. USD	91.68	USD	LU1590085095
Mirabaud - Global Short Duration DH dist. GBP	85.08	GBP	LU1308309274
Mirabaud - Global Short Duration I cap. USD	118.31	USD	LU1308309357
Mirabaud - Global Short Duration I dist. USD	91.62	USD	LU1308309431
Mirabaud - Global Short Duration IH cap. CHF	97.09	CHF	LU1308309944
Mirabaud - Global Short Duration IH cap. EUR	101.00	EUR	LU1308309514
Mirabaud - Global Short Duration N cap. USD	110.17	USD	LU1708487217
Mirabaud - Global Short Duration N dist. USD	94.53	USD	LU1708487308
Mirabaud - Global Short Duration NH cap. CHF	96.90	CHF	LU1708487647
Mirabaud - Global Short Duration NH cap. EUR	99.11	EUR	LU1708487480
Mirabaud - Global Short Duration NH dist. CHF	98.09	CHF	LU1708487720
Mirabaud - Global Short Duration NH dist. EUR	84.84	EUR	LU1708487563

### **Risk Information**

Investments in debt securities are subject to interest rate, credit and default risk. The fund may invest in emerging markets that may be more volatile and generate higher operational risks than equity markets of well established economies. The fund may invest in lower rated securities that are subject to higher credit risk and are more volatile than higher rated securities. The fund may invest in asset backed instruments that would lose their value if their underlying assets value was to diminish or if their issuer was to default and be unable to meet its contractual obligations. The fund may invest in securities that are less liquid because buyers/sellers are not always in sufficient numbers to trade these securities readily. Financial derivative instruments may be used as part of the investment process, which may increase the fund volatility and expose the fund to the risk of default of its counterparties. Currency forwards will be used to reduce the currency risk generated by investments in share-classes or instruments that are not denominated in the fund base currency. The effectiveness of that hedging process will be subject to counterparty and operational risk. Cash placed in time deposits or money market funds are exposed to their issuer default risk.

#### IMPORTANT INFORMATION

This marketing material contains or may incorporate by reference information concerning certain collective investment schemes ("funds") which are only available for distribution in the registered countries. It is for your exclusive use only and it is not intended for any person who is a citizen or resident of any jurisdiction where the publication, distribution or use of the information contained herein would be subject to any restrictions. It may not be copied or transferred

This material is provided for information purposes only and shall not be construed as an offer or a recommendation to subscribe, retain or dispose of fund units or shares, investment products or strategies. Before investing in any fund or pursuing any investment strategy, potential investors should take into account all their characteristics or objectives as well as consult the relevant legal documents. Potential investors are recommended to seek prior professional financial, legal and tax advice. The sources of the information contained within are deemed reliable. However, the accuracy or completeness of the information cannot be guaranteed and some figures may only be estimates. In addition, any opinions expressed are subject to change without notice. There is no guarantee that objectives and targets will be met by the portfolio manager.

All investment involves risks, returns may decrease or increase because of currency fluctuations and investors may lose the amount of their original investment. Past performance is not indicative or a quarantee of future returns.

This communication may only be circulated to Eligible Counterparties and Professional Investors and should not be circulated to Retail Investors for which it is not suitable.

Issued by: in the UK: Mirabaud Asset Management Limited which is authorised and regulated by the Financial Conduct Authority. In Switzerland: Mirabaud Asset Management (Suisse) SA, 29, boulevard Georges-Favon, 1204 Geneva, as Swiss representative. Swiss paying agent: Mirabaud & Cie SA, 29, boulevard Georges-Favon, 1204 Geneva. In France: Mirabaud Asset Management (France) SAS., Spaces 54-56, avenue Hoche, 75008 Paris. In Luxembourg, Italy and Spain: Mirabaud Asset Management (Europe) SA, 6B, rue du Fort Niedergruenewald, 2226 Luxembourg. The Prospectus, the Articles of Association, the Key Investor Information Document (KIID) as well as the annual and semi-annual reports (as the case may be), of the funds may be obtained free of charge from the above-mentioned entities and on the webpage: https://www.mirabaud-am.com/en/funds-list/.Further information on sustainability is available at the following link: https://www.mirabaud-am.com/en/responsibly-sustainable.