#### Marketing Document

# MONTHLY FACT SHEET

### QUAERO CAPITAL FUNDS (LUX) -INTERNATIONAL EQUITIES

Class A CHF

PERFORMANCE INFORMATION

February 2022

#### **INVESTMENT STYLE & OBJECTIVE**

The fund's investment objective is to achieve long term capital appreciation through investment mostly into long only equity funds. The manager aims to select talented fund managers that have a proven track record in their own area of expertise. The portfolio will combine both regional and sectoral specialist funds to ensure broad diversification and risk management.

#### **KEY FACTS**

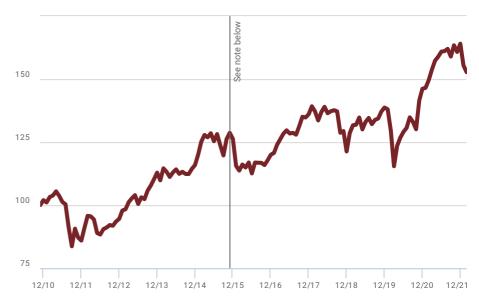
Last NAV	CHF 152.75
Inception date (class)	20/12/2010
Share class currency	CHF
Fund AuM (in Mn)	EUR 27.9
Legal structure	Luxembourg SICAV
UCITS Status	
Registration	LU, CH, FR, GB, DE, SG, BE
<ul> <li>Lower risk</li> </ul>	Higher risk 🕨

 1
 2
 3
 4
 5
 6
 7

Please see the Important Information on the last page of this document for further information on the risks to your investment.

#### ADMINISTRATIVE INFORMATION

Quaero Capital SA
Cristofer Gelli
FundPartner Solutions (Europe) SA
Pictet & Cie (Europe) SA
PwC Luxembourg



Quaero Capital Funds (Lux) - International Equities Class A CHF\*

Note: This Fund was launched from the contribution of all the assets of a no longer existing Luxembourg Part II Sicav ('the Prior Fund'), with a substantially similar investment objective and policy. Past performance was calculated using historical performance data of the Prior Fund therefore it may not be a reliable indicator of the Fund's performance.

\* From 1st September 2019, the performance of the Fund is no longer compared to that of the Composite benchmark. Please refer to the September 2019 Monthly Comment for further information.

Cumulative	Class	Index	Calendar year	Class	Index
1M	0.0%	-	2022 YTD	-10.0%	-
3M	0.0%	-	2021	+12.2%	-
6M	-10.0%	-	2020	+5.4%	-
1Y	0.0%	-	2019	+14.4%	-
3Y	20.0%	-	2018	-10.9%	-
5Y	20.0%	-	2017	+13.4%	-
Since inception	50.0%	-	2016	-4.9%	-
Annualised	Class	Index	Risk measures	Class	Index
Annualised	Class	index	Risk measures	Class	index
3Y	10.0%	-	Volatility**	10.0%	-
5Y	0.0%	-			
Since inception	0.0%	-			

\*\* 3-year annualized measures. No data available if the Fund is under 3 years. Risk measures are relative to the benchmark index indicated under the "Key Facts" section.

Risks: Investments in funds are subject to risk. Past performance is not a reliable indicator of future returns. Future returns are not guaranteed and a loss of principal may occur. The value of an investment may decline as well as increase and shareholders risk to lose part or all of their investment. In addition, any performance data included in this document does not take into account fees and expenses charged on issuance and redemption of securities nor any taxes that may be levied. Changes in exchange rates may cause increases or decreases in your return. Please see the Important Information on the last page of this document for further information on the risks to your investment.

## **QUAERO CAPITAL FUNDS (LUX) - INTERNATIONAL EQUITIES**

#### Class A CHF

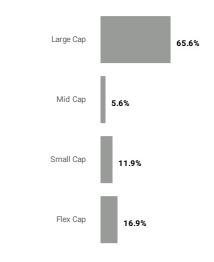
ATION	ASSET ALLOCA		MAIN FEES
9.3	Cash & Eq	1.50% none 3.00%	Annual management fee Performance fee Subscription fee
	Equity	0.50% 2.03%	Redemption fee TER (as at last year end)
9.8	Commodities	investor.	Subscription & Redempti upon identification of the <b>DEALING INFORM</b>
CATION	EQUITY ALLOC	Valuation day Friday, NAV the following business day T-1bd (max 4pm CET)	
	North America	T-2bd (max 4pm CET) 5'000	Redemption notice Minimum investment
	Pan Europe	LU1136189229 ARGIEAC LX	ISIN Bloomberg
	Europe Ex-UK	25954793	Telekurs
2.6%	United Kingdom	quaerocapital.com	Information
6.	Japan		
	Asia Pacific Ex Japan		



#### **CURRENCY BREAKDOWN**



#### MARKET CAPITALISATION **BREAKDOWN\***



#### **CALENDAR YEAR RETURNS**

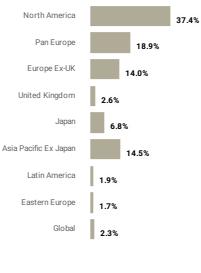
	2022	2021	2020	2019	2018	2017	2016	2015	2014	2013	2012	2011	2010
Class	-10.0%	+12.2%	+5.4%	+14.4%	-10.9%	+13.4%	-4.9%	+8.9%	+2.7%	+19.4%	+10.1%	-15.7%	+2.0%

◆ Results since inception (20/12/2010)

#### **MONTHLY RETURNS (PAST 5 YEARS)**

		Year	Jan	Feb	Mar	Apr	May	Jun	Jul	Aug	Sep	Oct	Nov	Dec
2022	Class Index	-10.0%	-5.3%	0.0%										
2021	Class Index	+12.2%	+0.2%	+2.1%	+2.8%	+2.3%	+1.0%	+1.3%	0.1%	+1.2%	-2.5%	+2.8%	-1.6%	+2.0%
2020	Class Index	+5.4%	-0.5%	-6.2%	-10.9%	+7.0%	+2.6%	+1.8%	+1.3%	+3.2%	-1.3%	-2.2%	+8.8%	+3.3%
2019	Class Index	+14.4%	+6.0%	+2.4%	+0.2%	+2.2%	-3.5%	+2.3%	+1.2%	-1.8%	+1.3%	+0.4%	+2.1%	+1.2%
2018	Class Index	-10.9%	+2.3%	-1.5%	-2.6%	+2.5%	+1.5%	-1.8%	+0.6%	+0.3%	-0.3%	-6.2%	+0.5%	-6.3%

## LOCATION\*



\* Excludes tactical hedging

#### February 2022

## **QUAERO CAPITAL FUNDS (LUX) - INTERNATIONAL EQUITIES**

Class A CHF

#### **IMPORTANT INFORMATION**

**General:** This is a marketing document and is intended for informational and/or marketing purposes only. It is neither directed to, nor intended for distribution or use by, any person or entity who is a citizen or resident of or located in any locality, state, country or jurisdiction where such distribution, publication, availability or use would be contrary to law or regulation. This document is neither an offering memorandum, nor should it be considered as a solicitation to purchase or to invest in Quaero Capital Funds (Lux) – International Equities (the "<u>Fund</u>"). Any offer to purchase shares in the Fund based on this document will not be capable of acceptance. The Prospectus, KIID, Articles, annual and semi-annual reports (the "<u>Legal Documents</u>") may be obtained free of charge at the address mentioned below. **Please read the Legal Documents before investing and take note of the risk factors listed in the Fund's prospectus that are not intended to be reproduced in full in this document.** 

**Performance:** Nothing contained herein shall constitute any representation or warranty as to future performance of any financial instrument, currency rate or other market or economic measure. No assurance can be made that profits will be achieved or that substantial losses will not be incurred. **Past performance is not a guide to or indicative of future results. Future returns are not guaranteed and a loss of principal may occur.** 

Risk: Factors affecting fund performance may include changes in market conditions (including currency risk) and interest rates, as well as other economic, political, or financial developments. The Fund's investment policy allows for it to enter into derivatives contracts. Leverage may be generated through the use of such financial instruments and investors must be aware that the use of derivatives may expose the Fund to greater risks, including, but not limited to, unanticipated market developments and risks of illiquidity, and is not suitable for all investors.

**Copyright**: Any index referred to herein is the intellectual property (including registered trademarks) of the applicable licensor. Any product based on an index is in no way sponsored, endorsed, sold or promoted by the applicable licensor and it shall not have any liability with respect thereto. Any index data referenced herein remains the property of the Data Vendor.

**Country Specific Disclaimers**: It is the responsibility of any person/s in possession of this document to inform themselves of, and to observe, all applicable laws and regulations of any relevant jurisdiction. Neither Quaero Capital nor the Fund shall be liable for, and accept no liability for, the use or misuse of this document. If such a person considers an investment in Shares of the Fund, they should ensure that they have been properly advised about the suitability of an investment. All persons interested in investing in the Fund presented are recommended to seek advice from independent legal and tax financial advisors in order to ascertain whether the investment is appropriate to their own objectives. **Notice for Swiss investors**: the legal documents may be obtained free of charge in French from the Swiss representative of the Fund. Swiss representative: Fundpartner Solutions (Suisse) SA, route des Acacias 60, CH-1211 Geneva, Switzerland. Swiss paying agent: Banque Pictet & Cie SA, route des Acacias 60, CH-1211 Geneva, Switzerland. Swiss paying agent: Banque Pictet & Cie SA, route des Acacias 60, CH-1211 Geneva, Switzerland. Swiss paying agent: Banque Pictet & Cie SA, route des Acacias 60, CH-1211 Geneva, Switzerland. Swiss paying agent: Banque Pictet & Cie SA, route des Acacias 60, CH-1211 Geneva, Switzerland. Swiss paying agent: Banque Pictet & Cie SA, route des Acacias 60, CH-1211 Geneva, Switzerland. Swiss paying agent: Banque Pictet & Cie SA, route des Acacias 60, CH-1211 Geneva, Switzerland. Swiss paying agent: Banque Pictet & Cie SA, route des Acacias 60, CH-1211 Geneva, Switzerland. Swiss paying agent: Banque Pictet & Cie SA, route des Acacias 60, CH-1211 Geneva, Switzerland. Swiss paying agent: Banque Pictet & Cie SA, route des Acacias 60, CH-1211 Geneva, Switzerland. Swiss paying agent: Banque Pictet & Cie SA, route des Acacias 60, CH-1211 Geneva, Switzerland. Swiss paying agent: Banque Pictet & Cie SA, route des Acacias 60, CH-1211 Geneva, Switzerland. Swiss paying agent: Banque Pictet & Cie SA

**Investors' rights:** A summary of your rights as investor in the Fund is available here.