

This factsheet is as at 30 November 2023 unless otherwise specified.

Xtrackers DAX UCITS ETF 1D

a sub fund of Xtrackers

At a Glance

- Direct investment in German equities
- Provides diversified exposure to the top 40 blue chip German stocks

Reference Index key features

The DAX® Index aims to reflect the performance of the following market:

- German blue chip companies listed in EUR on the FWB Frankfurt Stock Exchange
- 40 largest and most liquid companies
- weighted by free-float adjusted market capitalisation
- quarterly index review, largest component is capped at 10%

Additional information on the index, selection and weighting methodology is available at www.dax-indices.com

Fund information	
ISIN	LU1349386927
Share class currency	EUR
Fund Currency	EUR
Fund launch date	10 January 2007
Share class launch date	08 April 2022
Domicile	Luxembourg
Portfolio Methodology	Direct Replication
Sub-Portfolio Manager	DWS Investments UK Ltd
Investment Manager	DWS Investment GmbH
Custodian	State Street Bank International GmbH, Luxembourg Branch
All-in fee ¹	0.09% p.a.
Income treatment	Distribution
NAV per Share	EUR 7.60
Total Fund Assets	EUR 4.05 Billion
Total Shares Outstanding	7.11 Million
Reporting Fund	Yes
Annual security lending return ²	0.0057%

Please see additional information / Glossary.
Based on annual revenue from securities lending divided by average fund AuM over the past year or since the fund started securities lending (if less than one year ago)

Listing and trading information			
Exchange	Bloomberg Ticker	Reuters RIC	Trading Currency
Xetra	XDDA GY	XDDA.DE	EUR

Cumulative performance figures					
	1 Month	3 Months	6 Months	1 Year	Annualised Volatility
Share Class	9.48%	1.67%	3.46%	11.94%	16.98%
Index	9.49%	1.68%	3.52%	12.63%	16.74%
Tracking Difference	-0.00%	-0.02%	-0.06%	-0.69%	-
Tracking Error	0.01%	0.01%	0.02%	0.16%	-

Key Risks

- -The value of your investment may go down as well as up and past performance does not predict future returns. Investor capital may be at risk up to a total loss.
- The value of an investment in shares will depend on a number of factors including, but not limited to, market and economic conditions, sector, geographical region and political events.
- The Fund is exposed to market movements in a single country or region which may be adversely affected by political or economic developments, government action or natural events that do not affect a fund investing in broader markets.



Source: DWS, Index Provider

Rolling performance figures		
	11/22 - 11/23	Since launch
Share Class	11.94%	7.33%
Index	12.63%	8.01%
Tracking Difference	-0.69%	-0.72%
Tracking Error	0.16%	0.18%

Past performance does not predict future returns.



This factsheet is as at 30 November 2023 unless otherwise specified

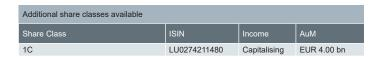
Top 10 ETF constituents		
Issuer	ISIN	Weight
SAP SE ORD	DE0007164600	10.82%
SIEMENS ORD	DE0007236101	9.69%
ALLIANZ SE ORD	DE0008404005	7.74%
AIRBUS SE	NL0000235190	6.78%
DEUTSCHE TELEKOM AG ORD	DE0005557508	6.45%
MUNICH RE ORD	DE0008430026	4.50%
MERCEDES-BENZ GROUP AG ORD	DE0007100000	3.98%
INFINEON TECHNOLOGIES ORD	DE0006231004	3.94%
DEUTSCHE POST ORD	DE0005552004	3.40%
BASF SE ORD	DE000BASF111	3.24%

ETF Fundamentals	
ETF PE Ratio (Forward)	10.91
ETF PE Ratio (Trailing)	10.91
Number of Securities in the Fund	41

Source: DWS

Index information		
Index Name	DAX® Index	
Index Provider	STOXX Ltd.	
Bloomberg Symbol	DAX	
Index Type	Total Return Gross	
Index Base Currency	EUR	
Index Rebalance Frequency	Quarterly	

Source: Index Provider



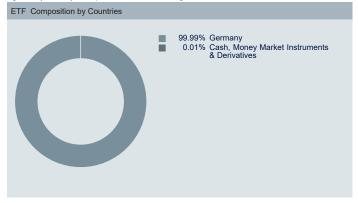
Further information on Xtrackers

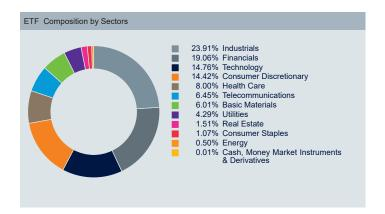
DWS Investments UK Limited Winchester House 1 Great Winchester Street London EC2N 2DB United Kingdom

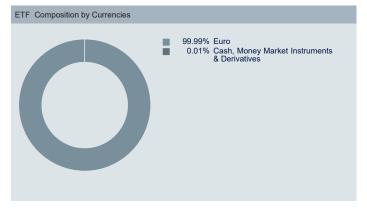
Hotline: +44 (0)20 7547 1747 Website: www.Xtrackers.com E-Mail: Xtrackers@dws.com

DAX UCITS ETF

Source: DWS Figures may not always add up to 100.00% due to rounding







Additional Information

A Glossary of Terms is available at Xtrackers.com.

ETF performance is shown on NAV basis, net of fees and index replication costs. ETF performance includes reinvested dividends. Index performance is calculated on a total return basis. Volatility is calculated since launch of the share class.

This document is intended for information purposes only and does not create any legally binding obligations on the part of DWS Group GmbH & Co. KGaA and/or its affiliates (DWS).

This document has been prepared without consideration of the investment needs, objectives or financial circumstances of any investor. Without limitation, this document does not constitute an offer, an invitation to offer or a recommendation to enter into any transaction.

Before making an investment decision, investors need to consider, with or without the assistance of an investment adviser, whether the investments and strategies described or provided by DWS are appropriate in light of their particular investment needs, objectives and financial circumstances.

Information in this document has been obtained or derived from sources believed to be reliable and current. However, accuracy or completeness of the sources cannot be guaranteed.

Information in this document has been obtained or derived from sources believed to be reliable and current. However, accuracy or completeness of the sources cannot be guaranteed. This document is not directed to, or intended for distribution to or use by, any person or entity who is a citizen or resident of or located in any locality, state, country or other jurisdiction, including the United States, where such distribution, publication, availability or use would be contrary to law or regulation or which would subject DWS to any registration or licensing requirement within such jurisdiction. Persons into whose possession this document may come are required to inform themselves of, and to observe, such restrictions.

Xtrackers is an undertaking for collective investment in transferable securities (UCITS) in accordance with the applicable laws and regulations and set up as open-ended investment company with variable capital and segregated liability amongst its respective compartments.

Investors must buy and must usually sell shares in Xtrackers UCITS ETFs on a secondary market with the assistance of an intermediary (e.g. a stockbroker) and may incur fees for doing so. In addition, investors may pay more than the current net asset value when buying shares and may receive less than the current net asset value when selling them. Before making any investment decision, investors should refer to the Risk Factors in the Prospectus and Key Investor Information Document.

Tax treatment of the Xtrackers UCITS ETFs depends on the individual circumstances of each investor.

Xtrackers is incorporated in the Grand Duchy of Luxembourg, is registered with the Luxembourg Trade and Companies' Register under number B-119.899 and has its registered office at 49, avenue J.F. Kennedy, L-1855 Luxembourg. DWS Investment S.A. acts as the management company of Xtrackers. The Investment Company may decide to terminate the arrangements made for the marketing of this fund.

Any investment decision in reliation to a fund should be based sole

© DWS Investments UK Limited, 2023. Authorised and regulated by the Financial Conduct Authority.

DAX® Index is a registered trademark of Deutsche Börse AG. This financial instrument is neither sponsored nor promoted, distributed or in any other manner supported by Deutsche Börse AG (the "Licensor"). Neither the publication of the Index by the Licensor nor the granting of a license regarding the Index as well as the Index Trademark for the utilization in connection with the financial instrument or other securities or financial products, which derived from the Index, represents a recommendation by the Licensor for a capital investment or contains in any manner a warranty or opinion by the Licensor with respect to the attractiveness on an investment in this product.