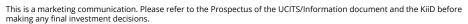
Aberdeen Standard SICAV I - Emerging Markets Local Currency Bond Fund



A Acc EUR

30 November 2022

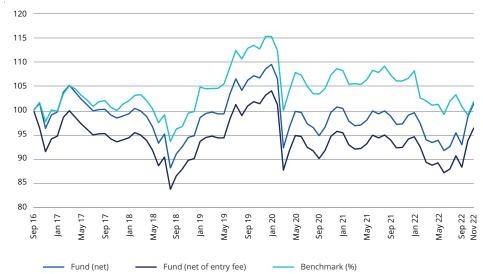
Objective

The Fund aims to achieve a combination of income and growth by investing in bonds (which are like loans that can pay a fixed or variable interest rate) issued by companies, governments or other bodies in Emerging Market countries, which are denominated in the currency of that country. The Fund aims to outperform the JP Morgan GBI-EM Global Diversified Index (USD) benchmark (before charges).

Portfolio securities

- The Fund invests at least two-thirds of its assets in bonds which are issued by companies with their registered office in, and/or government related bodies domiciled in an Emerging Market country and denominated in the currency of that country as at the date of investment.
- The bonds will be of any credit quality. The Fund may invest up to 50% of its assets in Sub-Investment Grade bonds.

Performance



Cumulative and annualised performance

	1 month	6 months	Year to date	1 year	3 years (p.a.)	5 years (p.a.)	10 years (p.a.)
Fund (net) (%)	2,79	8,08	2,42	4,32	-1,69	0,59	n/a
Fund (net of entry fee) (%)	-2,35	2,67	-2,71	-0,90	-3,35	-0,43	n/a
Benchmark (%)	2,81	0,55	-4,52	-4,03	-3,33	0,37	n/a

Discrete annual returns - year to 30/11

	2022	2021	2020	2019	2018	2017	2016	2015	2014	2013
Fund (net) (%)	4,32	-2,43	-6,64	13,04	-4,10	2,23	n/a	n/a	n/a	n/a
Fund (net of entry fee) (%)	-0,90	-7,31	-11,30	7,38	-8,90	-2,88	n/a	n/a	n/a	n/a
Benchmark (%)	-4,03	-1,19	-4,74	13,36	-0,53	2,35	n/a	n/a	n/a	n/a

Performance Data: Share Class A Acc EUR

Benchmark history: Benchmark – JP Morgan GBI-EM Global Diversified (EUR)
Source: Lipper, JP Morgan, Russell Mellon. Basis: Total Return, NAV to NAV, net of annual charges, gross Income reinvested,

Costs may increase or decrease as a result of currency and exchange rate fluctuations. This may impact what you might get back. "Fund (Net)" refers to the actual unit price performance of the shareclass shown; "Fund(Gross)" adds back charges such as the annual management charge to present performance on the same basis as the Benchmark / Benchmark / portfolio constraining benchmark. All return data includes investment management fees, operational charges and expenses, and assumes the reinvestment of all distributions. The returns provided do not reflect the initial sales charge and, if included, the performance shown would be lower. Performance and benchmark returns are shown in the currency of the share class which is the contract of the share class which is the currency of the currency of the share class which is the currency of the currencmay differ from the base currency of the Fund.

Net of Entry Fee is Fund Net after taking into account the maximum initial charge and costs incurred at fund level. The customer level accruing costs (e.g. custody account fees or brokerage fees) and the front-end load are not taken into account and, if included, the performance shown would be lower.

Past performance does not predict future returns.



Key facts	
Fund manager(s)	Global Emerging Market Debt Team
Fund launch date	06 April 2010
Share class launch date	23 September 2016
Management company	abrdn Investments Luxembourg S.A.
Fund size	USD 8,2m
Number of holdings	13
Benchmark	JP Morgan GBI-EM Global Diversified (EUR)
Yield to maturity exc derivatives ¹	4.99%
Entry charge (up to) ²	5,00%
Annual management charge	1,50%
Ongoing charge figure ³	1,71%
Minimum initial investment	USD 1.000 or currency equivalent
Fund type	SICAV
Valuation point	13:00 (LUX time)
Base currency	USD
Share class currency	EUR
Sedol	B3K89W9
ISIN	LU0396318577
Bloomberg	AEMLE2A LX
Citicode	C0FY
Reuters	LP68383954
Valoren	4984053
WKN	A0RE3M
Domicile	Luxembourg

Risk and reward profile

Lower Typica	risk illy lowe	r rewar	ds Typ	ically h	High igher re	er risk wards
1	2	3	4	5	6	7

This indicator reflects the volatility of the fund's share price over the last five years. See Key Investor Information Document (KIID) for details.

Key risks

- (a) The value of investments and the income from them can fall and investors may get back less than the amount invested.
- (b) The fund invests in securities which are subject to the risk that the issuer may default on interest or capital payments.
- (c) The fund price can go up or down daily for a variety of reasons including changes in interest rates, inflation expectations or the perceived credit quality of individual countries or securities.

Investor Service + 352 4640 1 0820

www.abrdn.com

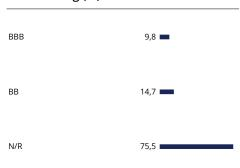
Management process

- The Fund is actively managed.
- The benchmark is used as a reference point for portfolio construction and as a basis for setting risk constraints.
- In order to achieve its objective, the Fund will take positions whose weightings diverge from the benchmark or invest in securities which are not included in the benchmark. The investments of the Fund may deviate significantly from the components and their weightings in the benchmark.
- Due to the active nature of the management process, the Fund's performance profile may deviate significantly from that of the benchmark over the longer term.
- abrdn integrate environmental, social and governance (ESG) considerations within the investment process. Details of the Fixed Income ESG Integration Approach are published at www.abrdn.com under "Sustainable Investing".

Top Ten Holdings

Thailand (Govt of) 2% 2022	19,4
South Africa (Govt of) 8.5% 2037	14,9
South Africa (Govt Of) 8.25% 2032	14,2
South Africa (Govt of) 9% 2040	13,3
Thailand 4.875% 22-Jun-2029	9,0
South Africa (Govt of) 8.875% 2035	8,5
Thailand 3.850% 12-Dec-2025	5,5
South Africa (Govt of) 8% 2030	4,7
Thailand (Govt of) 3.775% 2032	2,9
South Africa 8.750% 31-Jan-2044	2,5
Assets in top ten holdings	94,9

Credit rating (%)



Country (%)

South Africa	14,7	
Thailand	9,8	
Canada	1,3	
United Kingdom	0,8 ।	
United States of America	0,6 ।	
France	0,3	
Other	-1,7	
Cash	74,2	

Composition by asset (%)

Government	24,5
Cash	74,2
Other	1,3 I

Currency (%)

USD	44,0
IDR	1,0 ▮
THB	9,9
ZAR	14,9
PLN	2,2 ■
BRL	5,8
CZK	1,9 ■
MXN	13,1
COP	6,6
PEN	0,2
UAH	0,4 ı

Source : abrdn 30/11/2022

Figures may not always sum to 100 due to rounding.

- (d) The fund invests in emerging market equities and / or bonds. Investing in emerging markets involves a greater risk of loss than investing in more developed markets due to, among other factors, greater political, tax, economic, foreign exchange, liquidity and regulatory risks.
- (e) The fund invests in high yielding bonds which carry a greater risk of default than those with lower yields.
- (f) Convertible securities are investments that can be changed into another form upon certain triggers. As such, they can exhibit credit, equity and fixed interest risk. Contingent convertible securities (CoCos) are similar to convertible securities but have additional triggers which mean that they are more vulnerable to losses and volatile price movements and hence become less liquid.
- (g) The fund invests in mortgage and assetbacked securities (which may include collateralised loan, debt or mortgage obligations (respectively CLOs, CDOs or CMOs)). These are subject to prepayment and extension risk and additional liquidity and default risk compared to other credit securities.
- (h) The use of derivatives carries the risk of reduced liquidity, substantial loss and increased volatility in adverse market conditions, such as a failure amongst market participants. The use of derivatives may result in the fund being leveraged (where market exposure and thus the potential for loss by the fund exceeds the amount it has invested) and in these market conditions the effect of leverage will be to magnify losses.

Risk stats

Effective duration (years)

1.37

Source : abrdn. ^ Three year annualised.

Derivative usage

- The Fund may use investment techniques (including Derivatives) to seek to protect and enhance the value of the Fund and to manage the Fund's risks. Derivatives, such as futures, options and swaps, are linked to the rise and fall of other assets. In other words, they 'derive' their price from another asset. They can generate returns when share prices and/or indices fall

A summary of investor rights can be found in English on our website - www.abrdn.com/corporate/legal. To help you understand this fund and for a full explanation of risks and the overall risk profile of this fund and the shareclasses within it, please refer to the Key Investor Information Documents available in the local language, and Prospectus available in English, which are available on our website www.abrdn.com. The Prospectus also contains a glossary of key terms used in this document. The Fund Management company may terminate arrangements for marketing the fund under the Cross-border Distribution Directive denotification process.

This Fund concerns the acquisition of units or shares in a fund, and not in a given underlying asset such as a building or shares of a company.

¹Yield to Maturity as at 30/11/2022 is the yield that would be realised on a bond or other debt instrument if the security was held until the maturity date.

²These are the maximum charges that we might take out of your money before it is invested. In some cases, the charges may be less and you should speak to your financial advisor about this.

³The Ongoing Charge Figure (OCF), is the overall cost shown as a percentage of the value of the assets of the fund. It is made up of the Annual Management Charge (AMC) of 1.50% and other charges. It does not include any initial charges or the cost of buying and selling stocks for the fund. The Ongoing Charges figure can help you compare the annual operating expenses of different funds.

The fund is a Luxembourg-domiciled UCITS fund, incorporated as a Société Anonyme and organized as a Société d'Investissement á Capital Variable (a "SICAV"). In Spain Aberdeen Standard SICAV I has been registered with the Comisión Nacional del Mercado de Valores under the number 1941.

The fund has been authorised for public sale in certain jurisdictions and private placement exemptions may be available in others. It is not intended for distribution or use by any person or entity that is a citizen or resident of or located in any jurisdiction where such distribution, publication or use would be prohibited.

The information contained in this marketing document is intended to be of general interest only and should not be considered as an offer, investment recommendation or solicitation to deal in the shares of any securities or financial instruments. Subscriptions for shares in the fund may only be made on the basis of the latest prospectus, relevant Key Investor Information Document (KIID) and, in the case of UK investors, the Supplementary Information (SID) for the fund which provides additional information as well as the risks of investing. These may be obtained free of charge from the Fund Management company abrdn Investments Luxembourg S.A. 35a, Avenue J.F. Kennedy, L-1855 Luxembourg or the local paying agents detailed below. All documents are also available on www. abrdn.com. Prospective investors should read the prospectus carefully before investing.

In Switzerland these documents along with the fund's articles of association can be obtained from the fund's Representative and Paying Agent, BNP Paribas Securities Services, Paris, succursale de Zurich, Selnaustrasse 16, CH 8002 Zürich, Switzerland (Tel. 058 212 63 77).

In Italy these documents can be obtained from the Paying Agent, State Street Bank S.p.A, 10 Via Ferrante Aporti, 20125 Milano.

In Germany these documents can be obtained from the Paying Agent Marcard, Stein & Co. AG, Ballindamm 36, D-20095 Hamburg, in Austria from the Fund's Representative and Paying Agent Raiffeisen Zentralbank ÖsterreichAktiengesellschaft, Am Stadtpark 9, A-1030 Wien.

In France, these documents can be obtained from the Centralising Correspondent Agent: BNP Paribas Securities Services, 3, rue d'Antin, 75002 Paris, France. In Belgium, these documents can be obtained from the Fund's Paying Agent, BNP Paribas Securities Services, Succursale de Bruxelles, 489, Avenue Louise, 1050 Privalles

In Spain, Investors can obtain the Prospectus, KIID and other relevant documents for Aberdeen Standard SICAV I, free of charge, by sending an application to Allfunds Bank S.A., c / Estafeta n°6 (La Moraleja), Plaza de la Fuente Complex -Building 3-28109, Alcobendas -Madrid- Spain or from abrdn Investments Luxembourg S.A.35a, avenue John F. Kennedy, L-1855 Luxembourg.

In The United Kingdom, Deemed authorised and regulated by the Financial Conduct Authority. Details of the Temporary Permissions Regime, which allows EEA-based firms to operate in the UK for a limited period while seeking full authorisation, are available on the Financial Conduct Authority's website. Under Luxembourg law, there is no compensation scheme available to UK investors in funds managed by such firms, which includes this fund.

Any data contained herein which is attributed to a third party ("Third Party Data") is the property of (a) third party supplier(s) (the "Owner") and is licensed for use by abrdn*. Third Party Data may not be copied or distributed. Third Party Data is provided "as is" and is not warranted to be accurate, complete or timely. To the extent permitted by applicable law, none of the Owner, abrdn* or any other third party (including any third party involved in providing and/or compiling Third Party Data) shall have any liability for Third Party Data or for any use made of Third Party Data. Neither the Owner nor any other third party sponsors, endorses or promotes the fund or product to which Third Party Data relates.

* abrdn means the relevant member of abrdn group, being abrdn plc together with its subsidiaries, subsidiary undertakings and associated companies (whether direct or indirect) from time to time.

United Kingdom (UK): Issued by abrdn Investments Luxembourg S.A. 35a, Avenue J.F. Kennedy, L-1855 Luxembourg, RCS No.B120637. Authorised in Luxembourg and regulated by CSSF.

Austria, Belgium, Cyprus, Denmark, Finland, France, Germany, Gibraltar, Greece, Iceland, Ireland, Italy, Luxembourg, Malta, Netherlands, Norway, Portugal, Spain, and Sweden: Issued by abrdn Investments Luxembourg S.A. 35a, Avenue J.F. Kennedy, L-1855 Luxembourg, RCS No.B120637. Authorised in Luxembourg and regulated by CSSF.

Switzerland: Issued by abrdn Investments Switzerland AG. Registered in Switzerland (CHE-114.943.983) at Schweizergasse 14, 8001 Zürich.