Allianz Selective Global High Income - IT - USD

Fund for global high-yield bonds aiming at limiting volatility



Investment Objective

The fund concentrates on global bonds with a credit rating of at least BB- (Standard & Poor's classification). The average rating of the portfolio assets shall not be below BB-. The proportion of asset-backed securities/mortgage-backed securities (ABS/MBS) may not exceed 20 %. Non-USD currency exposure exceeding 10 % of fund assets needs to be hedged. The investment objective is to attain long-term capital appreciation and to generate income in combination with an expected volatility between investment grade and high yield.



Fund Manager

David Newman
(since 10/31/2016)

Performance

Over 10 Years 1 175 175 150 150 125 125 100 100 75 02/12 02/14 02/16 02/18 02/20 02/22 Fund (base value = 100) Benchmark (base value = 100)²

Annual Performance (%) 1

	Fund	Benchmark ²
02/29/2012 - 02/28/2013	8.64	7.43
02/28/2013 - 02/28/2014	5.75	2.42
02/28/2014 - 02/28/2015	3.84	6.93
02/28/2015 - 02/29/2016	-1.92	-0.92
02/29/2016 - 02/28/2017	9.83	6.41
02/28/2017 - 02/28/2018	3.47	2.70
02/28/2018 - 02/28/2019	3.28	3.10
02/28/2019 - 02/29/2020	8.59	13.10
02/29/2020 - 02/28/2021	4.62	2.53
02/28/2021 - 02/28/2022	-3.14	2.46

Performance History (%) 1

	YTD	1M	3M	6M	1Y	3Y	3Y p.a.	5Y	5Y p.a.	10Y	10Y p.a.	S. Inc.	S. Inc. p.a.	2017	2018	2019	2020	2021
Fund	-4.46	-2.22	-3.26	-5.28	-3.14	10.05	3.24	17.60	3.29	17.60	3.29	85.15	5.24	6.21	-2.69	14.35	4.21	1.59
Benchmark ²	0.01	0.00	0.01	0.02	2.46	18.82	5.92	25.80	4.70	25.80	4.70	78.28	4.91	5.73	-0.86	12.51	8.15	-0.05

Past performance does not predict future returns.

Key Information

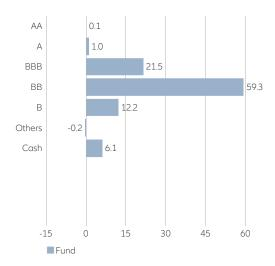
ISIN / German security no.	LU1480274395 / A2A RKJ
Bloomberg Ticker / Reuters Ticker	ALSGHIT LX / ALLIANZGI01
Benchmark ²	SOFR (in USD)
EU SFDR Category ³	Article 6
Management company	Allianz Global Investors GmbH
Investment manager	Allianz Global Investors GmbH, UK branch
Custodian bank	State Street Bank International GmbH - Luxembourg branch
Launch date	10/31/2016
Net assets	113.24 mn. EUR
Share class volume	32.80 mn. USD
Financial year end	9/30/
Accumulation on 12/31/2017	11.495 USD
Min. investment (prospectus)	4,000,000 USD
Registered for sale in	AT, CH, DE, ES, FI, FR, GB, HK, IE, LU, NL, NO, SE, SG

Risk/ Return Ratios 1

	3 Years	5 Years			
Alpha (%)	-2.67	-1.40			
Beta	1.20	1.16			
Coefficient of correlation	0.86	0.83			
Information ratio	-0.60	-0.37			
Sharpe ratio ⁴	0.28	0.29			
Treynor ratio	1.97	1.71			
Tracking error (%)	4.42	3.84			
Volatility (%) ⁵	8.35	6.81			

Portfolio Structure ⁶

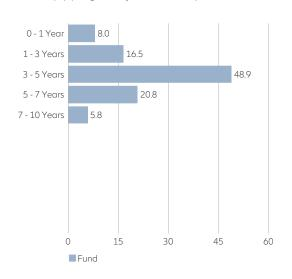
Rating Breakdown (%) (weighted by market value) 7



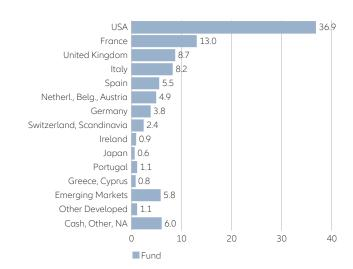
Top 10 Holdings (%)

SWITCH LTD 144A FIX 3.750% 15.09.2028	1.63
ATLANTICA SUSTAIN INFRA REGS FIX 4.125% 15.06.2028	1.61
HCA INC FIX 3.500% 01.09.2030	1.59
GOODYEAR TIRE & RUBBER FIX 4.875% 15.03.2027	1.56
MSCI INC 144A FIX 3.875% 15.02.2031	1.54
BAWAG GROUP AG CONV FIX TO FLOAT 5.000% 14.11.2198	1.41
VIRGIN MEDIA VENDOR FIN REGS FIX 4.875% 15.07.2028	1.39
TK ELEVATOR MIDCO GMBH REGS FIX 4.375% 15.07.2027	1.37
NEXI SPA FIX 1.625% 30.04.2026	1.33
UNITED RENTALS NORTH AM FIX 5.250% 15.01.2030	1.32
Total	14.75

Duration Breakdown (%) (weighted by market value)



Country/Location Breakdown (%) (weighted by market value)



Fee Structure

Front-end load (%) ⁸	currently 0.00 (max. 2.00)
All-in fee in % p.a. ⁸	currently 0.74 (max. 1.10)
TER (%) 9	0.75

Key Figures

Effective Duration (%)	3.81
Average nominal return (%)	4.06
Yield to worst (%) 10	3.78
Average rating	ВВ

Opportunities

- + Particular return potential of high-yielding bonds
- + Capital gains opportunities on declining market yields
- + Prospect for relative stability through focus on the upper noninvestment grade segment
- + Currency gains against investor currency possible
- + Broad diversification across numerous securities
- + Potential additional returns from security analysis and active management

Risks

- High-yielding bonds entail above-average risk of volatility, illiquid markets and capital loss. The fund unit price may be subject to sharply increased volatility.
- Bonds suffer price declines on rising interest rates
- Focus on the upper non-investment grade segment does not rule out price fluctuations
- Currency losses against investor currency possible
- Limited participation in the potential of individual securities
- No guarantee that single security analysis and active management will be successful

FOR FUND DISTRIBUTORS AND PROFESSIONAL INVESTORS ONLY

- Calculated at the net asset value, excl. front-end load, distributions reinvested. Calculation according to method as defined by BVI, the German Fund Companies
 Association. Any front-end loads reduce the capital employed and the performance. All performance data since 12/07/2012 of Allianz Selective Global High Income IT USD prior to the launch date, 31/10/2016 refer to another investment fund. This does not imply that Allianz Selective Global High Income IT USD will experience a similar
 performance in the future. All share classes/investment funds mentioned above are based on the same investment objectives and strategies as well as risk profiles and fee
 structures. Past performance is not a reliable indicator of future results.
- 2) Benchmark history: until 09/08/2021 ICE BOFAML Global Broad Market Corporate (hedged into USD)
- S) SFDR: EU Sustainable Finance Disclosure Regulation. Information accurate at time of publishing
- 4) The Sharpe ratio states the relationship between the return generated by the fund and the investment risk. The fund's excess return versus the risk-free market rate is compared to volatility. Negative values are not meaningful.
- 5) Volatility measures the fluctuation range of the fund's performance over a specified period of time.
- 6) This is for guidance only and not indicative of future allocation
- 7) Breakdown based on best available rating for each security. Data published by index provider are based on average ratings and may be different.
- 8) If the acquisition of Fund units is subject to a sales charge, up to 100% of such sales charge may be collected by the distributor; the exact amount shall be mentioned by the distributor as part of the investment advisory process. This also applies to any payment by the Management Company of an ongoing distribution fee from the all-in fee to the distributor. The all-in fee includes the expenses previously called management, administration and distribution fees.
- 9) TER generally: Total cost (except transaction costs) charged to the fund during the last financial year. TER for funds-of-funds: The costs incurred by the fund itself (except transaction costs). Since the fund held other investment units ("target funds") in the reporting period, further costs, charges and fees may have been incurred at the level of the target fund.
- 10) Represents the lowest potential yield that an investor could theoretically receive on the bond up to maturity if bought at the current price (excluding the default case of the issuer). The yield to worst is determined by making worst-case scenario assumptions, calculating the returns that would be received if worst-case scenario provisions, including prepayment, call or sinking fund, are used by the issuer (excluding the default case). It is assumed that the bonds are held until maturity and interest income is reinvested on the same conditions. Calculation is before currency hedging. The yield to worst is a portfolio characteristic; in particular, it does not reflect the actual fund income. The expenses charged to the fund are not taken into account. As a result, the yield to worst is not suitable as an indicator of the future performance of a bond fund. Forecasts are not a reliable indicator of future results.

Disclaime

Investing involves risk. The value of an investment and the income from it may fall as well as rise and investors might not get back the full amount invested. Investing in fixed income instruments may expose investors to various risks, including but not limited to creditworthiness, interest rate, liquidity and restricted flexibility risks. Changes to the economic environment and market conditions may affect these risks, resulting in an adverse effect to the value of the investment. During periods of rising nominal interest rates, the values of fixed income instruments (including positions with respect to short-term fixed income instruments) are generally expected to decline. Conversely, during periods of declining interest rates, the values of these instruments are generally expected to rise. Liquidity risk may possibly delay or prevent accoun withdrawals or redemptions. Allianz Selective Global High Income is a sub-fund of Allianz Global Investors Fund SICAV, an open-ended investment company with variable share capital organised under the laws of Luxembourg. The value of the units/shares which belong to the Unit/Share Classes of the Sub-Fund that are denominated in the base currency may be subject to an increased volatility. The volatility of other Unit/Share Classes may be different and possibly higher. Past performance does not predict future returns. If the currency in which the past performance is displayed differs from the currency of the country in which the investor resides, then the investor should be aware that due to the exchange rate fluctuations the performance shown may be higher or lower if converted into the investor's local currency. This is for information only and not to be construed as a solicitation or an invitation to make an offer, to conclude a contract, or to buy or sell any securities. The products or securities described herein may not be available for sale in all jurisdictions or to certain categories of investors. This is for distribution only as permitted by applicable law and in particular not available to residents and/or nationals of the USA. The investment opportunities described herein do not take into account the

specific investment objectives, financial situation, knowledge, experience or specific needs of any particular person and are not guaranteed. The Management Company may decide to terminate the arrangements made for the marketing of its collective investment undertakings in accordance with applicable de-notification regulation. The views and opinions expressed herein, which are subject to change without notice, are those of the issuer companies at the time of publication. The data used is derived from various sources, and assumed to be correct and reliable at the time of publication. The conditions of any underlying offer or contract that may have been, or will be, made or concluded, shall prevail. For a free copy of the sales prospectus, incorporation documents, daily fund prices, key investor information, latest annual and semi-annual financial reports, contact the management company Allianz Global Investors GmbH in the fund's country of domicile, Luxembourg, or the issuer at the address indicated below or regulatory, allianz places, and sustrian investors may also contact the Austrian information agent Allianz Investmentbank AG, Hietzinger Kai 101-105, A-1130 Vienna. Please read these documents, which are solely binding, carefully before investing. This is a marketing communication issued by Allianz Global Investors GmbH, www.allianzgi.com, an investment company with limited liability, incorporated in Germany, with its registered office at Bockenheimer Landstrasse 42-44, 60323 Frankfurt/M, registered with the local court Frankfurt/M under HRB 9340, authorised by Bundesanstalt für Finanzdienstleistungsaufsicht (www.bafin.de). Allianz Global Investors GmbH has established branches in the United Kingdom, France, Italy, Spain, Luxembourg, Sweden, Belgium and the Netherlands. Contact details and information on the local regulation are available here (www.allianzgi.com/Info). The Summary of Investor Rights is available in English, French, German, Italian and Spanish at https://regulatory.allianzgi.com/en/investors-