This is a marketing communication. Please refer to the prospectus of the Fund and to the KIID before making any final investment decisions.

Monthly Report 02/28/2022

Allianz Multi Asset Long / Short -AT (H2-EUR) - EUR

Multi-asset fund following a long/short strategy

Allianz (1) Global Investors

Investment Objective

The fund aims at generating capital growth over the long term and superior risk-adjusted returns throughout the market cycle. To this end it follows a long/short strategy in a variety of asset classes including, equities, bonds, commodities and currencies. Exposure to asset classes may be gained through derivatives as well as direct investments and other instruments.



Fund Manager

Claudio Marsala (since 01/30/2021)

Fund 3.50

2.59

-8.82

5.26

3.61

1.52

Benchmark²

-033

-0.88

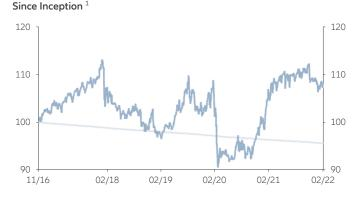
-0.88

-0.81

-0.87

-0.76

Performance



Fund (base value = 100) Benchmark (base value = 100)²

Performance History (%)¹

	YTD	1M	3M	6M	1Y	3Y	3Y p.a.	5Y	5Y p.a.	S. Inc.	S. Inc. p.a.	2017	2018	2019	2020	2021
Fund	-1.54	-0.43	-1.78	-2.61	1.52	10.71	3.45	3.57	0.70	7.19	1.32	6.99	-6.68	0.76	-3.95	10.17
Benchmark ²	-0.11	-0.05	-0.25	-0.41	-0.76	-2.42	-0.81	-4.13	-0.84	-4.45	-0.86	-0.91	-0.90	-0.80	-0.87	-0.77

Annual Performance (%)¹

11/15/2016 - 02/28/2017 02/28/2017 - 02/28/2018

02/28/2018 - 02/28/2019

02/28/2019 - 02/29/2020

02/29/2020 - 02/28/2021

02/28/2021 - 02/28/2022

Past performance does not predict future returns

Key Information

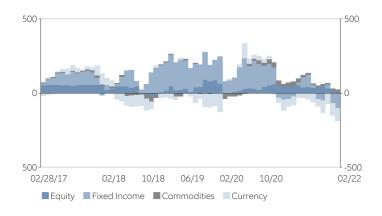
LU1481687926 / A2A RL7
ALMLSAT LX / ALLIANZGI01
SOFR (hedged into EUR)
Article 6
Allianz Global Investors GmbH
Allianz Global Investors GmbH & Allianz Global Investors U.S. LLC
State Street Bank International GmbH - Luxembourg branch
11/15/2016
128.26 mn. EUR
3.67 mn. EUR
9/30/
0.00 EUR
AT, BE, CH, DE, ES, FR, GB, IE, IT, LU, NL

Risk/ Return Ratios

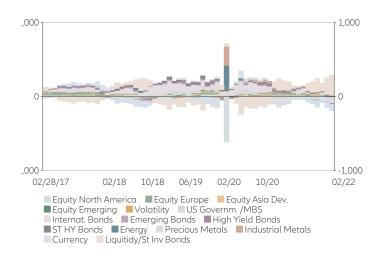
	3 Years	5 Years
Alpha (%)	4.26	1.54
Beta	26.40	8.09
Coefficient of correlation	0.25	0.08
Information ratio	0.49	0.19
Sharpe ratio ⁴	0.45	0.14
Treynor ratio	0.15	0.14
Tracking error (%)	8.72	7.97
Volatility (%) ⁵	8.74	7.97

Portfolio Structure ⁶

Allocation over time (%)



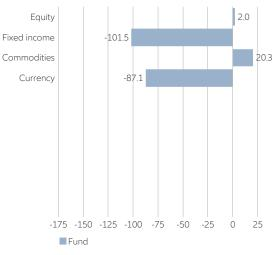
Exposure to return-generating asset classes over time (%)



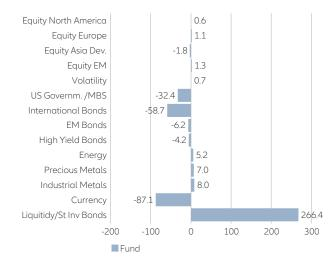
Fee Structure

Front-end load (%) ⁷	5.00
All-in fee in % p.a. ⁷	1.75
TER (%) ⁸	1.79

Allocation (%)



Exposure to return-generating asset classes (%)



Key Figures

Effective Duration (%)	-5.84
Average nominal return (%)	1.33
Yield to worst (%) ⁹	-0.49
Average rating	AA+

Opportunities

- + Prospect for attractive risk-adjusted return throughout the market cycle
- + Flexible use of different high-opportunity asset classes
- + Potential exploitation of rising and falling asset prices through combination of long and short positions

Risks

- Positive return or capital preservation not guaranteed. The fund unit price may be subject to strongly increased volatility.
- Above-average fluctuations and risk of loss particularly in highopportunity asset-classes
- Above-average risk of loss in alternative investment strategies employing derivatives and long/short strategies

FOR FUND DISTRIBUTORS AND PROFESSIONAL INVESTORS ONLY

- 1) Calculated at the net asset value, excl. front-end load, distributions reinvested. Calculation according to method as defined by BVI, the German Fund Companies Association. Any front-end loads reduce the capital employed and the performance.
- 2) Benchmark history: until 30/09/2021 LIBOR USD Overnight (hedged into EUR)
- 3) SFDR: EU Sustainable Finance Disclosure Regulation. Information accurate at time of publishing.
- 4) The Sharpe ratio states the relationship between the return generated by the fund and the investment risk. The fund's excess return versus the risk-free market rate is
- compared to volatility. Negative values are not meaningful.
- 5) Volatility measures the fluctuation range of the fund's performance over a specified period of time.
- 6) This is for guidance only and not indicative of future allocation.
- 7) If the acquisition of Fund units is subject to a sales charge, up to 100% of such sales charge may be collected by the distributor; the exact amount shall be mentioned by the distributor as part of the investment advisory process. This also applies to any payment by the Management Company of an ongoing distribution fee from the all-in fee to the distributor. The all-in fee includes the expenses previously called management, administration and distribution fees.
- 8) TER generally: Total cost (except transaction costs) charged to the fund during the last financial year. TER for funds-of-funds: The costs incurred by the fund itself (except transaction costs). Since the fund held other investment units ("target funds") in the reporting period, further costs, charges and fees may have been incurred at the level of the target fund.
- 9) Represents the lowest potential yield that an investor could theoretically receive on the bond up to maturity if bought at the current price (excluding the default case of the issuer). The yield to worst is determined by making worst-case scenario assumptions, calculating the returns that would be received if worst-case scenario provisions, including prepayment, call or sinking fund, are used by the issuer (excluding the default case). It is assumed that the bonds are held until maturity and interest income is reinvested on the same conditions. Calculation is before currency hedging. The yield to worst is a portfolio characteristic; in particular, it does not reflect the actual fund income. The expenses charged to the fund are not taken into account. As a result, the yield to worst is not suitable as an indicator of the future performance of a bond fund. Forecasts are not a reliable indicator of future results.

Disclaimer

Investing involves risk. The value of an investment and the income from it may fall as well as rise and investors might not get back the full amount invested. Investing in fixed income instruments may expose investors to various risks, including but not limited to creditworthiness, interest rate, liquidity and restricted flexibility risks. Changes to the economic environment and market conditions may affect these risks, resulting in an adverse effect to the value of the investment. During periods of rising nominal interest rates, the values of fixed income instruments (including positions with respect to short-term fixed income instruments) are generally expected to decline. Conversely, during periods of declining interest rates, the values of these instruments are generally expected to rise. Liquidity risk may possibly delay or prevent account Global Investors Fund SICAV, an open-ended investment company with variable share capital organised under the laws of Luxembourg. The value of the units/shares which belong to the Unit/Share Classes of the Sub-Fund that are not denominated in the base currency may be subject to an increased volatility. The volatility of other Unit/Share Classes may be different and possibly higher. Past performance does not predict future returns. If the currency in which the past performance is displayed differs from the currency of the country in which the investor resides, then the investor should be aware that due to the exchange rate fluctuations the performance shown may be higher or lower if converted into the investor's local currency. This is for information only and not to be construed as a solicitation or an invitation to make an offer, to conclude a contract, or to buy or sell any securities. The products or securities described herein may not be available for sale in all jurisdictions or to certain categories of investors. This is for distribution only as permitted by applicable law and in particular not available to residents and/or nationals of the USA. The investment opportunities described herein do not take into account the specific investment

objectives, financial situation, knowledge, experience or specific needs of any particular person and are not guaranteed. The Management Company may decide to terminate the arrangements made for the marketing of its collective investment undertakings in accordance with applicable de-notification regulation. The views and opinions expressed herein, which are subject to change without notice, are those of the issuer companies at the time of publication. The data used is derived from various sources, and assumed to be correct and reliable at the time of publication. The conditions of any underlying offer or contract that may have been, or will be, made or concluded, shall prevail. For a free copy of the sales prospectus, incorporation documents, daily fund prices, key investor information, latest annual and semi-annual financial reports, contact the management company Allianz Global Investors GmbH in the fund's country of domicile, Luxembourg, or the issuer at the address indicated below or regulatory.allianz global Investors may also contact the Austrian information agent Allianz Investmentbank AG, Hietzinger Kai 101-105, A-1130 Vienna. Please read these documents, which are solely binding, carefully before investing. This is a marketing communication issued by Allianz Global Investors GmbH, www.allianzgi.com, an investment company with limited liability, incorporated in Germany, with its registered office at Bockenheimer Landstrasse 42-44, 60323 Frankfurt/M, registered with the local court Frankfurt/M under HRB 9340, authorised by Bundesanstalt für Finanzdienstleistungsaufsicht (www.bafin.de). Allianz Global Investors GmbH has established branches in the United Kingdom, France, Italy, Spain, Luxembourg, Sweden, Belgium and the Netherlands. Contact details and information on the local regulation are available here (www.allianzgi.com/Info). The Summary of Investor Rights is available in English, French, German, Italian and Spanish at https://regulatory.allianzgi.com/en/investors-rights. The duplication, publicatio